

# The multi-feature powerhouse



# new reasons why you should choose a REFCO pump



#### **Ouiet mode:**

Installer configurable pump performance using dip-switches to optimize each individual installation for the best performance and sound parameters.



#### **Diagnostic LED:**

Patented two color long-life LED to ensure correct initial installationn and to assist in diagnostics on future service calls.



#### **USB** connection:

Patented access for wholesalers or installing contractors to review pump history.



#### Digital sensor:

Unique digital water level sensor with no moving parts to get stuck or cloqued.



#### **Universal application:**

Widest application range for interior/exterior mount pumps in the market from 6.000 Btu/H to 120.000 Btu/H (1.75kW to 35kW).



#### Integrated replaceable 10 A fuse:

Factory installed replaceable 5 × 20mm 10A glass fuse.

### 9 more reasons to choose REFCO



# Optional Wireless

Wireless connection with a smartphone to check and diagnose hard to access pumps.



#### (A) 10 AMP alarm:

Patented integrated 10A replaceable fuse for NO or NC alarm circuit protection.



#### Universal voltage:

Power input from 100 to 240 VAC 50/60 Hz for single part number world wide applications.



#### Soft start:

This pump has over 40 speeds and will always begin softly to improve electrical efficiency and to minimize customer noise complaints.



#### Wet start:

Patented dual slope condensate tray to prevent noisy dry pump operation and to trap damaging foreign debris away from pump filter.



#### Silent run:

Quietest condensate pumps on the market with less than 20dBA at 1m. Swiss National Laboratory EMPA sound certified. (19dBA at 1m according to EN ISO3744)



#### Star tube:

Patented pulsation isolating discharge tube to prevent contact vibration noise.



#### Stop siphon:

Integrated connection device to assist with challenging condensate drain line installations.

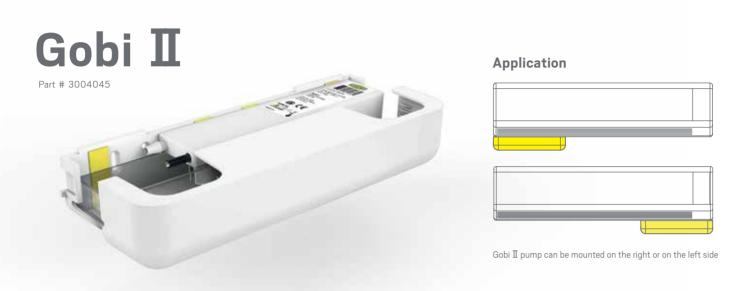


#### Check valve:

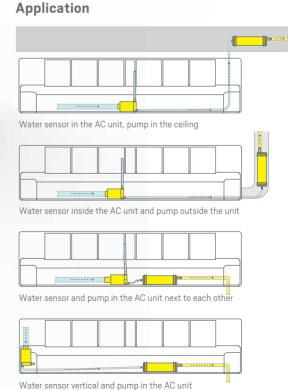
Built-in one way non-return valve to prevent water backflow through

The all new Gobi II condensate pump has been completely redesigned retaining all the good features you like and upgrading everything else. The Gobi II has a massive flow range allowing its use from 6,000 Btu/H (1.75kW) up to 120,000 Btu/H (35 kW). Its digital water sensor, universal voltage and user configurable flow ensure it is the strongest, quietest under A/C mounted condensate pump on the market today.

The Combi condensate pump is an entirely new design specifically manufactured for use in duct-free air conditioning split systems. The Combi is full of custom features that are unique to the world market. The flow range, optional configuration and universal voltage allow both installing contractors and wholesalers to stock and use a single product that fulfills all your requirements.





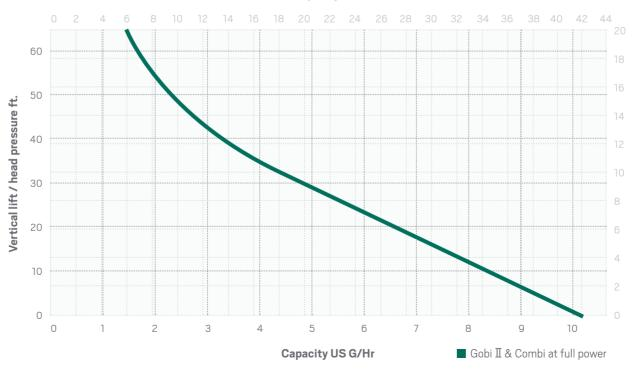


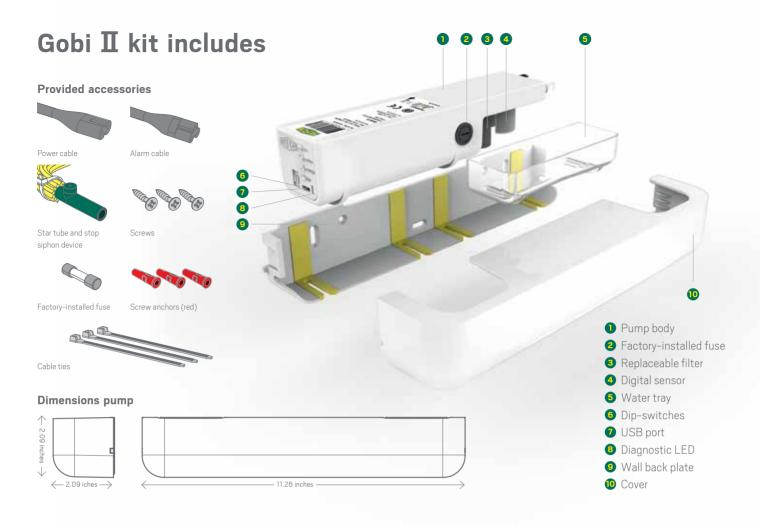
# Technical information Gobi II and Combi

Maximum flow rate:	11 GPH (42 l/Hr.)
Maximum suction:	9.80 ft. (3 m) self priming
Maximum head:	65.60 ft. (20 m)
Sound:	EMPA certified less than 20dBA at 1 m running (19dBA at 1m EN ISO 3744:2010)
Wireless access:	Remote wireless access with smartphone (optional feature)
Voltage:	100 ~ 240 VAC 50/60 Hz auto sensing universal power input
Power:	8 watts during maximum operation at 110v
Alarm relay:	10 Amps NO/NC contacts with integratedd replaceable 10A glass fuse $5 \times 20  \text{mm}$
Weight:	Gobi II: 2.2 Lbs. (1.0 kg), Combi: 2.0 Lbs. (0.9 kg)
Discharge star tube:	1/4" I.D. (6.0 mm) × 3.3 ft. (1 m)
Packaging:	9.9 x 13.4 x 2.1 inches (250 x 340 x 54 mm)
Bulk pack:	10 Pcs dimensions are 23.2 x 10.4 x 14.4 inches (590 x 265 x 365 mm)
Color:	Gobi ${ m II}$ : RAL #9003 white, Combi: RAL #7040 Grey and RAL #1023 Yellow
Protection:	Class II double insulation, Fully potted, IP-44
Operation temp:	Ambient 37.5°F to 122°F (3°C to 50°C) / Water 41°F to 122°F (5°C to 50°C)
Compliance:	UL94-V0 material ISO-14001 and 9001 CE TO THE ROLL OF THE REPORT OF THE

# **Capacity**

#### Capacity I/Hr





## Combi kit includes





North America Headquarters:

#### **REFCO Manufacturing (US) Inc.**

66 B Industry Avenue Springfield MA 01104

Phone: 413 739 4761 Fax: 413 733 9267 sales@refcoswiss.com www.refcoswiss.com

24/7 customer service: 1 800 848 4232

REFCO®

REFCO is a registered trademark in various countries. Patent Pending.

© Copyright 2016 by REFCO Manufacturing Ltd. Switzerland – all rights reserved.

More information: visit www.refco.ch

www.condensate-pumps.com