## For Commercial and Industrial Applications

Job Name	Contractor
Job Location	Approval
Engineer	Contractor's P.O. No.
Approval	Representative
	Tioprocontail =

Series FBV-3C, FBVS-3C

# 2-Piece, Full Port, Brass Ball Valves

Sizes: 1/4" - 4" (8 - 100mm)

Series FBV-3C 2-piece, full port, brass ball valves are used in commercial and industrial applications for a full range of liquids and gases. They feature a bottom-loaded blowout proof stem, virgin PTFE seats, thrust washer, and adjustable stem packing gland, stem packing nut, chrome plated brass ball, brass adapter, and steel handle.

#### **Features**

- CSA approved threaded valves only 1/4" 3" (15 80mm)
- UL/FM approved threaded valves 1/4" 2" (8 50mm)
- UL Listed solder valves ½" 2" (15 50mm)
- Fluorocarbon elastomer stem O-ring prevents stem leaks
- Adjustable stem packing gland
- PTFE stem packing seal, thrust washer, and seats
- Bottom loaded blowout proof stem
- Machined chrome plated brass ball
- Valves comply to MSS-SP-110 standard
- Recommended for open/close applications

#### Models

**FBV-3C:**  $\frac{1}{4}$ " - 4" (8 – 100mm) with threaded connections **FBVS-3C:**  $\frac{1}{2}$ " - 3" (15 – 80mm) with solder connections

## Pressure – Temperature

Water Temperature Range: -40°F to 400°F (-40°C to 204°C)

### **Pressure Ratings**

FBV-3C: 1/4" – 2" (8 – 50mm) 600psi (41 bar) WOG, non-shock 150psi (10.3 bar) WSP 21/2" – 4" (65 – 100mm) 400psi (27.5 bar) WOG, non-shock 125psi (8.6 bar) WSP

FBVS-3C: ½" - 2" (15 - 50mm) 600psi (41 bar) WOG, non-shock 150psi (10.3 bar) WSP 2½" - 3" (65 - 80mm)

400psi (27.5 bar) WOG, non-shock 125psi (8.6 bar) WSP

\*This valve is designed to be soft soldered into lines without disassembly, using a low temperature solder to 420°F (216°C). Higher temperature solders may damage the seat material.

#### NOTICE

Apply heat with the flame directed **AWAY** from the center of the valve body. Excessive heat can harm the seats. After soldering, the packing nut may have to be tightened.





FBVS-3C\*

## **Approvals**

1/4" - 2" (8 – 50mm) FBV-3C UL/FM approved 1/2" - 2" (15 – 50mm) FBVS-3C UL Listed



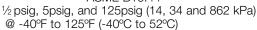
## Gas Approvals (Threaded Valves Only)

1/4" - 3%" (8 - 10mm)

ASME B16.33, CSA ASME B16.44

½ psig, 5psig, (14, 34 kPa) @ -40°F to 125°F (-40°C to 52°C)  $\_$ 

1/2" **- 2" (15 - 50mm)** ASME B16.33, CSA ASME B16.44



2½" - 3" (65 - 80mm)

ASME B16.38, CSA ASME B16.44



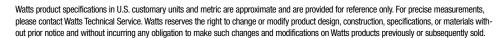
½ psig, 5psig, and 125psig (14, 34 and 862 kPa) @ -40°F to 125°F (-40°C to 52°C)

## **Specifications**

Approved valves shall be 2-piece full port design constructed of a forged brass body and end adapter. Seats and stem packing shall be virgin PTFE. Stem shall be bottom loaded, blowout proof design with fluorocarbon elastomer O-ring to prevent stem leaks. Valve shall have chrome plated brass ball and adjustable packing gland. Threaded valves  $\frac{1}{4}$ " – 3" (shall be CSA approved to  $\frac{1}{2}$ , 5, and 125psig (14, 34 and 862 kPa),  $\frac{1}{4}$ " – 2" UL/FM approved. Solder valves to be UL listed. Valve sizes  $\frac{1}{4}$ " – 2" (8 – 80mm) shall be rated to 600psi (41 bar) WOG non-shock and 150psi (10.3 bar) WSP. Valve sizes  $\frac{2}{2}$ " – 4" (65 – 100mm) threaded, shall be rated to 400psi (27.5 bar) WOG non-shock and 125psi (8.6 bar) WSP. Valve sizes  $\frac{2}{2}$ " – 3" (65 – 88mm) solder shall be rated to 400psi (27.5 bar) WOG non-shock and 125psi (8.6 bar) WSP. Valve shall be a Watts Series FBV-3C (threaded) or FBVS-3C (solder).

### NOTICE

The information contained herein is not intended to replace the full product installation and safety information available or the experience of a trained product installer. You are required to thoroughly read all installation instructions and product safety information before beginning the installation of this product.





# Materials 💨 FBV-3C FBV-3C-TH

A. Handle Nut

Zinc plated carbon steel

B. Handle Assembly

Zinc plated carbon steel with vinyl insulator

C. Packing Nut

Brass Virgin PTFE

D. Stem Packing E. O-ring

Fluorocarbon elastomer (FKM)

F. Thrust Washer

Virgin PTFE Machined Brass

G. Stem

Cardboard, Mylar coated both sides

H. Tag I. Body

Forged Brass Virgin PTFE

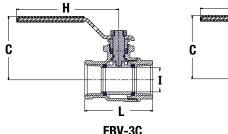
J. Seats K. Ball

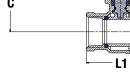
Chrome plated brass

L. Adapter

Forged Brass

## **Dimensions - Weights**



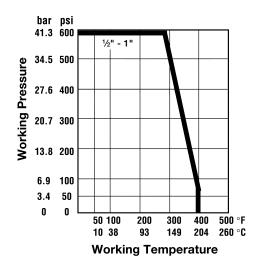


Ηı

FBV-3C

FBVS-3C

## Temperature – Pressure



\*See applicable note on reverse side for solder end valves with regards to pressure/ temperature rating.

SIZE (DN)				DIMENSIONS								WEIGHT			
		C	;	Н		H <sub>1</sub>		I		L		L1			
in.	mm	in.	mm	in.	mm	in.	mm	in.	mm	in.	mm	in.	mm	lbs.	kg.
1/4	8	1 <sup>13</sup> ⁄ <sub>16</sub>	46	3 <sup>7</sup> /16	87	-	-	1/2	12.9	13/4	45	-	-	0.4	0.2
3/8	10	1 <sup>13</sup> ⁄ <sub>16</sub>	46	3 <sup>7</sup> /16	87	-	-	1/2	12.9	13/4	45	-	-	0.4	0.2
1/2	15	1 <sup>13</sup> ⁄ <sub>16</sub>	46	3 <sup>7</sup> /16	87	3 <sup>7</sup> /16	87	1/2	12.9	1 <sup>15</sup> ⁄ <sub>16</sub>	50	2 <sup>1</sup> / <sub>16</sub>	52	0.4	0.2
3/4	20	21/4	57	4	101	4	101	3/4	19.2	25/16	59	2 <sup>11</sup> / <sub>16</sub>	68	0.8	0.3
1	25	25/8	67	41/4	108	41/4	108	1	25.5	2 <sup>13</sup> / <sub>16</sub>	72	31/4	83	1.2	0.5
11/4	32	2 <sup>13</sup> / <sub>16</sub>	71	41/4	108	41/4	108	11/4	31.9	33/16	81	311/16	94	1.8	0.8
11/2	40	33/16	80	51/4	134	55/16	135	11/4	38.0	31/2	88	41/4	108	2.6	1.2
2	50	31/2	89	6	153	6	153	2	50.9	41/8	105	5 <sup>5</sup> /16	135	3.7	1.7
21/2	65	41/16	104	73/8	187	73/8	188	21/2	63.6	55/16	134	61/4	158	7.1	3.2
3	80	41/2	114	73/4	197	73/4	197	3	76.3	61/16	154	73//8	185	11.3	4.7
4	100	53/8	136	95/8	245	-	-	4	101.6	77/16	189	-	-	17.7	8.0



**USA:** T: (978) 689-6066 • F: (978) 975-8350 • Watts.com Canada: T: (905) 332-4090 • F: (905) 332-7068 • Watts.ca Latin America: T: (52) 81-1001-8600 • F: (52) 81-8000-7091 • Watts.com

ES-FBV-3C 1707 © 2017 Watts