

# VELLOWJACKET.COM EDITION 66 EST. 1949 HVAC/R SERVICE TOOLS



# THEY DON'T MAKE THEM LIKE THEY USED TO. BUT WE STILL DO.

It all started with the need for a charging hose that you could count on. Every time. That was nearly 70 years ago. Today, YELLOW JACKET<sup>®</sup> is stronger than ever, manufacturing a complete range of HVAC tools right here in the good old U.S.A. that are as rugged, accurate, and reliable as the hard-working service techs who use them. Our comprehensive line-up of products has grown and evolved with the HVAC business over the years, and the 66th Edition of the YELLOW JACKET<sup>®</sup> full-line catalog is your one stop shop for anything and everything you could ever need. No matter what HVAC tools you're looking for, all of our tools have one thing in common: they won't let you down. That's why the very best techs ask for YELLOW JACKET<sup>®</sup> by name.

# EDITION 66







Refrigerant Recovery Systems	Page 3
Refrigerant recovery machines	
Recovery machine comparison chart	
Refrigerant recovery machine accessories and parts	8
Wrap around heater for refrigerant cylinder and The Trap separator	8



Vacuum Pump Systems	Page 9
BULLET™ vacuum pump	
BULLET™ replacement parts	
SuperEvac™ vacuum pumps	13
SuperEvac™ vacuum replacement parts	14
Ammonia and belt drive pumps	15
Vacuum pump oil and exhaust filter	15
SuperEvac™ evacuation manifolds and systems	16
Vacuum gauges	
Vacuum pump adapters and heat gun	18



Vacuum and Charging Hoses	Page 19
1/4" PLUS II <sup>m</sup> charging hoses	
9" FlexFlow Adapter hoses	
3/8" PLUS Iſ™ "B" charging hose	24
PLUS Iſ <sup>™</sup> heavy duty charging hoses	
Automotive and special 1/4" charging hoses	
Hose comparison chart	
Ammonia, fuel oil, oil pump and cylinder valve hoses	
High pressure control hoses	
Metal hoses	



Hose Adapters, Valves and Parts	Page 31
Ball valves and valve tool	
Valves, filters, adapters and couplers	
Quick couplers	
Single valves, hose replacement parts and gasket remover pick	
Automotive fittings and adapters	



Charging Systems	Page 37
ManTooth wireless digital pressure/temperature/vacuuum gauge	
ManTooth wireless digital pressure/temperature gauge	40
Refrigeration system alalyzer	41
TITAN™ manifolds °F and °C	42, 43
Protective gauge boots	
TITAN™ manifold replacement parts	
BRUTE I <sup>™</sup> manifolds °F and °C	45
BRUTE Iſ™ manifold replacement parts	
Series 41 manifold replacement parts	
Series 41 manifolds °F and °C	
Ammonia manifold	
Heat pump manifold	
Manifold parts kit	
Single gauge manifolds and test gauges	50

Continued

**RECOVERY** MACHINES

CHARGING SYSTEMS

LEAK MONITORS AND DETECTORS











Specialized and General Use Gauges	Page 51
3-1/8" Manifold gauges °F and °C	
3-1/2" Liquid-filled manifold gauges °F and °C	
2-1/2" Manifold gauges °F and °C	
Brass manifold gauges	55
Protective gauge boots	
Aammonia, mechanical and diaphragm gauges	56

Electronic Instruments	Page 57
Electronic charing scale	•
ManTooth wireless digital pressure/temperature/vacuuum gauge	60
ManTooth wireless digital pressure/temperature gauge	
Digital vacuum gauges	
Refrigerant analyzer	64
Thermometers	
Anemometers	

Heating Instruments	Page 66
Superheat calculation kit, psychrometers and manometers	
Psychrometer and fuel oil test kit	
Test lead sets and adapter cords	
Oil pump vibration eliminator	
Gas pressure test kit	
Test gauges	

Leak Monitors and Leak Detectors	Page 69
AccuProbe <sup>™</sup> leak detectors	
H, Detector and micro UV leak detector kits	
System injectors	
Fluorescent leak detection kits	
Scanner and dye solutions	
Cleaners	
Combustible gas detector	
Refrigerant and ammonia leak monitoring systems	
Integrated area monitor	

System Tools	Page 77
Flaring tools	
Swaging and expanding tools	
Benders	
Mini-split toolkit and torque wrenches	
Service wrenches	
Reaming and deburring tools	
Cutters	
Cutter parts and kits	
Hex keys and hex key wrenches	
Retaining ring pliers	
Refrigerant recovery pliers	
Fan blade puller	
Refractometer	
Pinch-off tools	
Oil pumps and injectors	
Fin combs and straighteners	
Inspection mirrors	
Safety goggles	
Work gloves	

Product Index	Page 93, 94
Manufacturers Representatives Map	Page 95



**RECOVERY** MACHINES

# **REFRIGERANT RECOVERY SYSTEMS**





**YELLOW JACKET®** 

# YJ-LTE<sup>™</sup> Refrigerant Recovery Machine

The smallest, lightest, most powerful unit in its class

Built in purge circuit eliminates the need for external equipment and makes for easy clearing at the end of the job

Superior condenser performance means the recovery tank stays cooler for a longer period of time, allowing you to recover more refrigerant without high-pressure cut-out



Don't let the small size fool you. The YJ-LTE™ Refrigerant Recovery System is packed with the features you need at a price your budget can handle. Like a built in purge circuit which eliminates the need for external equipment and makes for easy clearing at the end of the job. And superior condenser performance which means the recovery tank stays cooler for a longer period of time, allowing you to recover more refrigerant without high-pressure cut-out. And it's simple to operate, too, with a single valve, single gauge control panel.

Additional Features:

- ½ hp, twin cylinder, oil-less compressor for fast recovery of Class III, IV and V refrigerants including R-410A
- Superior condenser design and performance:
  - System designed for high load conditions
  - Keeps tank up to 10° cooler
  - Allows gravity flow of recovered liquid to recovery tank
- Easy-to-read and extremely durable 2-1/2" liquid-filled condenser pressure gauge
  - Virtually no flutter under any condition
  - Protects against damage from pressure pulses
- Single valve control panel
  - Simple operation
  - Position for either recovery or purge
- Single gauge shows tank pressure during recovery and recovery unit internal pressure during purge
- · Sealed compressor crankcase to minimize refrigerant loss over the life of the compressor
- Built-in purge circuit for easy clearing at the end of each job; no extra tanks or vacuum pumps required
- · Cup-style piston seals for better performance under high pressure differentials
- Quiet running compressor performance
- Lightweight at 24 pounds
- One-year warranty

#### **Specifications:**

Capabilities: Refrigerants:	Vapor, liquid, push/pull 12, 22, 134a, 407C, 410A, 500, 502, and other Class III, IV and V refrigerants
Compressor:	½ hp, twin cylinder, reciprocating, oil-less
Power Source:	115V/60 Hz (95730 and 95732) 230V/50 Hz (95733 and 95738)
Amps:	8.0 (95730 and 95732) 4.0 (95733 and 95738)
High Pressure Shut-Off:	517 psi – auto reset
Operating Temperature:	40° to 122° F (4° to 50° C)
Approvals:	Performance tested by UL to ARI 740-98
	(95732 - CSA C22.2 No. 120)
Weight:	24 Lbs.
Dimensions:	9.0 (w) x 11.5 (h) x 13.5 (d) in. 22.86 (w) x 29.21 (h) x 34.29 (d) cm


#### **Built-In High Side Pressure Gauge**

- 2-1/2" Liquid-filled pressure gauge shows discharge pressure during recovery and internal pressure during purge.
- 0 40 bar; 0 600 psi helps you monitor recovery.
- · Durable and easy to read under any conditions.

#### **Direct Drive Fan**

- · No gears, fewer parts, more reliable air flow
- · No overheating and melting parts
- · Cools the condenser first to help keep the recovery tank pressure lower

#### Built-In PurgeCircuit





- Changeover from liquid to vapor to purge
- · Simple to use move the hose and turn the

#### Built-In Condenser

- 24 in<sup>2</sup> (5/16" tubes) with gravity drain
- · Reliable operation in high ambient conditions

#### **Built-In Circuit Breaker**

· Prevents tripping of building circuit breakers

#### Displacement

· Largest displacement among lightweight recovery machines -11.5 cc (.7 C.I.)

#### Motor Speed

UPC#

95730

95733

 Powerful 4 pole 1725 RPM CSIR motor

Description

95560 1/4" M x F Filter Fitting

YJ-LTE Refrigerant Recovery System

YJ-LTE 230V/50-60 Hz (Euro and UK plug)

Designed and assembled in the U.S.A

95732 YJ-LTE CSA Refrigerant Recovery System

95738 YJ-LTE<sup>™</sup> 230V/50-60 Hz (AU/NZ plug)



WIRELESS AND INSTRUMENTS ELECTRONIC

SYSTEMS CHARGING

GAUGES

**YJ-LTE RECOVERY RATINGS** 

			· · · · · · · · · · · · · · · · · · ·	UL* ARI - 74 cuum Level:					
	Lbs./min.				Kg./min.				
	Vapor	Push/Pull	Liquid	High Temp Vapor	Vapor	Push/Pull	Liquid	High Temp Vapor	
R-22	0.37	9.17	6.83	0.28	0.17	4.16	3.10	0.13	
R-407C	0.30	10.05	7.53	N/A	0.14	4.56	3.42	N/A	
R-410A	0.35	10.91	9.27	N/A	0.16	4.95	4.20	N/A	

\* UL and ARI tests are only one way to evaluate recovery speed, and rates are a "level field" comparison method. In other testing conditions, units can exhibit much higher rates.





No external equipment required

selector button

# **RecoverXLT® REFRIGERANT RECOVERY MACHINE**



- Single valve control for easy changeover from liquid to vapor to purge
- Constant Pressure Regulator (CPR) valve regulates refrigerant to the compressor. Eliminates the need for technician to throttle the suction valve
- Advanced 1/2 hp, 3425 rpm oil-less compressor with precision valves manufactured in an ISO-9001 facility
- Recovers refrigerant and shuts off when unit reaches 13" of vacuum. Unit will automatically restart if system pressure rises
- Indicator signals "recovery complete"
- Quiet running with components nested to reduce vibration and noise. Oil-less compressor is inherently quiet
- Controls and gauges inset for protection and angled for easy access and viewing
- Senses back pressure from tank and shuts off automatically at 517 psi for safety

# RecoverXLT2-AP<sup>™</sup> REFRIGERANT RECOVERY MACHINE

The drive to lower global warming potential refrigerants with increased flammability has necessitated the evolution of the market leading YELLOW JACKET® RecoverXLT™ recovery machine: The new RecoverXLT2-AP™ Refrigerant Recovery Machine with twin cylinder 1/2 hp oil less compressor and gravity drain condenser. The unique "ambient pressure switch" and three meter power cord comply with the current safety requirements. The RecoverXLT2-AP is specifically designed for the new lower GWP refrigerants including R-32, R-1234yf and R1234ze as well as the most common CFC, HFC and HFO refrigerants, including R-22, R-404A, R-407, R-410A, R-448A and R-449A.

Fully automatic operation for fast recovery of Class III, IV and V refrigerants including R-410A, backed by the best warranty in the industry.

The CPR (Constant Pressure Regulator) valve automatically reduces the pressure of the refrigerant being recovered – regardless of which refrigerant – without slugging the compressor.



Turn the single control valve to "liquid" or "vapor" settings, and the machine will complete recovery while you work on other aspects of the job.

Convenient cord storage

- Reusable mesh particulate filter inserts into suction port for protection. Simple cleaning eliminates replacement due to clogging
- "On-the-fly" purge with simple turn of a knob to remove residual refrigerant and help prevent cross-contamination
- High efficiency fan keeps air moving across condenser for cool running even in hot weather
- High strength HDPE case for lightweight and rugged use. Rounded corners help protect from nicks and scrapes
- Single high pressure safety switch external circuit breaker
- Includes three-year compressor warranty
- Made in the USA
- Tested by UL to ARI 740-98

UPC#	Description
95760	RecoverXLT 115V/60 Hz
95762	RecoverXLT with tank overfill switch 115/60 Hz
95765	RecoverXLT 110V/50 Hz (IEC 60309 plug)

- 1/2 hp, twin cylinder, oil-less compressor for fast recovery of Class III, IV and V refrigerants including R-32, R-1234yf and R-1234ze.
- Safe venting of case interior prior to start up.
- Low pressure switch stops recovery above ambient pressure for leaking systems to prevent pulling air into recovery cylinders.
- Low pressure bypass for recovery of leak-free systems.

#### UPC# Description

95764 RecoverXLT2-AP Refrigerant Recovery System 230V/50-60 Hz (Euro, UK, NZ and Australian plug)\*

\*Not tested and approved for use in the U.S.A.



vacuum pump systems

CHARGING Systems

**INSTRUMENTS** 

HEATING

LEAK MONITORS AND DETECTORS

HEATING

LEAK MONITORS AND DETECTORS

# RecoverX REFRIGERANT RECOVERY MACHINE



Building on the performance and success of the original YELLOW JACKET RecoverX Recovery Machine, the RecoverX is a cost-effective solution for smaller systems and push/pull applications.

- Maximum air flow and cool running even in high ambient temperatures. High efficiency fan keeps air moving across condenser
- High strength HDPE case for lightweight and rugged use. Rounded corners help protect you and your customers from nicks and scrapes
- Whisper-quiet 1/6 hp oil-filled reciprocating hermetic compressor charged with polyol ester oil. Oil drain port for easy maintenance
- Controls and gauges inset for protection and angled for easy access and viewing
- High pressure switch with automatic reset and external circuit breaker
- Made in the USA
- Tested by UL to ARI 740-95
- UPC#Description95700RecoverX 115V/60 Hz

# **RECOVERY MACHINE COMPARISON CHART**

Features	Recov	erX #95700		Rec	overXLT	#95760/957	62	Rec	overXLT	2-AP #9576	4**	Recov	erXLT #957	65
Recovery capabilities	Vapor a	and push/pu		Vap	or, liquid,	, push/pull		Vap	or, liquid,	push/pull		Vapor, I	iquid, push/	pull
Compressor	1/6 hp oil-filled hermetic		1/2 hp oil-less			1/2 hp oil-less			1/2 hp oil-less					
Weight	29.0 lbs	s. (13.15 kg)		32.6	6 lbs. (14.	78 kg)		32.6	blbs. (14.	78 kg)		32.6 lbs	s. (14.78 kg)	
Size L x W x H inches Size L x W x H mm.		12.4 x 12.5 315 x 317			8 x 12.4 x x 315 x 3				x 12.4 x x 315 x 3				l2.4 x 12.5 15 x 317	
Refrigerant compatibility		134a, 407C P and blend				, 407C, 410A , MP and ble		32, 1234yf, 1234ze, 22, 404A, 407, 410A, 448A, 449A and more				134a, 407C, 2, HP, MP a		
Volts/Hertz	115V/6	i0 Hz		115\	V/60 Hz			230	V/50-60 H	Ηz		110V/5	0 Hz	
Tank overfill sensor	No		9576	60 No / 9	5762 Yes		No				No			
Low pressure shut-off sensor	No		Stan	ndard			Star	ndard			No			
Inlet mesh filter screen	Include	ed		Inclu	uded			Inclu	lded			Include	d	
Inlet filter dryer	Optiona	al filter availa	able for	ruse	on conta	minated and	burn	-out s	systems;	use a filter c	of adequate	size (P/N	l 95014).	
Suction and discharge pressure gauges	Standa	ırd		Stan	ndard			Star	ndard			Standa	rd	
Upgraded higher suction and discharge pressure gauges	No			Stan	ndard			Star	ndard			Standa	rd	
Upgraded single higher pressure switch	No		Standard			Standard			Standard					
External circuit breaker	Standa	ırd		Stan	ndard			Star	ndard			Standa	rd	
Plug	U.S.			U.S.				Euro	, UK, AU	and NZ		IEC 603	309	
Warranty	1 year parts and labor		oor	1 year parts and labor; 3 years compressor			1 year			1 year parts and labor; 3 years compressor				
Certified to ARI standard	ARI 740	0-95		ARI	740-98			ARI	740-98			ARI 740	)-95	
Testing agency	UL			UL				UL				UL		
CUL listed	Yes			Yes				Yes				No		
CE marked	No			No				Yes				Yes		
Applicable ARI standard	740-95	;			740-98	3			740-98			740-95		
Recovery rating in lbs./min.	Vapor	Push/Pull	Liqui	d	Vapor	Push/Pull	Liqu	id	Vapor	Push/Pull	Liquid	Vapor	Push/Pull	Liquid
R-12	0.24	10.43	N/A	L	0.33	13.49	1.9	8	0.22	8.99	1.32	0.22	8.99	1.32
R-22	0.29	8.77	N/A		0.33	13.49	1.9	8	0.22	8.99	1.32	0.22	8.99	1.32
R-134a	0.20	9.33	N/A		0.33	13.49	1.9	8	0.22	8.99	1.32	0.22	8.99	1.32
R-410A	N/A	N/A	N/A		0.48	12.21	1.6	8	0.32	8.14	1.12	N/A	N/A	N/A
R-500	0.24	9.66	N/A		0.33	13.49	1.9	8	0.22	8.99	1.32	0.22	8.99	1.32
R-502	0.24	7.61	N/A	L	0.59	13.58	2.6	5	0.39	9.05	1.77	0.39	9.05	1.77
Recovery rating in kg./hr.*	Vapor	Push/Pull	Liqui	d	Vapor	Push/Pull	Liqu	id	Vapor	Push/Pull	Liquid	Vapor	Push/Pull	Liquid
R-12	6.60	283.80	N/A		9.00	367.20	54.0	0	6.00	244.80	36.00	6.00	244.80	36.00
R-22	7.80	238.80	N/A		9.00	367.20	54.0	0	6.00	244.80	36.00	6.00	244.80	36.00
R-134a	5.40	253.80	N/A		9.00	367.20	54.0	00	6.00	244.80	36.00	6.00	244.80	36.00
R-410A	N/A	N/A	N/A		13.20	332.40	45.6	60	8.80	221.60	30.40	N/A	N/A	N/A
R-500	6.60	262.80	N/A		9.00	367.20	54.0	00	6.00	244.80	36.00	6.00	244.80	36.00

\*ARI tests are only one way to evaluate recovery speed. In other testing conditions the units can exhibit much higher performance rates. ARI rates are a "level field" comparison method. \*\*Rates do not include 95764. Calculated recovery ratings for this product can be found at www.yellowjacket.com

# PARTS FOR R 50A, R 60A, R 70A, R 100



Mesh particulate filter for YELLOW JACKET recovery machines remove particles to protect units. Easy to clean and reuse or replace.

UPC#	Description
95134	Screens R 70a Series (4 pak)
95136	Screens R 80a, R 100 Series (4 pak)
95139	Screens R 60 and R 60a Series (4 pak)
95141	Screens RST (4 pak)
95342	Replacement brass bulkhead fitting for R 60a and R 70a
95343	Replacement "O" ring for R 60a and R 70a (3 pak)
95538	R 60 solid state TOS board

#### WRAP-AROUND HEATER **FOR REFRIGERANT CYLINDER**

- Fits 30, 50 and 125 lb. cylinders
- Thermostat controlled with maximum 130°F (54°C) and minimum 120°F (48.8°C) (surface temperature of tank)
- Cycles on/off to maintain surface temperature
- 200 watt, 115V or 230V\_
- 20" velcro straps and 6' cord

#### UPC# Description 68848 Wrap-around cylinder heater 115V 68849 Wrap-around cylinder heater 230V

#### **RECOVERY BURNOUT** FILTER FOR **DIRTY SYSTEMS**

#### UPC# Description 95014 Recovery filter

# **SIGHT GLASS**



Use with YELLOW JACKET RecoverX and RecoverXLT machines. Indicates when all liquid has been recovered so you can switch immediately to vapor cycle and speed up the recovery process. 1/4" flare x 1/4" female flare.

UPC# Description

41145 Sight glass with 1/4" connections

#### THE TRAP SEPARATOR

High porosity filter effectively traps sealant, dye and lubricant so only pure refrigerant exits to your recovery equipment. Filter replacement is easy in less than five minutes.



#### UPC# Description

The Trap Separator - 1/4" flare fittings 38087 38081 Replacement filter pak



#### PARTS FOR RECOVERX AND RECOVERXLT

UPC#	Description
95156	Circuit breaker (12 AMP)
95190	Capacitor (115V Machine)
95187	Relay (115V Machine)
95188	Shorting cap for umbilical cord
95210	Large cord strain relief bushing
95215	Power cord (U.S.)
95216	Rocker switch
95218	Oil-less compressor 115V/60 Hz
95248	Umbilical cord overfill sensor
95294	Fan clip
95325	High pressure switch
95338	Low pressure switch
95449	Compressor bracket grommet (5 pak)
95451	High pressure gauge
95452	Low pressure gauge
95453	Manifold assembly
95528	CPR valve
95455	Fan blade
95457	Replacement filter screen
95477	TOS LED strip assembly
95527	Solid state TOS board
95538	R 60 solid state TOS board

#### **COMPRESSOR SERVICE PARTS FOR OIL-LESS** MODELS

UPC#	Description
95121	Compressor kit for oil-less units
95122	Eccentric and bearing assembly for R 60/R 60a, R 70a, XLT
95124	Compressor service kit for R 100
95125	Eccentric and bearing assembly for R 100
95126	Compressor overhaul kit for R 100
95230	Head and valve plate assembly for oil-less machines
95269	Connecting rod for R 100 0.600 stroke
95287	Connecting rod for R 60a, R 70a and XLT 0.750 stroke

## **REFRIGERANT RECOVERY CYLINDERS FOR R-410A**

These gray and yellow 30 and 50 lb. cylinders feature "Y" valve for liquid/vapor, 400 psi rating and 3/4" plug for a float switch. 

UPC#	Description
95002	30 lb. 400 psi cylinder DOT 400
95007	50 lb. 400 psi cylinder DOT 400
95012	30 lb. 400 psi cylinder DOT 400 with float switch
95013	50 lb. 400 psi cylinder DOT 400 with float switch

High capacity in-line filter drier removes moisture and oil breakdown products, as well as acid from burnt out systems. Attaches directly to refrigerant recovery system with a 1/4" female and a 1/4" male connection. UL and CSA listed.



VACUUM PUMP SYSTEMS

**CHARGING HOSES** VACUUM AND

**ALVES AND PARTS** HOSE ADAPTERS,

CHARGING **SYSTEMS** 

GAUGES

WIRELESS AND

HEATING

LEAK MONITORS AND DETECTORS

**NSTRUMENTS** ELECTRONIC



HOSE ADAPTERS, Valves and Parts C

**CHARGING** Systems

HEATING

SYSTEM TOOLS



YELLOW JACKET®

**BULLET<sup>®</sup> Vacuum Pump** 

A two-stage rotary vane oil-sealed pump that pulls down to 25 microns or better

YJ

BULLET X YELLOW

The BULLET<sup>®</sup> pulls down to 25 microns or better, protecting from contaminants and non-condensable gasses in the HVAC system, which can damage components, reduce efficiency and cause system failure.

- Wide mouth oil reservoir port for easier, cleaner filling. Doubles as pump exhaust; threaded to attach garden hose for exhausting to remote location
- Large oil sight glass for easy monitoring of oil level
- Large brass oil drain for easy access to fast oil changes
- Internal intake check valve to help prevent oil backup into the system during a power failure
- · Heavy-duty rotors and bearings

- Intake filter screen keeps damaging particles from entering the pump
- · Heavy-duty steel handle for well-balanced carrying
- Tethered port caps stay with the pump
- Stable base; wide-stance metal with rubber overlay
- Two year warranty
- Made in the USA


Domestic	Model 93603	Model 93605	Model 93600
Free air displacement	3.0 cfm	5.0 cfm	7.0 cfm
Number of stages	2-stage rotary vane	2-stage rotary vane	2-stage rotary vane
Field blankoff	25 microns	25 microns	25 microns
Intake	1/4" x 3/8" x 3/8"	1/4" x 3/8" x 3/8"	1/4" x 3/8" x 3/8"
Motor	1/2 hp - 1725 rpm	1/2 hp - 1725 rpm	1/2 hp - 1725 rpm
Thermal overload protection	Yes	Yes	Yes
Voltage (single phase)	115V/60 Hz	115V/60 Hz	115V/60 Hz
Power cord	6' - motor mounted switch - U.S. plug	6' - motor mounted switch - U.S. plug	6' - motor mounted switch - U.S. plug
Oil capacity	33.5 oz. (0.991 L)	30 oz. (0.9 L)	28 oz. (0.828 L)
Dimensions	16.25" L x 6.25" W x 8.25" H (41.3 cm x 15.9 cm x 21 cm)	16.25" L x 6.25" W x 8.25" H (41.3 cm x 15.9 cm x 21 cm)	16.25" L x 6.25" W x 8.25" H (41.3 cm x 15.9 cm x 21 cm)
Net weight	29.1 lbs. (13.2 kg)	30.0 lbs. (13.6 kg)	31.6 lbs. (14.3 kg)
Export	EU/UK 93613; AU/NZ 93623	EU/UK 93615; AU/NZ 93625	EU/UK 93610; AU/NZ 93620
Detachable IEC Cord type	EU/UK AU/NZ	EU/UK AU/NZ	EU/UK AU/NZ
Free air displacement	85/70 L/M	142/120 L/M	200/165 L/M
Motor CE	1/2 hp - 1725 rpm/1425 rpm	1/2 hp - 1725/1425 rpm	1/2 hp - 1725/1425 rpm
Voltage (dual phase)	115/230V / 50-60 Hz	115/230V / 50-60 Hz	115/230V / 50-60 Hz
Dimensions	17" L x 6.25" W x 8.25" H (43.2 cm x 15.9 cm x 21 cm)	17" L x 6.25" W x 8.25" H (43.2 cm x 15.9 cm x 21 cm)	17" L x 6.25" W x 8.25" H (43.2 cm x 15.9 cm x 21 cm)
Net weight	32.1 lbs (14.6 kg)	33 lbs (15 kg)	34.5 lbs (15.7 kg)

#### **HOW TO MEASURE AN "ADEQUATE" VACUUM**

Many contractors pull the refrigerant out and think the work is done. In reality, when you get to 29 inches of vacuum (the green zone on your gauge), you are only half finished. Once the recovery machine has done its work, it's time to finish off the job with a vacuum pump.

#### Standard Lo-Side Gauge

Shows vacuum in inches. A  $\pm$ 1% gauge would be accurate to  $\pm$ 7600 microns when calibrated at a full vacuum (which is generally not the case with this type of gauge).



Only an electronic vacuum gauge can precisely measure the level at which non-condensable gas is removed from system.

#### Why a Vacuum Pump?

ASHRAE recommends evacuation to below 1000 microns for moisture removal and below 500 microns after replacing a compressor. Some equipment manufacturers call for evacuation to 400 microns to ensure that harmful water vapor is removed from the system.

When you have water vapor in your system, the risk of icing up capillary tubing and expansion valves becomes much higher. A high quality vacuum pump will be able to take you down to 200-500 microns. With the system almost completely free from water vapor, you are ready to put the refrigerant back in the system. A thorough approach to evacuation ensures longer equipment life and reduced risk of problems.

#### Use a Vacuum Gauge to Read Vacuum Down to 25 Microns

1000 microns equal only 0.039 inches of mercury, a measurement that cannot be made with a mechanical gauge, or determined by evacuation time or the sound of the pump. A popular tool that can measure vacuum at evacuation levels below 1000 microns is an electronic vacuum gauge.

The best place to measure vacuum is at the system, not at the pump. With a combination vacuum/charging valve, you can attach the electronic vacuum gauge directly to the system and isolate it from the pump, hoses and manifold for a true indication of the vacuum in the system. With a digital vacuum gauge, you can see the last evidence of moisture being removed and witness that the system has been dried out.

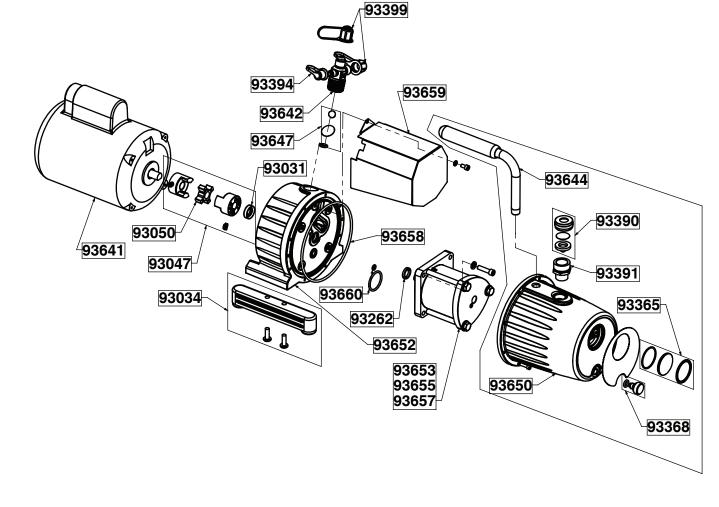
# **BULLET® REPLACEMENT PARTS**

LE.	T <sup>®</sup> replacement parts	Built 2	010 - 2013
C#	Description	UPC#	Description
031	Shaft seal	93633	BULLET 3 cfm (85 L/M) cartridge
034	Universal pump leg (1)	93635	BULLET 5 cfm (142 L/M) cartridge
047	Drive coupling (including spider)	93637	BULLET 7 cfm (200 L/M) cartridge
8050	Coupling spider for 93047	93643	BULLET pump cover gasket
8115*	8' long U.S. cord	93646	BULLET cartridge baffle
3262	Cartridge locate ring	93648	BULLET cartridge gaskets
3365	Sight glass	93649	BULLET pump cover assembly
3368	Oil drain	93661**	BULLET conversion kit
3390	Oil fill cap	Built 2	2014
3391	Oil fill fitting	UPC#	Description
3394	1/4" Flare cap and strap	93653	BULLET 3 cfm (85 L/M) cartridge
3399	3/8" Flare cap and strap	93655	BULLET 5 cfm (142 L/M) cartridge
3513	1/2 hp motor (115-230V / 50-60 Hz)	93657	BULLET 7 cfm (200 L/M) cartridge
3641	1/2 hp Motor 115V/60HZ	93658	BULLET pump cover gasket
3642	3/8", 3/8" and 1/4" Male flare intake fitting	93659	BULLET cartridge baffle
3644	BULLET pump handle	93660	BULLET cartridge gaskets
3647	BULLET anti-suckback assembly	93650	BULLET pump cover assembly
5431*	8' long EU cord (detachable IEC-320)	93652	Complete BULLET mounting body
5432*	8' long UIK cord (detachable IEC-320)		**BULLET conversion kit includes all parts required to co
	* Damaged supply cords must be replaced by special assemblies available from the manufacturer or its distributors		2010-2013 BULLET pumps to 2014- BULLET pumps. Inc 93658, 93659, 93660, 93650 and 93652 (2010-2013 mou body not available)

body not available).

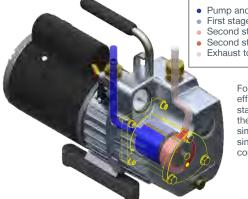
BULL UPC# 93031 93034

**RECOVERY** MACHINES



# 4, 6, 8, & 11 SUPEREVAC<sup>™</sup> VACUUM PUMPS





Pump and first stage intake First stage compression

- Second stage intake
- Second stage compression Exhaust to atmosphere

Exhaust to atmosphere

For increased efficiency, the first stage exhausts into the second stage similar to using two single stage pumps connected together.

# The SUPEREVAC<sup>™</sup> vacuum pump is a highly efficient, two-stage rotary vane oil-sealed pump field-rated at 15 microns or better.

- Isolation valve for oil changes without losing vacuum in the system
- Built-in vacuum indicator gauge
- Wide-mouth oil reservoir port for easier, cleaner filling. Doubles as pump exhaust—threaded to attach garden hose for exhausting to remote location
- Large oil sight glass for easy monitoring of oil level
- Large brass oil drain for easy access to fast oil changes
- Gas ballast valve keeps oil cleaner, longer during evacuation of wet systems
- Internal intake check valve to help prevent oil backup into the system during a power failure
- Intake filter screen keeps damaging particles from entering the pump
- Heavy duty rotors and bearings
- Heavy duty steel handle with lift hook for wellbalanced carrying
- Tethered port caps stay with the pump
- Metal with rubber overlay base for stability
- Made in the USA

Domestic	Model 93540	Model 93560	Model 93580	Model 93590
Free air displacement	4.0 cfm	6.0 cfm	8.0 cfm	11.0 cfm
Number of stages	2-stage rotary vane	2-stage rotary vane	2-stage rotary vane	2-stage rotary vane
Field blankoff	15 microns	15 microns	15 microns	15 microns
Intake	1/4" and 3/8" Male flare	1/4" and 3/8" Male flare	1/4" and 1/2" Male flare	1/4" and 1/2" Male flare
Motor	1/2 hp - 1725 rpm	1/2 hp - 1725 rpm	1/2 hp - 1725 rpm	1/2 hp - 1725 rpm
Thermal overload protection	Yes	Yes	Yes	Yes
Voltage (single phase)	115V/60 Hz	115V/60 Hz	115V/60 Hz	115V/60 Hz
Power cord	6' - motor mounted switch	6' - motor mounted switch	6' - motor mounted switch	6' - motor mounted switch
Oil capacity	36 oz.	34 oz.	47 oz.	44 oz.
Dimensions	16" L x 6" W x 11.5" H (40.6 cm X 15.2 cm X 29.2 cm)	16" L x 6" W x 11.5" H (40.6 cm X 15.2 cm X 29.2 cm)	17.5" L x 6" W x 11.5" H (44.5 cm X 15.2 cm X 29.2 cm)	17.5" L x 6" W x 11.5" H (44.5 cm X 15.2 cm X 29.2 cm)
Net weight	30.3 lbs. (13.7 kg)	31.2 lbs. (14.2 kg)	32.5 lbs. (14.8 kg)	34.1 lbs. (15.4 kg)
Export	Model 9354x	Model 9356x	Model 9358x	Model 9359x
Free air displacement	113/95 L/M	170/142 L/M	225/190 L/M	310/260 L/M
Motor	1/2 hp - 1725/1425 rpm	1/2 hp - 1725/1425 rpm	1/2 hp - 1725/1425 rpm	1/2 hp - 1725/1425 rpm
Motor voltage (dual phase)	115/230V / 50-60 Hz	115/230V / 50-60 Hz	115/230V / 50-60 Hz	115/230V / 50-60 Hz
Dimensions	16.75" L x 6" W x 11.5" H (42.5 cm X 15.2 cm X 29.2 cm)	16.75" L x 6" W x 11.5" H (42.5 cm X 15.2 cm X 29.2 cm)	18.25" L x 6" W x 11.5" H (46.4 cm X 15.2 cm X 29.2 cm)	18.25" L x 6" W x 11.5" H (46.4 cm X 15.2 cm X 29.2 cm
Net weight	33.2 lbs. (15.1 kg)	33.9 lbs. (15.4 kg)	35.5 lbs. (16.1 kg)	37.0 lbs. (16.8 kg)
Model #	93542 (95 L/M at 50 Hz)	93562 (142 L/M at 50 Hz)	93582 (190 L/M at 50 Hz)	93592 (260 L/M at 50 Hz)
US plug	(113 L/M at 60 Hz)	(170 L/M at 60 Hz)	(225 L/M at 60 Hz)	(310 L/M at 60 Hz)
Factory voltage setting	230V	230V	230V	230V
Model # Euro plug	93543 (95 L/M at 50 Hz)	93563 (142 L/M at 50 Hz)	93583 (190 L/M at 50 Hz)	93593 (260 L/M at 50 Hz)
Factory voltage setting	230V	230V	230V	230V (EU/UK plug)
Model # Cf	93544 (95 L/M at 50 Hz)	93564 (142 L/M at 50 Hz)	93584 (190 L/M at 50 Hz)	
AU/NZ plug	(113 L/M at 60 Hz)	(170 L/M at 60 Hz)	(225 L/M at 60 Hz)	
Factory voltage setting	230V	230V	230V	
Model # UK Plug (6	93547 (95 L/M at 50 Hz)	93567 (142 L/M at 50 Hz)	93587 (190 L/M at 50 Hz)	
Factory voltage setting	230V	230V	230V	

All parts listed will not work with NH<sub>3</sub>.

93365

93368

e O

93398

# SUPEREVAC<sup>™</sup> REPLACEMENT PARTS



SUPER	Ev₄c <sup>™</sup> replacement parts
UPC#	2005-present 4, 6, 8, 11 cfm
Pump	oil cover
93370	Handle assembly
93390	Oil fill cap with seal
93391	Oil fill fitting
93365	Oil sight glass
93368	Drain/gas ballast plug

UPC#	Evac™ replacement parts 2005-present 4, 6, 8, 11 cfm
	m cartridge
	4 cfm cartridge complete
93561	6 cfm cartridge complete
93581	8 cfm cartridge complete
93591	11 cfm cartridge complete
Mount	ing body
93031	Shaft seal
93011	0-30" Vacuum indicator
93012	Vacuum gauge lens
93368	Drain/gas ballast plug
93398	"O" ring for gas ballast/drain plug
93392	1/4" Male flare x 1/8" NPT fitting
93377	4 and 6 cfm intake fitting (3/8" Male flare x 3/4" NPT)
93393	8 and 11 cfm intake fitting (1/2" Male flare x 3/4" NPT)
93394	1/4" Flare cap
93399	4 and 6 cfm 3/8" flare cap
93395	8 and 11 cfm 1/2" flare cap
93366	Blank-off handle
93367	Complete parts for blank-off handle
93401	Blank-off rebuild kit
93508	Intake port gasket
Motor	
93513	1/2 hp motor 115-230V / 50-60 Hz
93505	1/2 hp - 115V/60 Hz* (includes parts listed below)
93099	8/32 x 7-1/4" Motor bolts (4)
93117	Rocker style switch
93115	6' Long cord
Final a	assembly parts
93506	8/32 x 5/8" Socket head screws
93507	Oil cover gasket
93047	Drive coupling
93050	Coupling spider
93034	Right or left leg assembly with screws
Repla	cement vanes (4 pak)
93372	For 2.0 cfm 93420
93374	For 4.0 cfm (113 L/M) 93440 and 93540
93376	For 6.0 cfm (170 L/M) 93460 and 93560
93378	For 8.0 cfm (225 L/M) 93480 and 93580
93375	For 11.0 cfm (310 L/M) 93590
9301	



**RECOVERY** MACHINES

VACUUM AND Charging Hoses

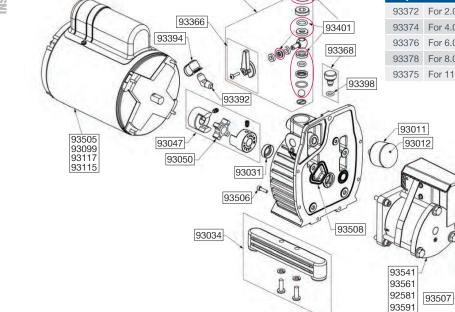
HOSE ADAPTERS, Valves and Parts

**CHARGING** Systems

GAUGES







93367

93399 93395

93377 93393

7

# SUPEREVAC<sup>™</sup> PUMP FOR AMMONIA SYSTEMS



Designed and built to the same quality specifications as other SuperEvac<sup>m</sup> pumps. Features a pump exhaust that doubles as an oil fill port.

Model 93530 Model 93533\* 8.0 cfm 190 L/M (50 Hz) Free air displacement Number of stages 2-stage rotary vane 2-stage rotary vane Field blankoff 15 microns 15 microns Intake 1/2" Male pipe 1/2" Male pipe Motor 1/2 hp - 1725 rpm 1/2 hp - 1425 rpm (50 Hz) Thermal overload Yes Yes Voltage 115V/60 Hz 115/230V 50 Hz\* Power cord 6' - rocker style switch 6' - rocker style switch Oil capacity 47 oz. 47 oz. Dimensions 17.5" L x 6.0" W x 11.5" H 18.25" L x 6.0" W x 11.5" H Net weight 36.2 lbs. (16.4 kg) 38.8 lbs. (17.6 kg)

\* The 93533 is factory wired for 230V. It can also be configured for 115V. Remove the motor switch plate and make connections as shown on the motor label.

# **BELT DRIVE VACUUM PUMPS** (0.88-17.7 cfm) by Hyvac Products

These two-stage pumps are lab rated at 0.1 micron and feature large oil capacity, vented exhaust, standard belt guards, motor capacitors and automatic overload protection. Optional exhaust filters available.



UPC#	80200	80210	80220	80230	80240
cfm - free air (L/M)	0.88 (25)	2.79 (79)	5.6 (160)	10.6 (310)	17.7 (500)
Ultimate vacuum (lab)	0.1 micron				
Stages	2	2	2	2	2
Motor hp (ODP)	1/4	1/3	1/2	1	1-1/2
Voltage (single phase)	115V/60 Hz				
Pump rpm	580	525	525	525	550
Oil capacity	1 quart	1-1/2 quart	2.5 quarts	3.5 quarts	4.5 quarts
Gas ballast	Standard	Standard	Standard	Standard	Standard
Intake O.D.	9/16"	7/8"	1-1/4"	1-5/16"	1-13/16"
Dimensions (L x W x H)	15" x 10" x 11"	18" x 12" x 11"	18" x 13" x 16"	18" x 16" x 19"	21" x 20" x 20"
Shipping weight	70 lbs.	110 lbs.	135 lbs.	154 lbs.	242 lbs.

For special electrical requirements, contact factory. Some 50 Hz available for export.

### **VACUUM PUMP OIL**

YELLOW JACKET vacuum pump oil is specially refined and formulated for extremely low vapor pressure and high pump efficiency at all temperature conditions to help keep your pump running for years.

UPC#	Description
93091	Pint of vacuum oil - 24 per case
93092	Quart of vacuum oil - 12 per case
93096	Gallon of vacuum oil - 6 per case



#### SUPEREVAC<sup>™</sup> PUMP FOR AMMONIA SYSTEMS REPLACEMENT PARTS



SUPERE	Evac™ replacement parts
UPC#	Description
Pump	Oil Cover
93351	1. Complete cover (parts listed below)
93370	2. Handle with screw
93386	3. Exhaust filter assembly
93359	4. Oil fill/intake fitting
93365	5. Oil sight glass
93358	6. Oil drain/ballast plug
Vacuu	m Cartridge
93531	7. Complete cartridge with oil cover gasket
Mount	ing Body
93355	8. Complete body (parts listed below)
93354	9. Shaft seal
93398	10. "O" ring for gas ballast/drain plug
Motor	
93513	11. 1/2 hp motor 115-230V / 50-60 Hz
93505	12. 1/2 hp - 115V/60 Hz*
93099	13. 8/32 x 7-1/4" Motor bolts (4)
93117	14. Rocker style switch
93115	15a. 8' Long cord
95431	15b. 8' Long EU cord (detachable IEC-320)
95432	15c. 8' Long UK cord (detachable IEC-320)
Final a	ssembly parts
93506	16. 8/32 x 5/8" Flat head screws
93507	17. Oil cover gasket
93047	18. Drive coupling

93034 19. Right or left leg assembly with screws

#### OIL EXHAUST FILTER

Screws onto the pump exhaust to eliminate oil mist. Use on SuperEvac<sup>™</sup> and BULLET<sup>™</sup> pumps.

UPC#	Description
93386	Exhaust filter
93387	Replacement element

GUUM PUMP

VACUUM AND CHARGING HOSES

HOSE ADAPTERS, ALVES AND PARTS

# SUPEREVAC<sup>™</sup> EVACUATION MANIFOLDS



SUPEREVAC<sup>™</sup> manifolds are engineered as system components for the SUPEREVAC pumps to help decrease vacuum time by over 50 percent and improve micron readings. Mounts with 1/2" or 3/8" Female flare quick coupler and provides easy connections for two 3/8" vacuum hoses.

- Flutterless<sup>™</sup> gauge
- · Non-restricting, full flow valves for fast vacuum
- Convenient 1/4 turn full flow
- Extra port for electronic gauge
- Now includes step-down adapter to connect to 3/8" pump intake

# 3/8" Female flare coupler UPC# Description 93851 Single valve with 1/4" Schrader mount with 3/8" Female flare 93852 Single valve with lo-side gauge mount with 3/8" Female flare 93853 Two valves with lo-side gauge mount with 3/8" Female flare 19011 CH-11 gasket (10 pak) 19131 Pump step-down adapter - 1/2" Female flare to 3/8" Male flare

#### 1/2" Female flare coupler UPC# Description

93850	Single valve with 1/4" Schrader mount with 1/2" Female flare
93855	Single valve with lo-side gauge mount with 1/2" Female flare
93860	Two valves with lo-side gauge mount with 1/2" Female flare
19015	CH-80 gasket (10-pak)
19133	Pump step-up adapter - 3/8" Female flare to 1/2" Male flare
Additiona	I replacement parts
UPC#	Description
19030	3/8" "O" ring (10 pak)
19096	Ball valve replacement handles (2 pak)

19096	Ball valve replacement handles (2 pak)
40272	1/4" Male flare with Schrader for 93850
41139	3/8" Male flare x 1/4" NPT Male fitting
49016	Blue compound °F gauge
77921	1/4" Flare x 1/8" NPT Male elbow
93211	3/8" Flare cap with gasket
93854	1/2" Flare connector
93847	3/8" Flare connector for 93846
93858	3/8" Flare connector for 93851-53

### SUPEREVAC<sup>™</sup> EVACUATION SYSTEMS I, II & III



All system components are available separately, but system pricing makes I, II and III attractive buys.

All systems include a two-valve manifold and two 3/8" vacuum hoses for a fast vacuum. Vacuum valves, included with all systems, allow core removal and system isolation. This combination reduces vacuum time by over 50 percent compared to using a regular 1/4" manifold and evacuating through only one side.

System II adds 69075 electronic gauge and standard ratchet wrench to the basic System I.

System III adds a 6 or 8 cfm SuperEvac<sup>™</sup> pump to System II.

UPC# for 1/2"	Description	UPC# for 3/8"
93865	System I: 2-valve manifold, 2 16248 48" vacuum hoses, 2 valves	93866
93875	System II: all of above plus 69075 electronic vacuum gauge and ratchet wrench	93876
93886 (8 cfm)	System III: all of above plus a SuperEvac pump	93885 (6 cfm)
	CH-11 gasket (10 pak)	19011
19015	CH-80 gasket (10 pak)	

## 1/4" AND 5/16" BALL VALVE 4-IN-1 VACUUM/CHARGE VALVE & CORE TOOL

18971

This versatile tool for the lo- or hi-side of a system does four jobs:



- **1. Vacuum valve.** Extra 1/4" side port on 18975 to attach electronic micron vacuum gauge right at system for greater accuracy. Working pressure of 800 psi.
- 2. Core removal access. Lets you evacuate and charge through an unrestricted line for increased speed and higher vacuum.
- 3. Core replacement.
- 4. Recovery valve. Core removal speeds recovery process.

Made in the USA

For more details see page 32.

UPC#	Description
18971	1/4" Vacuum/charge valve without side port
18975	1/4" Vacuum/charge valve with side port
18981	5/16" Vacuum/charge valve without side port
18985	5/16" Vacuum/charge valve with side port

**CHARGING** SYSTEMS

#### **SUPEREVAC<sup>™</sup> LCD VACUUM GAUGE** Full range from atmosphere to 1 micron

The SUPEREvac<sup>™</sup> LCD vacuum gauge combines thermocouple sensor technology with advanced electronics for precise readings and repeatability not found with thermistor sensors or analog meters.

Thermocouple technology has long been proven in laboratory and precision industrial instrumentation for sensing the deep vacuum range. Thermocouple sensors are factory calibrated and exhibit few of the electronic variances of thermistor sensors found in many other electronic gauges. Durable molded case with storage for sensor, cable and brass connector.

#### **Specifications**

Response time: 3 seconds Calibration: Automatic Warm up: 3 seconds Sensor cable: 5.5' (167 cm) coiled Sensor connection: 1/4" Male flare Maximum pressure: To avoid sensor damage, do not exceed 5 psig Operating temperature range: 32° to 120°F (0° to 49°C) Display: 0.5" LCD with battery check Automatic shut-off: Yes Power: D cell battery, 70 hours continuous battery life Dimensions: 9" x 12.25" x 2.37" (230 mm x 310 mm x 60 mm) Accuracy: ± 20% of reading

UPC#	Description
69075	SuperEvac <sup>™</sup> LCD vacuum gauge full range complete in case
69067	Optional ball valve to add to sensor 1/8" NPT Female x 1/4" Female flare
69071	Brass connector 1/4" Female flare x 1/4" Female flare
69073	Replacement sensor for 69070, 69075
19110	Optional coupler to add to sensor 1/8" NPT Female x 1/4" Female flare
69058	Replacement cord



#### Thermocouple sensor features:

- No adjustments or warm-up. Stays calibrated after on/off switching and long evacuations
- Automatic battery compensation
- Automatic ambient temperature compensation
- Replacement sensor requires no calibration

#### LCD gauge features:

- Automatic off 20 minutes after power up and no change
- Normal handling and jarring will not affect the LCD reading
- · Case protects electronic circuitry and sensor
- Calibration standards traceable to NIST
- Precision circuitry controls sensor and translates sensor input into micron readings
- Made in the USA

# DIGITAL LCD ECONOMY VACUUM GAUGE



This product is protected by one or more of U.S. Patent Number: 6,779,350; 6,832,491; 7,073,346; 7,310,965; and 7,428,822.

The digital LCD economy vacuum gauge indicates air and moisture have been removed from the system. Track down the 14 level bargraph from atmosphere to 25 microns to know that the system is clean and the vacuum pump is performing properly. Packaged complete with 9V alkaline battery and hanging hook.

- Unique thermal conductivity sensor automatically compensates for temperature with no calibration
- Simple On/Off controls
- Easy-to-clean sensor handles 450 psi positive pressure
- Rugged contractor-grade construction with tough ABS housing and solid state circuitry for accuracy
- Automatic battery saver shuts gauge off after 20 minutes with no reading changes
- Low battery indicator
- Calibration standards traceable to NIST
- Patented technology
- Made in the USA

To keep the 69080 vacuum gauge accurate, it is best to avoid oil contamination. Keep the sensor vertical whenever possible and connect the gauge directly to the system, away from the pump.

UPC#	Description
69080	Digital LCD vacuum gauge with battery, hook and pouch
69081	Replacement soft-sided protective case
69079	Replacement battery door and screw
69095	Tee fitting

**CHARGING** SYSTEMS

AND DETECTORS

**.EAK MONITORS** 

#### **DIGITAL VACUUM GAUGE** Seven units of vacuum for confidence

This easy-to-use gauge shows that air and moisture have been removed from the system. Simple push of a button changes the display readout between 7 units of measurement. Each displays from atmosphere to 10 microns (bargraph indication above 25000 microns) of vacuum to let you know that your vacuum pump is clean and performing properly. If the sensor gets dirty, simply plug a new sensor into the gauge, run through a quick calibration process and be back on the job within minutes.



This product is protected by one or more of U.S. Patent Number: 6,779,350; 6,832,491; 7,073,346; 7,310,965; and 7,428,822.

- Unique patented thermal conductivity sensor automatically compensates for temperature
- Replaceable, cleanable, plug-in sensor (Part #69087) handles 450 psi positive pressure
- Displays seven different units of vacuum (microns, milliTorr, Torr, millimeters of mercury, millibar, kiloPascal and Pascal)
- 12" coiled sensor cord stretches to 24" for easy reach, connectivity and readability of display
- Low battery indicator
- Automatic shut-off after 20 minutes
- Calibration standards traceable to NIST
- 32° to 122°F (0° to 50°C) operating temperature range
- 14 oz. (392 g) with battery
- · Approximately 25 hours continuous battery life
- Accuracy ±20% of reading
- Made in the USA

#### UPC# Description

	-
69086	Hand-held vacuum gauge with fabric carry pouch
69087	Replacement sensor for older models without detachable cords
69088	Replacement cable for original version - not detachable
40819	Replacement cable for new version - detachable
69101	Replacement sensor and cord assembly
69091	Replacement fabric pouch

### VACUUM PUMP ADAPTER

Convert a 3/8" or 1/2" vacuum pump intake into flare and Acme compatible fittings.



UPC#	Description
36018	1/2" Pump adapter with 1/4" flare and 1/2" Acme Male fittings
19015	1/2" Replacement gaskets for 36018 (10 pak)
36019	3/8" Pump adapter with 1/4" flare and 1/2" Acme Male fittings
19011	3/8" Replacement gaskets for 36019 (10 pak)

#### **VACUUM PUMP INTAKE** REDUCER ADAPTER



UPC#	Description
19030	Rubber gasket "O" ring (10 pak) for 19130 and 19133
19130	3/8" Female fl. x 1/4" Male fl. adapter
19131	1/2" Female fl. x 3/8" Male fl. adapter
19132	1/2" Female fl. x 1/4" Male fl. adapter
19133	3/8" Female fl. x 1/2" Male fl. adapter
19160	1/2" Female fl. x 1/2" Male Acme adapter
93058	Rubber gasket "O" ring for 19131, 19132 and 19160

# **HEAT GUN**

600° and 1000°F settings. Shockproof and tough housing is durable and lightweight. Use for:

- Coil defrosting
- Faster vacuums
- Drying out condensation in motors, clutches, etc.

Kits include gun, adapters and case.

UPC#	Description
69092	Heat gun kit 115V - UL, CSA
69093	Heat gun kit 230V - Euro plug, CE

# **MECHANICAL VACUUM GAUGES**



Mechanical vacuum gauges for system installation. Bourdon tube type gauge. 1/8" NPT Male bottom fitting. CAUTION: Handle gauges carefully to assure full service life. See page 53 for further details.

UPC#	Description
69044	3 1/8" Vacuum gauge 0-30 inHg/760-0 Torr (mm)
69045	3 1/8" Vacuum gauge European version (1000-0 millibar/30-0 inch)



CHARGING SYSTEMS

WIRELESS AND

HEATING

LEAK MONITORS AND DETECTORS

**NSTRUMENTS** ELECTRONIC



HOSE ADAPTERS, Valves and Parts

**CHARGING** Systems

HEATING

**YELLOW JACKET®** 

# **PLUS II<sup>™</sup> Charging Hoses**

Double barrier protection for CFC, HCFC and HFC refrigerants



VACUUM PUMP SYSTEMS

**VALVES AND PARTS** HOSE ADAPTERS,

CHARGING SYSTEMS

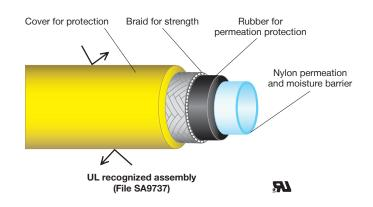
GAUGES

WIRELESS AND ELECTRONIC INSTRUMENTS

> INSTRUMENTS HEATING

**AND DETECTORS** 

- 1/4" PLUS II<sup>™</sup> hoses are UL recognized assemblies (File SA9737)
- The nylon permeation barrier meets SAE requirements J2196 for CFC, HCFC and HFC refrigerants
- The moisture barrier provides improved resistance to moisture migration which contaminates expensive refrigerant
- 1/4" RYB PLUS II<sup>™</sup> hoses are rated for 4000 psi (276 bar) minimum burst and 800 psi (55 bar) maximum working pressure and an operating temperature of -20° to 180°F (-28.8° to 82.2°C)
- Minimum bend radius: 6" (152 mm)
- Made in the USA



#### PLUS *II*<sup>™</sup> hoses with UL assemblies are available in the following configurations:

- 1/4" with 1/4" flare fittings
- 1/4" with compact ball valve end
- 1/4" with SealRight<sup>™</sup> low loss anti-blow back fitting
- 1/4" for 5/16" flare (1/2 20 thread) service ports for R-410A
- 1/4" with FlexFlow<sup>™</sup> valve

Length	Yellow	Blue	Red	3 pak*
12"	21012	21212	21612	-
24"	21024	21224	21624	-
36"	21036	21236	21636	21983
48'	21048	21248	21648	21984
60"	21060	21260	21660	21985
72"	21072	21272	21672	21986
96"	21096	21296	21696	21988
10'	21110	21310	21710	-
12'	21112	21312	21712	-
25'	21125	21325	21725	-
50'	21150	21350	21750	-
75'	21175	21375	21775	-
100'	21200	21399	21799	-
Multi-length				21982 two 36", one 60" 21981 two 36", one 72"

\* 3 pak includes a red, yellow and blue hose.

Replacement parts				
UPC#	Description			
19020	Replacement gasket (10 pak)			
19302	"Adjust-a-Valve" opener (10 pak)			

#### PLUS II<sup>™</sup> 1/4" HOSE With compact ball valve end

UL recognized assemblies (File SA9737)

**RECOVERY** MACHINES

HOSE ADAPTERS, VALVES AND PARTS

CHARGING SYSTEMS

SS AND	RONIC	MENTS	
WIRELE	ELECT	INSTRU	

**INSTRUMENTS** HEATING

# **SYSTEM TOOLS**

- refrigerants and oils
  - · Available with SealRight fittings on both ends
  - Made in the USA

- Metal handle at end of hose fits tight areas and traps all the gas
- · Full flow valve
- Uses standard gasket and valve opener
- Recommended for R-410A
- Made in the USA

Compact ball valve end					
Length	Yellow	Blue	Red	3 pak	Black
36"	29036	29236	29636	29983	-
48"	29048	29248	29648	29984	-
60"	29060	29260	29660	29985	29595
72"	29072	29272	29672	29986	-
96"	29096	29296	29696	29988	-
10'	29110	29310	29710	-	-
12'	29112	29312	29712	-	-
25'	29125	29325	29725	-	-
50'	29150	29350	29750	-	-
75'	29175	29375	29775	-	-
100'	29199	29399	29799	-	-

Replacement parts			
UPC#	Description		
19020	Replacement gasket (10 pak)		
19302	"Adjust-a-Valve" opener (10 pak)		

## PLUS II<sup>™</sup> 1/4" HOSE With SealRight<sup>™</sup> low loss anti-blow back fitting



UL recognized assemblies (File SA9737)

- Low loss anti-blow back SealRight fitting immediately traps refrigerant in the hose when disconnected, helping meet non-venting regulations and prevent finger burns
- · 45° end for easy installation in tight areas
- Gaskets resist deterioration from existing CFC, HCFC and HFC

#### PLUS II<sup>™</sup> 1/4" HOSE With FlexFlow<sup>™</sup> valve



#### UL recognized assemblies (File SA9737)

- Valve handle position shows when valve is opened or closed
- Metal handle and smaller ergonomic valve with zero restriction for maximum flow
- Flexible length of hose between valve and fitting makes access to tight areas easier
- Recommended for R-410A
- Made in the USA

FlexFlow <sup>™</sup> valve 8" from angle end					
Length	Yellow	Blue	Red	3 pak	
36"	25036	25236	25636	25983	
48"	25048	25248	25648	25984	
60"	25060	25260	25660	25985	
72"	25072	25272	25672	25986	
96"	25096	25296	25696	25988	
10'	25110	25310	25710	-	
12'	25112	25312	25712	-	
25'	25125	25325	25725	-	
50'	25150	25350	25750	-	
75'	25175	25375	25775	-	
100'	25199	25399	25799	-	


Replacement parts				
UPC#	Description			
19020	Replacement gasket (10 pak)			
19302 "Adjust-a-Valve" opener (10 pak)				

45° SealRight fitting at one end					
Length	Yellow	Blue	Red	3 pak	
12"	22012	22212	22612	-	
24"	22024	22224	22624	-	
36"	22036	22236	22636	22983	
48"	22048	22248	22648	22984	
60"	22060	22260	22660	22985	
72"	22072	22272	22672	22986	
96"	22096	22296	22696	22988	
10'	22110	22310	22710	-	
12'	22112	22312	22712	-	
25'	22125	22325	22725	-	
50'	22150	22350	22750	-	
75'	22175	22375	22775	-	
100'	22200	22399	22799	-	

UPC#	Multi-length 3 pak
22981	Two 36" RB, one 72" Y
22982	Two 36" RB, one 60" Y

Replacement parts						
UPC#	Description					
19020	1/4" and 5/16" Replacement gasket (10 pak)					
19037	SealRight "O" ring (10 pak)					
19038	Plug and gasket					
19039	Nut and clip					
19040	SealRight repair kit with valve, gasket, plug, spring and two "O" rings					
19041	Complete kit includes 19038, 19039 and 19040					

#### **PLUS II™ 1/4" HOSE** For 5/16" flare (1/2 - 20 thread) service ports for R-410A



#### UL recognized assemblies (File SA9737)

- · Available with standard fittings or compact ball valve
- · Compatible with both POE and PVE oils
- Made in the USA

# *PLUS II*<sup>™</sup> hose with 1/4" (7/16 – 20) Female flare on manifold connection and 5/16" (1/2 – 20) Female flare angled on service end

Standard fitting									
Length		Yellow	Blue	Red					
36"		21403	21423	21463					
60"		21405	21425	21465					
72"		21406	21426	21466	21466				
For use *Yellow F	with PLUS	n R-410A ta S <i>II</i> ™ hose witl	nks with 1/4" h standard 1/4'	' fittings '' (7/16 – 20) flai	re fittings				
Length	3	pak							
36"	21	483 (21036*, 2	21423, 21463)						
60"	21	485 (21060*, 2	21425, 21465)						
72"	21	486 (21072*, 2	21426, 21466)						
				emale flare on flare angled o	n manifold on service end				
Standar									
Length		Yellow	Blue	Red	3 pak				
36"		21503	21523	21563	21583				
60"		21505	21525	21565	21585				
72"		21506	21526	21566	21586				
PLUS II"	' ho	se with com	pact ball val	ve (1/4" x 5/1	6")				
Length		Yellow	Blue	Red					
36"		29403	29423	29463					
		23403		20100					
60"		29405	29425	29465					
			29425 29426						
60" 72" For use		29405 29406 R-410A tar	29426	29465 29466	l valve fittings				
60" 72" For use	LUS	29405 29406 R-410A tar	29426	29465 29466 fittings	I valve fittings				
60" 72" For use *Yellow P	2 <i>US</i> 3	29405 29406 n R-410A tar	29426 nks with 1/4" n 1/4" (7/16 – 20	29465 29466 fittings	l valve fittings				
60" 72" For use *Yellow P Length	29 <sup>2</sup>	29405 29406 n R-410A tar :// <sup>™</sup> hose with pak	29426 nks with 1/4" n 1/4" (7/16 – 20 29423, 29463)	29465 29466 fittings	I valve fittings				
60" 72" For use *Yellow P Length 36"	29 <sup>2</sup>	29405 29406 n R-410A tan <i>II</i> <sup>™</sup> hose with pak 483 (29036*, 2	29426 hks with 1/4" h 1/4" (7/16 – 20 29423, 29463) 29425, 29465)	29465 29466 fittings	I valve fittings				
60" 72" For use *Yellow P Length 36" 60" 72"	<b>3</b> 29 29 29	29405 29406 <b>R-410A tan</b> // <sup>**</sup> hose with pak 483 (29036*, 2 485 (29060*, 2 486 (29072*, 2	29426 hks with 1/4" h 1/4" (7/16 – 20 29423, 29463) 29425, 29465)	29465 29466 fittings 0) compact ball	l valve fittings				
60" 72" For use *Yellow P Length 36" 60" 72"	<b>3</b> 29 29 29	29405 29406 <b>R-410A tan</b> // <sup>**</sup> hose with pak 483 (29036*, 2 485 (29060*, 2 486 (29072*, 2	29426 hks with 1/4" 1/4" (7/16 – 20 29423, 29463) 29425, 29465) 29426, 29466)	29465 29466 fittings 0) compact ball	I valve fittings				
60" 72" For use *Yellow P Length 36" 60" 72" Compac	<b>3</b> 29 29 29	29405 29406 <b>R-410A tan</b> <i>II</i> <sup>™</sup> hose with <b>pak</b> 483 (29036*, 2 485 (29060*, 2 486 (29072*, 2 <b>all valve (RY</b>	29426 hks with 1/4" 1/4" (7/16 – 20 29423, 29463) 29425, 29465) 29426, 29466) B 5/16" x 5/1	29465 29466 fittings 0) compact ball 6")					
60" 72" For use *Yellow P Length 36" 60" 72" Compace Length	<b>3</b> 29 29 29	29405 29406 <b>R-410A tar</b> <i>II</i> <sup>**</sup> hose with <b>pak</b> 483 (29036*, 2 485 (29060*, 2 486 (29072*, 2 <b>all valve (RY</b> <b>Yellow</b>	29426 hks with 1/4" 1/4" (7/16 – 20 29423, 29463) 29425, 29465) 29426, 29466) B 5/16" x 5/1 Blue	29465 29466 fittings 0) compact ball 6") Red	3 pak				
60" 72" For use *Yellow P Length 36" 60" 72" Compace Length 36"	<b>3</b> 29 29 29	29405 29406 <b>R-410A tar</b> <i>II</i> <sup>**</sup> hose with pak 483 (29036*, 2 485 (29060*, 2 486 (29072*, 2 all valve (RY Yellow 29003	29426 hks with 1/4" 1/4" (7/16 – 20 29423, 29463) 29425, 29465) 29426, 29466) B 5/16" x 5/1 Blue 29203	29465 29466 fittings 0) compact ball 6") Red 29603	<b>3 pak</b> 29993				
60" 72" For use *Yellow P Length 36" 60" 72" Compac Length 36" 60"	29 29 29 29	29405 29406 <b>R-410A tan</b> <i>II</i> " hose with pak 483 (29036*, 2 485 (29060*, 2 486 (29072*, 2 all valve (RY Yellow 29003 29005 29006	29426 hks with 1/4" 1/4" (7/16 – 20 29423, 29463) 29425, 29465) 29426, 29466) B 5/16" x 5/1 Blue 29203 29205	29465 29466 fittings 0) compact ball 6") Red 29603 29605	<b>3 pak</b> 29993 29995				
60" 72" For use *Yellow P Length 36" 60" 72" Compac Length 36" 60" 72" Replace	299 299 299 299 299	29405 29406 <b>R-410A tan</b> <i>II</i> " hose with pak 483 (29036*, 2 485 (29060*, 2 486 (29072*, 2 all valve (RY Yellow 29003 29005 29006	29426 hks with 1/4" 1/4" (7/16 – 20 29423, 29463) 29425, 29465) 29426, 29466) B 5/16" x 5/1 Blue 29203 29205	29465 29466 fittings 0) compact ball 6") Red 29603 29605	<b>3 pak</b> 29993 29995				
60" 72" For use *Yellow P Length 36" 60" 72" Compac Length 36" 60" 72"	299 299 299 299 299 299 299 299 299 299	29405 29406 <b>R-410A tan</b> //" hose with pak 483 (29036*, 2 485 (29060*, 2 486 (29072*, 2 all valve (RY Yellow 29003 29005 29006 nt parts escription	29426 hks with 1/4" 1/4" (7/16 – 20 29423, 29463) 29425, 29465) 29426, 29466) B 5/16" x 5/1 Blue 29203 29205	6") Red 29465 29466 fittings 0) compact ball 29603 29605 29606	<b>3 pak</b> 29993 29995				

#### 9" FlexFlow<sup>™</sup> AND LOW LOSS **ADAPTER HOSES**



#### UL recognized assemblies (File SA9737) (Valves SA10088) (except 25802 and 26002)

- Easy retrofit of existing PLUS II<sup>™</sup> hoses with ball valve capabilities
- Flexible hose between valve and fitting for handling in tight areas
- Operating temperature -20° to 180°F (-28.8° to 82.2°C)\*/\*\*
- 800 psi working pressure\*\*\*
- Minimum bend radius: 8" (203 mm)
- Made in the USA

Compac	Compact ball valve assemblies					
UPC#	Description					
29001	1/4" Yellow ball valve adapter					
29201	1/4" Blue ball valve adapter					
29601	1/4" Red ball valve adapter					
29980	29001, 29201, 29601 (3 pak)					
93843	1/4" Compact ball valve – 45°					
93842	1/4" Compact ball valve – 45° (3 pak)					

FlexFlow	FlexFlow <sup>™</sup> assemblies					
UPC#	Description					
25002	1/4" Yellow FlexFlow adapter					
25202	1/4" Blue FlexFlow adapter					
25602	1/4" Red FlexFlow adapter					
25980	25002, 25202, 25602 (3 pak)					
25802	1/4" Heavy duty FlexFlow adapter*					
26002	3/8" Heavy duty FlexFlow adapter*/***					
26202	Yellow standard "B" FlexFlow adapter**/***					
27002	Acme 1/2" Yellow FlexFlow adapter					
19095	Set of 2 handles and screws					
*05000 1 000	200 0					

\*25802 and 26002: Operating temperature -22° to 176°F (-30° to 80°C) \*\*26202: Operating temperature -20° to 200°F (-28.8° to 93.3°C)

\*\*\*26002 and 26202: 3000 psi (207 bar) burst and 600 psi (41 bar) working pressures

Replacement parts						
UPC#	Description					
19011	3/8" Replacement gasket (10 pak)					
19020	1/4" Replacement gasket (10 pak)					
19302	"Adjust-a-Valve" opener (10 pak)					



BAL Underwriters Laboratories Inc. Registered Component Mark – applies to all standard 1/4" *PLUS II*<sup>™</sup> and 1/4" RYB FlexFlow™ hoses on pages 21-23.



# PLUS II<sup>™</sup> 3/8" "B" CHARGING HOSE

PLUS II<sup>™</sup> features in a larger volume hose for fast, high vacuum or charging.

- 3000 psi (207 bar) minimum burst, 600 psi (41 bar) maximum working pressure
- Operating temperature -20° to 180°F (-28.8° to 82.2°C)
- Minimum bend radius: 6" (152 mm)
- Large selection of fittings available
- Made in the USA

#### **Replacement parts**

UPC# Description

19011 3/8" Replacement gasket (10 pak)

		Common s	elections				Ot	ther selecti	ons	
		3/8" Str. fl. >	x 3/8" Str. fl.		3/8" fl. x	3/8" Str. fl. x 3/8" 45°			3/8" Str. fl.	1/4" Str. fl.
Length	Yell	ow	Blue	Red	FlexFlow	Yellow	Blue Red		x 3/8" 90°	x 1/4" 45°
36"	14536	B36	27836	28036	26236	18136	28236	28436	20036	20436
48"	14548	B48	27848	28048	26248	18148	28248	28448	20048	20448
60"	14560	B60	27860	28060	26260	18160	28260	28460	20060	20460
72"	14572	B72	27872	28072	26272	18172	28272	28472	20072	20472
96"	14596	B96	27896	28096	26296	18196	28296	28496	20096	20496
10'	14610	B120	27910	28110	26310	18210	28310	28510	20110	20510
12'	14612	B144	27912	28112	26312	18212	28312	28512	20112	20512
25'	14625	B300	27925	28125	26325	18225	28325	28525	20125	20525
50'	14650	B600	27950	28150	26350	18250	28350	28550	20150	20550
75'	14675	B900	27975	28175	26375	18275	28375	28575	20175	20575
100'	14699	B1200	27999	28199	26399	18299	28399	28599	20199	20599



### PLUS II<sup>™</sup> 1/4<sup>™</sup> HEAVY DUTY CHARGING HOSE

Heavy duty construction for substantially increased service life.

- Flexibility for all-weather easy handling
- Pulls 75 micron vacuum or better on 36" hose
- 4000 psi (276 bar) minimum burst, 800 psi (55 bar) maximum working pressure
- Operating temperature -22° to 176°F (- 30° to 80°C)
- Minimum bend radius: 6" (152 mm)
- Made in the USA

Replace	ement parts
UPC#	Description
19020	Replacement gasket (10 pak)
19302	"Adjust-a-Valve" opener (10 pak)

		Cor	nmon selections			Other se	elections	
Length	th HCA hose Str. x angle		Hose with FlexFlow <sup>™</sup>	Hose with ball valve	HCL hos	e Str. x 90°	HCS hos	e Str. x Str.
12"	15012	HCA-12"	-	-	15212	HCL-12"	15412	HCS-12"
24"	15024	HCA-24"	-	-	15224	HCL-24"	15424	HCS-24"
36"	15036	HCA-36"	25836	29836	15236	HCL-36"	15436	HCS-36"
48"	15048	HCA-48"	25848	29848	15248	HCL-48"	15448	HCS-48"
60"	15060	HCA-60"	25860	29860	15260	HCL-60"	15460	HCS-60"
72"	15072	HCA-72"	25872	29872	15272	HCL-72"	15472	HCS-72"
96"	15096	HCA-96"	25896	29896	15296	HCL-96"	15496	HCS-96"
10'	15110	HCA-120"	25910	29910				
12'	15112	HCA-144"	25912	29912				
25'	15125	HCA-300"	25925	29925	Blac	k only. Longei	r lengths ava	ailable.
50'	15150	HCA-600"	25950	29950		Please	specify.	
75'	15175	HCA-900"	25975	29975				
100'	15199	HCA-1200"	25999	29999				

**RECOVERY** MACHINES

HOSE ADAPTERS, VALVES AND PARTS

CHARGING Systems

WIRELESS AND ELECTRONIC INSTRUMENTS

> HEATING INSTRUMENTS

LEAK MONITORS AND DETECTORS

# PLUS II<sup>™</sup> 3/8" HEAVY DUTY COMBINATION CHARGING/VACUUM HOSE

Pulls a vacuum much faster than the 1/4" hose.

- Operating temperature -22° to 176°F (- 30° to 80°C)
- 3000 psi (207 bar) minimum burst, 600 psi (41 bar) maximum working pressure
- Minimum bend radius: 8" (203 mm)
- Made in the USA

# Replacement parts UPC# Description 19020 1/4" Replacement gasket (10 pak) 19011 3/8" Replacement gasket (10 pak) 19302 "Adjust-a-Valve" opener (10 pak)



VACUUM PUMP

**SYSTEMS** 

HOSE ADAPTERS, VALVES AND PARTS

CHARGING SYSTEMS

GAUGES

19302	"Adjust-a-	Valve" opene	r (10 pak)					
	Com	mon select	tions	Other selections				
Length		Str. fl. Str. fl.	3/8" Str. fl. x FlexFlow™	3/8" fl. x 3/8" 45°	3/8" fl. x 3/8" 90°	3/8" fl. x 1/4" 45°	1/4" fl. x 1/4" 45°	
36"	15636	BC-36"	26036	19636	19836	16236 BCA-36"	20236	
48"	15648	BC-48"	26048	19648	19848	16248 BCA-48"	20248	
60"	15660	BC-60"	26060	19660	19860	16260 BCA-60"	20260	
72"	15672	BC-72"	26072	19672	19872	16272 BCA-72"	20272	
96"	15696	BC-96"	26096	19696	19896	16296 BCA-96"	20296	
10'	15710	BC-120"	26110	19710	19910		20310	
12'	15712	BC-144"	26112	19712	19912	Longer lengths	20312	
25'	15725	BC-300"	26125	19725	19925	available. Please	20325	
50'	15750	BC-600"	26150	19750	19950	specify. Longer than 8' not recommended	20350	
75'	15775	BC-900"	26175	19775	19975	for evacuation.	20375	
100'	15799	BC-1200"	26199	19799	19999	ior evacuation.	20399	

### PLUS II<sup>™</sup> 1/2" AND 5/8" HEAVY DUTY COMBINATION CHARGING/ VACUUM HOSE

Heavy duty construction with *PLUS II*<sup>™</sup> barrier technology reduces permeation and vacuum loss. Large I.D. reduces vacuum time substantially over 1/4" or 3/8" hose.

- Pull a more complete vacuum
- Faster refrigerant transfer
- · Faster charging on large systems
- 3000 psi (207 bar) minimum burst, 600 psi (41 bar) maximum working pressure
- Operating temperature -22° to 176°F (-30° to 80°C)
- Other fittings available on request
- Minimum bend radius: 10" (254 mm)
- Made in the USA



Replace	Replacement parts					
UPC#	Description					
19015	1/2" and 5/8" Replacement gaskets					
19020	1/4" Replacement gasket (10 pak)					
19011	3/8" Replacement gasket (10 pak)					
19302	"Adjust-a-Valve" opener (10 pak)					

	Comn	non select	ions		Other selections					
Length			"D" 5, x 5/8	/8" fl. 8" fl.	"CA" 1/4" angle end x 1/2" fl.		"DA" 1/4" angle end x 5/8" fl.		1/2" fl. x 3/8" fl.	3/8" fl. x 3/8" fl.
36"	15836	C-36"	16036	D-36"	16436	CA-36	16636	DA-36	19236	20636
48"	15848	C-48"	16048	D-48"	16448	CA-48	16648	DA-48	19248	20648
60"	15860	C-60"	16060	D-60"	16460	CA-60	16660	DA-60	19260	20660
72"	15872	C-72"	16072	D-72"	16472	CA-72	16672	DA-72	19272	20672
96"	15896	C-96"	16096	D-96"	16496	CA-96	16696	DA-96	19296	20696
10'	15910	C-120"	16110	D-120"					19310	20710
12'	15912	C-144"	16112	D-144"		36" hose will pull to 25 microns and lower. Hoses longer than 8' not recommended for evacuation.			19312	20712
25'	15925	C-300"	16125	D-300"					19325	20725
50'	15950	C-600"	16150	D-600"	recol	mmended	for evacua	tion.	19350	20750

Black only. Longer lengths available. Specify type, length and fitting combination.

INSTRUMENTS

### PLUS II<sup>™</sup> 3/4" HEAVY DUTY CHARGING HOSE



Large 3/4" I.D. designed to save time in charging or evacuation of centrifugals and other large systems.

- Constructed for heavy duty use with most refrigerants
- 3000 psi (206 bar) minimum burst, 600 psi (41 bar) maximum working pressure
- Available with steel 3/4" Female, 3/4" Male flares, 3/4" Male pipe or hex fittings
- Operating temperature -20° to 200°F (-28.8° to 93.3°C)
- Minimum bend radius: 12" (305 mm)
- Not for use with NH<sub>3</sub>

Length	3/4" 3/4" "O" rin	fl. –	3/4" hex x 3/4" hex copper gasket seal
12"	18412	E-12"	20812
24"	18424	E-24"	20824
36"	18436	E-36"	20836
48"	18448	E-48"	20848
60"	18460	E-60"	20860
72"	18472	E-72"	20872
96"	18496	E-96"	20896
10'	18510	E-120"	20910
12'	18512	E-144"	20912
25'	18525	E-300"	20925
50'	18550	E-600"	20950
Replace	ement pa	arts	

#### Replacement parts

UPC#	Description
19012	3/4" "O" ring
59655	3/4" Copper gasket

#### AUTOMOTIVE MANIFOLD HOSES FOR R-134A SYSTEMS



These 1/4" hoses combine PLUS II<sup>™</sup> hose with 1/2" Acme fittings to meet SAE requirements. You get PLUS II<sup>™</sup> double barrier protection in a hose manufactured specifically for automotive applications. Fitting threads are 1/2" Acme Female and 14 mm Male fittings.

Color	Yellow	Blue	Red	3 pak
Length	SealRight Straight x 45° Acme	1/2" fe. Acme x 14 mm Male	1/2" fe. Acme x 14 mm Male	
60"	27460	27260	27660	27102
72"	27472	27272	27672	27101
96"	27496	27296	27696	27104
10'	27510	27310	27710	27103



### AUTOMOTIVE CHARGING MANIFOLD AND HOSES FOR 1234YF SYSTEMS

Charging manifold and hoses designed specifically for 1234yf. Manifold body made of lightweight forged aluminum alloy for handling ease and the durability and reliability required for repeated use. Hoses SAE J2788 approved.

Color	Yellow	Blue	Red		
Length	3/16" hose (12 mm barb x 45 $^{\circ}$ QC)	3/16" hose (12 mn	n x 12 mm barb)		
36"	17803	17823	17863		
48"	17804	17824	17864		
60"	17805	17825	17865		
72"	17806	17826	17866		
96"	17808	17828	17868		
120"	17810	17830	17870		
144"	17812	17832	17872		
180"	17815	17835	17875		
1234yf Test & Charging Manifold					
49849	TITAN 2-Valve Manifold with 72 PLUS IIT	SAF BYB hoses with c	ouplers B/B dauges		

bar/psi/kPa, R1234yf, °F

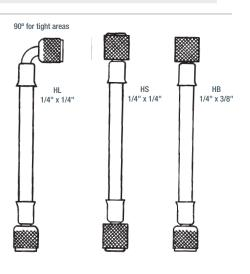
# SPECIAL 1/4" *PLUS II*<sup>™</sup> CHARGING HOSES

YELLOW JACKET 1/4" yellow charging hoses with special fittings include straight, 3/8" and 90° fittings. Red and blue hoses also available.

1/4" fl. x	1/4" 90° fl.	1/4" fl. x	: 1/4" fl.	1/4" fl. x	3/8" fl.
12036	HL36	13036	HS36	14036	HB36
12048	HL48	13048	HS48	14048	HB48
12060	HL60	13060	HS60	14060	HB60
12072	HL72	13072	HS72	14072	HB72
	12036 12048 12060	12048 HL48 12060 HL60	12036         HL36         13036           12048         HL48         13048           12060         HL60         13060	12036         HL36         13036         HS36           12048         HL48         13048         HS48           12060         HL60         13060         HS60	12036         HL36         13036         HS36         14036           12048         HL48         13048         HS48         14048           12060         HL60         13060         HS60         14060

Longer lengths available. Please specify

Replacement parts				
UPC#	Description/Quantity			
19010	1/4" Gasket (6 pak) and valve depressor (3 pak)			
19020	Replacement gasket (10 pak)			
19302	"Adjust-a-Valve" opener (10 pak)			



**CHARGING SYSTEMS** 

WIRELESS AND

ELECTRONIC

HEATING

LEAK MONITORS AND DETECTORS

26

VACUUM PUMP SYSTEMS

HOSE ADAPTERS, VALVES AND PARTS

CHARGING SYSTEMS

GAUGES

WIRELESS AND ELECTRONIC INSTRUMENTS

> HEATING INSTRUMENTS

LEAK MONITORS AND DETECTORS

**SYSTEM TOOLS** 

# **HOSE COMPARISON CHART**

1/4" Flexible hoses	3/8" Flexible hoses	1/2" and 5/8" Flexible hoses
Easily connects to 1/4" Male flare access fitting on system	Evacuates and charges faster than 1/4" hose	Evacuates and charges faster than 1/4" hose
		Allows you to pull a deeper vacuum
		More efficient job of removing moisture and contaminants from the system
<i>PLUS II</i> <sup>™</sup> 1/4" Charging hose (SealRight, <sup>™</sup> FlexFlow and ball valve ends)	PLUS II <sup>™</sup> 3/8" Charging hose	<i>PLUS II</i> <sup>™</sup> 1/2" and 5/8" Charging hose
Adjust-a-Valve™ valve core depressor easily opens all out-of-tolerance Schrader valves (SealRight hoses offer different technology)	PLUS II <sup>TM</sup> hoses with double barrier protection	PLUS II <sup>™</sup> hoses with double barrier protection
PLUS II <sup>™</sup> hoses offer double barrier protection		Large I.D. reduces vacuum time substantially over 1/4" or 3/8" hose
Nylon layer for permeation, braid for strength, and outer cover for protection Fully UL recognized assemblies (File SA9737)		Faster refrigerant transfer and faster charging on large systems
		Wide selection of fittings are available
Temp: -20° to 180°F (-28.8° to 82.2°C)	Temp: -20° to 180°F (-28.8° to 82.2°C)	Temp: -22° to 176°F (-30° to 80°C)
Burst: 4000 psi (276 bar) minimum	Burst: 3000 psi (207 bar) minimum	Burst: 3000 psi (207 bar) minimum
<b>Working:</b> 800 psi (55 bar) maximum	<b>Working:</b> 600 psi (41 bar) maximum	Working: 600 psi (41 bar) maximum
Safety factor: 5 to 1	Safety factor: 5 to 1	Safety factor: 5 to 1
Available lengths: 12 inches to 100 feet	Available lengths: 12 inches to 100 feet	Available lengths: 12 inches to 100 feet



#### The "**Adjust-a-Valve**" valve core depressor easily opens out-of-tolerance Schrader valves. Simply adjust height with needle nose pliers. Designed for repeat usage; replacement is convenient.

#### Inspect your hoses on a regular basis.

Since 1964, YELLOW JACKET 1/4" charging hoses have "year of manufacture" coded or listed on the rim of the nut. Prior to 2006, a series of I's, X's, O's, A's, B's or C's indicated the year. Since mid-2006, the actual year of manufacture has been used. *If your hoses are more than five years old, we recommend that you replace them.* 

Fittings available <i>PLUS II</i> <sup>™</sup> hoses			
Туре	Str.	45°	90°
1/8" Female flare			
3/16" Female flare			
1/4" Female flare			
1/4" Female SealRight™			
3/8" Female flare			
5/16" Female flare			
1/4" Male flare			
1/8" NPT Male			
1/4" NPT Male			
1/2" Female Acme			
14 mm Male			
Not all hose and fitting combinations are listed in this catalog. As	k for specifics		

6	1964	4 BBBB	1997
1	1970	3 BBB	1998
6	1971	2 BB	1999
11	1976	1 B	2000
6 XXXXXX	1977	6 CCCCCC	2001
1 X	1982	5 CCCCC	2002
6 000000	1983	4 CCCC	2003
10	1988	3 CCC	2004
6 AAAAAA	1989	2 CC	2005
1 A	1994	1 C or 2006	2006
6 BBBBBB	1995	2007	2007
5 BBBBB	1996	All after 2007 are stamped w	ith year of mfg.

Ounces of liquid held per foot of hose at 80° F							
Hose type	R-12	R-22	R-134a	R-404A	R-407C	R-410A	R-502
1/4" <i>PLUS II</i> ™	0.36	0.33	0.33	0.29	0.31	0.29	0.33
1/4" Heavy duty	0.34	0.31	0.32	0.27	0.30	0.28	0.32
3/8" <i>PLUS II</i> ™	0.85	0.77	0.78	0.67	0.73	0.68	0.78
3/8" Heavy duty	0.85	0.77	0.78	0.67	0.73	0.68	0.78
1/2" Heavy duty	1.85	1.68	1.70	1.47	1.60	1.49	1.71
3/4" Heavy duty	3.89	3.53	3.58	3.09	3.37	3.13	3.60

### **AMMONIA CHARGING HOSE**



Designed with steel quick couplers at both ends. Features include:

- Regular CH20 gaskets for 1/4" hoses (19010, 19020).
   CH11 gaskets for 3/8" hoses (19011)
- 1/4" and 3/8" 2500 psi (172 bar) minimum burst, 500 psi (34 bar) maximum working pressure
- 1/4" operating temperature -20° to 176°F (-28.8° to 80°C) and minimum bend radius: 6" (152 mm)
- 3/8" operating temperature -22° to 176°F (-30° to 80°C) and minimum bend radius: 8" (203 mm)
- Made in the USA

1/4"	4" Str. fl. x 1/4" 45°			3/8" Str. fl. both ends		
UPC#	Part#	Length		UPC#	Part#	
16848	NHA-48"	4	8"	19448	NBC-48"	
16872	NHA-72"	7	2"	19472	NBC-72"	
16896	NHA-96"	9	6"	19496	NBC-96"	
16910	NHA-120"	1	0'	19510	NBC-120"	
16912	NHA-144"	12'		19512	NBC-144"	
Steel ha	If union ammonia fittings					
UPC#	Description					
16801	1/4" Male fl. x 1/4" NPT Male Str.					
16802	1/4" Male fl. x 1/4	" NPT N	lale 90°			

16803	3/8" Male fl. x 1/4	I" NPT Male

NH3 manifold on page 46.

# **CYLINDER VALVE HOSES** With finger tight drum fitting

Designed for finger tight operation on 125 lb. and 145 lb. refrigerant cylinders. Gaskets seal without wrenches.

FUEL OIL	ASSEMBLY	HOSES
----------	----------	-------

Reinforced hose designed for quick pump to nozzle connection and oil burner connections.

- Flexible to absorb vibration and swelling while providing positive cut-off
- 4000 psi (276 bar) minimum burst and 800 psi (55 bar) maximum working pressure
- Operating temperature -20° to 180°F (-28.8° to 82.2°C)
- Minimum bend radius: 6" (152 mm)
- Made in the USA

UPC#	Length	Description
78041	12"	3/16" Female flare x 3/16" Female flare Pump to nozzle connector
78042	12"	1/4" Female flare x 1/4" Female flare Pump to nozzle connector
78112	12"	1/8" NPT Female swivel x 1/8" NPT Male Pump to nozzle connector or gauge to pump
78043	18"	3/16" Female flare x 3/16" Female flare Pump to nozzle connector
78044	18"	1/4" Female flare x 1/4" Female flare Pump to nozzle connector

Longer lengths available.

## **OIL PUMP VIBRATION ELIMINATOR**

Reinforced rubber hose helps eliminate noise and vibration when installed in a heating system.

- 3000 psi (207 bar) minimum burst, 600 psi (41 bar) maximum working pressure
- Operating temperature -20° to 180°F (-28.8° to 82.2°C)
- Minimum bend radius: 6" (152 mm)

	=:	
UPC#	Length	Description
78012	12"	3/8" Male flare x 1/4" NPT Male oil burner connector

	UPC#	Description
	19020	Replacement gasket for 1/4" and 1/2" Acme hose (10 pak)
	18001	Cylinder gasket (10 pak)
i i i i i i i i i i i i i i i i i i i	Use cylinder valve	e adapters only. See page 33.

UPC#	L.	Part#	Туре	Fittings	Burst pressure	Working pressure	Operating temp.	Min. bend radius
18612	12"	CVX-12	1/4" Heavy duty	1/4" Male flare x 3/4" NPS	4000 psi (276 bar)	800 psi (55 bar)	-22 to 176 (-30° to 80°C)	6" (152 mm)
18912	12"	CVY-12	3/8" Heavy duty	3/8" Male flare x 3/4" NPS	3000 psi (207 bar)	600 psi (41 bar)	-22 to 176 (-30° to 80°C)	8" (203 mm)
18072	72"	CVH-72	1/4" Original	1/4" Female flare x 3/4" NPS	2500 psi (172 bar)	500 psi (34 bar)	-20 to 180 (-28.8° to 82.2°C)	6" (152 mm)
18372	72"	CVB-72	3/8" Standard	3/8" Female flare x 3/4" NPS	3000 psi (207 bar)	600 psi (41 bar)	-20 to 200 (-28.8° to 93.3°C)	6" (152 mm)



**RECOVERY** MACHINES

**CHARGING** SYSTEMS

GAUGES

WIRELESS AND

ELECTRONIC

HEATING

#### **HIGH PRESSURE CONTROL HOSE** For HFC, HCFC and CFC refrigerants



The YELLOW JACKET<sup>®</sup> pressure control hose is constructed of a thermoplastic polymer inner tube and cover. This new material eliminates the vibration problems that are present in copper capillary tube installations.

The higher temperature ratings of this thermoplastic to 266° F eliminate the failures caused by maximum load conditions on rubber type pressure control hoses.

Between the inner tube and the cover, the hose is reinforced with a polyester braid of high tensile strength with high modulus, giving it the ability to withstand higher pressures.

Available in any combination of 1/4" or 3/8" brass SAE flare straight or 90° angle fittings. Hex nuts are steel and finished with black zinc. Copper gaskets provide the best possible seal.

- Improved permeation characteristics. R-134a permeation tested at: 0.188 oz./ft./yr. 0.0118 lb./ft./yr 17.6 gr./m./yr.
- Results with other refrigerants will also show superior performance characteristics
- For use with most HFCs such as R-134a, R-404A, R-407A, R-407B, R-407C, R-410A and R-507, and HCFC such as R-22
- Usable oil types include polyol ester, alkylbenzene and mineral oils.

#### Specifications

I.D.: .156" (4.0 mm) O.D.: .325" (8.2 mm) Working pressure: 800 psi, 55 bar, 5.5 MPa Burst pressure: 4000 psi, 276 bar, 27.6 MPa Minimum temperature: -49° F (-44° C) Maximum temperature: 266° F (130° C) Minimum bend radius: 4" (102 mm)

Length*	UPC#				
(assembly)	1/4" Str. x Str.	1/4" Str. x 90°	1/4" 90° x 90°	3/8" Str. x Str.	3/8" Str. x 90°
12"	78612	78712	78812	78912	79112
18"	78618	78718	78818	78918	79118
24"	78624	78724	78824	78924	79124
30"	78630	78730	78830	78930	79130
36"	78636	78736	78836	78936	79136
48"	78648	78748	78848	78948	79148
60"	78660	78760	78860	78960	79160
72"	78672	78772	78872	78972	79172
96"	78696	78796			

\* Special lengths are readily available.



Temperature/pressure

correction

68°F – 1.00 200°F – .86

300°F - .80

400°F - 78

500°F – .77

800°F - .76

900°F - .74

1000°F - .70

# **STAINLESS STEEL HOSE SPECIFICATIONS**

RECOVERY

YELLOW JACKET stainless steel assemblies are 300 series corrugated hose and braid for applications where temperature and pressure could be a problem.

With stainless steel braid wrapping a stainless steel core, all hoses on this page prevent permeation and moisture infusion. Use with all standard refrigeration oils and refrigerants, as well as the new alternative oils and refrigerants including R-123.

Applications: vacuum and charging, vibration isolation, movable components and permanent application. Not for use with NH<sub>3</sub>.

Standard and custom length assemblies are made to order. Minimum length 12."

#### **QUICK COUPLER ASSEMBLY** For vacuum and charging

Oversized to increase flow and speed evacuation. Pull 25 microns and better on 36" length.

- Brass quick coupler
- Standard 45° angle at one end on 1/4" and 3/8" (90° available)
- Straight fittings only on 1/2", 5/8" and 3/4"
- Made in the USA

ion.	

Max psi

working\*

1275 (88 bar)

1000 (69 bar)

1000 (69 bar)

725 (50 bar)

700 (48 bar)

550 (38 bar)

\* PSI at 68°F with a 4-to-1 safety factor. Core is T-321 SS with 300 Series SS braid.

Size

1/4"

3/8"

1/2," 5/8"

3/4," 7/8"

1," 1-1/8"

1-1/4," 1-3/8"

Length	Str. x 45° 1/4" I.D.	Str. x 45° 3/8" I.D.	Str. x Str. 1/2" I.D.	Str. x Str. 5/8" I.D.	Str. x Str. 3/4" I.D.
36"	81636	81736	81836	81936	82036
48"	81648	81748	81848	81948	82048
60"	81660	81760	81860	81960	82060

#### **SWEAT FITTING ASSEMBLY**



	male t fitting		lale t fitting	
86136	1/4" x 36"	85136	1/4" x 36"	
86236	3/8" x 36"	85236	3/8" x 36"	
86336	1/2" x 36"	85336	1/2" x 36"	
86436	5/8" x 36"	85436	5/8" x 36"	
86536	3/4" x 36"	85536	3/4" x 36"	
86636	7/8" x 36"	85636	7/8" x 36"	
86736	1-1/8" x 36"	85736	1-1/8" x 36"	
86836	1-3/8" x 36"	85836	1-3/8" x 36"	
Manufactured with straight, copper				

sweat ends.

- Male sweat to fit inside mating tube
- Female sweat to fit outside mating tube
- Made in the USA

#### **GET MAXIMUM BENEFIT FROM YOUR YELLOW JACKET METAL HOSES**

Keep your hoses on the job longer and the YELLOW JACKET warranty in effect by avoiding sharp bending and twisting that causes early failure. The warranty does not cover fatigue failure. Replace gaskets in quick couplers as needed to ensure a proper sealing. **FLARE ASSEMBLY** For display cases, etc.

Stainless steel hose specifications

Permanent

bend radius

1"

1-1/4"

1-1/2"

2"

2-3/4"

3-1/4

Flexing

bend radius

5.5"

6.5"

8.5'

10"

11.5

13'




Stainless steel assemblies are made with a combination of Male and Female flares. Custom assemblies can be made.

Fl. size	Male fl.	Male fl.	Fe. fl.
x length	x Male fl.	x Fe. fl.	x Fe. fl.
1/4" x 36"	82136	83136	84136
1/4" x 48"	82148	83148	84148
3/8" x 36"	82236	83236	84236
3/8" x 48"	82248	83248	84248
1/2" x 36"	82336	83336	84336
1/2" x 48"	82348	83348	84348
5/8" x 36"	82436	83436	84436
5/8" x 48"	82448	83448	84448
3/4" x 36"	82536	83536	84536
3/4" x 48"	82548	83548	84548

NOTE: Stainless steel hoses are made-to-order and cannot be returned.

NOTE: Custom lengths are available for all stainless steel hose assemblies on this page.

# HOSE ADAPTERS, VALVES AND PARTS



#### **1/4" 4-IN-1 BALL VALVE TOOL** For vacuum, charge, cores and recovery



#### **5/16" 4-IN-1 BALL VALVE TOOL** For R-410A systems with 5/16" access ports



Similar to the 1/4" 4-in-1 core tool but with 5/16" flare fittings. For use with R-410A systems and mini splits with larger 5/16" service ports.

UPC#	Description
18985	5/16" Vacuum/charge valve with side port
18981	5/16" Vacuum/charge valve without side port
18987	5/16" Grappler rod/nut assembly
18988	5/16" Rethread accessory
18989	5/16" Schrader remover
18984	Seal kit includes core, cap, 4 "O" rings, gaskets
19173	5/16" Quick coupler x 1/4" MFL Schr
19305	Schrader cores (10 pak)

Remove and replace Schrader cores without losing charge.

- Extra 1/4" side port on 18975 to attach electronic micron vacuum gauge right at system for greater accuracy or to add refrigerant
- Evacuate and charge through an unrestricted line for increased speed and higher vacuum
- Core removal allows recovery unit to work at maximum efficiency, speeding the recovery process

UPC#	Description
18975	Vacuum/charge valve with side port
18971	Vacuum/charge valve without side port
18980	Accessory set - 2 piece
18978	Schrader rethreading accessory
18979	Broken Schrader remover accessory
18983	Quad rings (10 pak)
18997	Grappler rod/nut assembly
18973	Gasket for 18975 (5 pak)
18974	Seal kit includes core, cap, 4 "O" rings, gasket
19305	Schrader cores (10 pak)

# **COMPACT BALL VALVES** 1/4" and 5/16"



Compact ball valves feature full flow for charging and recovery. Metal valve handle.

- 1/4" ball valves are UL recognized to 4000 psi (276 bar) minimum burst, 800 psi (55 bar) maximum working pressure
- 5/16" for R-410A applications where 5/16" system ports are used
- 5/16" are UL recognized to 4000 psi (276 bar) minimum burst, 800 psi (55 bar) maximum working pressure

UPC#	Description
93844	1/4" Compact ball valve - straight
93843	1/4" Compact ball valve - 45°
93842	1/4" Compact ball valves – 45° (3 pak)
93825	5/16" Compact ball valve for 5/16" Female flare x 1/4" Male flare-45°
93826	5/16" Compact ball valve for 1/4" Female flare x 5/16" Male flare
93827	5/16" Compact ball valve for 5/16" Female flare x 5/16" Male flare

#### FULL CONTROL BALL VALVES FOR VACUUM/CHARGING



When building your own charging/vacuum system, these straight flow-through valves connect hoses and provide full-flow capacity.

- No angles to cause restrictions and pressure drops
- Handle position shows when the valve is opened or securely closed

Use gaskets on page 35.

	M. fl. x M. fl.	M. fl. x 1/4" FPT	M. fl. x Fe. fl.	Gaskets
1/4" SAE*	93834	93833	93844	19020
5/16" SAE	-	-	93827	19020
3/8" SAE*	93836	93832	93846	19011
1/2" SAE	93838	-	93848	19015
1/2" Acme*	93830	93831	93840	19020
19095		ment hand 3" and Acm		
19096		ment hand e valves (2		or all

\* UL Listed

**RECOVERY** MACHINES

VACUUM PUMP

SYSTEMS

**CHARGING HOSES** 

VACUUM AND

WIRELESS AND

ELECTRONIC

**INSTRUMENTS** 

LEAK MONITORS AND DETECTORS

HEATING



CHARGING SYSTEMS

GAUGES

INSTRUMENTS **VIRELESS ANI** ELECTRONIC

> INSTRUMENTS HEATING

# **GAS RETENTION VALVE**

- Valve controls refrigerant flow from access fitting
- Closes Schrader before disconnecting
- · Back seat valve feature to retain gas in hose when disconnecting
- 1/4" Female flare x 1/4" Male flare
- 500 psi working pressure
- Made in the USA

#### UPC# Description 18993 Core depressor valve

### VACUUM/CHARGE VALVE



1/4" vacuum/charge valve with or without side port. For faster vacuum/charging or removing/replacing Schrader cores.

UPC#	Description
18990	Vacuum/Charge valve with side port
19000	Vacuum/Charge valve
Replace	ement parts
18995	"O" ring set
18996	Shut-off stem
18997	Grappler rod/nut assembly

### **QUICK COUPLER-STYLE BRAZE-IN FITTINGS**



Braze-in brass fitting with replaceable soft seat. Quick coupler-style fittings are the same as supplied on metal hose.

UPC#	Description
19082	1/4" Str. Female fl. with CH20 gasket
19083	1/4" 45° Female fl. with CH20 gasket
19084	1/4" 90° Female fl. with CH20 gasket
19085	3/8" Str. Female fl. with quad ring
19086	3/8" 45° Female fl. with quad ring
19087	3/8" 90° Female fl. with quad ring
19088	1/2" Str. only Female with CH80 gasket
19086 19087	3/8" 45° Female fl. with quad ring 3/8" 90° Female fl. with quad ring

Use 19015 (CH80), 19020 (CH20) and 19026 (quad ring) seals.

# **VALVE CORE TOOL**



Self contained tool for guickly removing and replacing cores. Handle contains six cores.

UPC#	Description
19306	Valve core tool

### 125 AND 145 LB. **CYLINDER VALVE ADAPTER**



Finger tight adapters fit 125 and 145 lb. cylinders. Seal remains seated.

UPC#	Description
19105	3/4" NPS cylinder adapter with 1/4" Male flare
19106	3/4" NPS cylinder adapter with 3/8" Male flare
18001	Replacement gasket (10 pak)

### **VACUUM PUMP INTAKE ADAPTER**



Reducing adapter for pump intakes on SUPEREVAC<sup>™</sup> and other vacuum pumps.

UPC#	Description
19130	3/8" Fe. fl. x 1/4" M. fl. adapter
19131	1/2" Fe. fl. x 3/8" M. fl. adapter
19132	1/2" Fe. fl. x 1/4" M. fl. adapter
19160	1/2" Fe. fl. x 1/2" M. Acme adapter
19133	3/8" Fe. fl. x 1/2" M. fl. adapter

# VACUUM PUMP ADAPTER



Convert a 3/8" or 1/2" vacuum pump intake into 1/4" and 1/2" Acme R-134a compatible fittings.

UPC#	Description
36018	1/2" Pump adapter with 1/4" flare and 1/2" Acme Male fittings
36019	3/8" Pump adapter with 1/4" flare and 1/2" Acme Male fittings

#### Manifold particulate filters trap particles before they damage valve seats or pass into recovery equipment. Screens are

**MODIFIED NEEDLE VALVE** 

In-line control

UPC#

69670

MANIFOLD

Description

**PARTICULATE FILTER** 

Needle type bleed valve 1/4" flare

replaceable and cleanable.

UPC#	Description
41119	1/4" Manifold particulate filter
41120	3/8" Manifold particulate filter
41121	1/2" Manifold particulate filter
41122	Replacement filter screen (5 pak)

# ADD-A-HOSE COUPLER



Add-a-hose couplers easily connect hoses to the length desired.

UPC#	Description	UPC#	Description
19143	3/16" Male flare	19150	5/8" Male flare
19144	1/4" Male flare	19152	3/4" Male flare
19146	3/8" Male flare	19142	1/2" Acme
19148	1/2" Male flare	-	-



VACUUM PUMP SYSTEMS

VACUUM AND CHARGING HOSES

**CHARGING** SYSTEMS

WIRELESS AND

ELECTRONIC

**INSTRUMENTS** 

LEAK MONITORS AND DETECTORS

HEATING

# **QUICK COUPLERS** Expanded line



- Full size with deep knurling for easy handling
- CH14 "Adjust-a-Valve" opener in all 1/4" Female ends
- Acme conversion couplers are available for recovery tank threads and R-134a cylinder threads
- 5/16" Conversion couplers available
- Made in the USA

UPC#	Description
Straight	t quick couplers
19125	1/8" Female QC x 1/4" Male flare (Ford)
19120	3/16" Female QC x 1/4" Male flare (GM)
19101	1/4" Female QC x 1/4" Male flare
19102	1/4" Female QC x 3/8" Male flare
19111	1/4" Female QC Str. x 1/8" NPT Male
19116	1/4" Female QC Str. x 1/4" NPT Male
19103	3/8" Female QC x 3/8" Male flare
19104	3/8" Female QC x 1/4" Male flare
19115	1/2" Female QC x 3/8" Male flare
19114	3/8" Female QC x 1/2" Male flare

#### QUICK COUPLERS Schrader core in male end



UPC#	Description
90° Qui	ck couplers
19220	3/16" Female QC 90° x 1/4" Male flare
19201	1/4" Female QC 90° x 1/4" Male flare
19202	1/4" Female QC 90° x 3/8" Male flare
19203	3/8" Female QC 90° x 3/8" Male flare
19214	3/8" Female QC 90° x 1/2" Male flare
	quick couplers with
	djustable valve opener
19110	1/4" Female QC x 1/8" NPT Fe.
19118	1/4" Female QC Str. x 1/4" NPT Fe.
19210	1/4" Female QC 90° x 1/8" NPT Fe.
19218*	1/4" Female QC 90° x 1/4" NPT Fe.
	uick couplers with
	djustable valve opener
19121*	5/16" QC Str. x 1/4" Male flare
19121* 19221*	5/16" QC Str. x 1/4" Male flare 5/16" QC 90° x 1/4" Male flare
19121* 19221* 19122*	5/16" QC Str. x 1/4" Male flare 5/16" QC 90° x 1/4" Male flare 1/4" QC Str. x 5/16" Male flare
19121* 19221* 19122* 19222*	5/16" QC Str. x 1/4" Male flare 5/16" QC 90° x 1/4" Male flare 1/4" QC Str. x 5/16" Male flare 1/4" QC 90° x 5/16" Male flare
19121* 19221* 19122* 19222*	5/16" QC Str. x 1/4" Male flare 5/16" QC 90° x 1/4" Male flare 1/4" QC Str. x 5/16" Male flare
19121* 19221* 19122* 19222*	5/16" QC Str. x 1/4" Male flare 5/16" QC 90° x 1/4" Male flare 1/4" QC Str. x 5/16" Male flare 1/4" QC 90° x 5/16" Male flare 1/2" couplers – auto straight 1/4" Female QC x 1/2" Acme Male
19121* 19221* 19122* 19222* ACME 1	5/16" QC Str. x 1/4" Male flare 5/16" QC 90° x 1/4" Male flare 1/4" QC Str. x 5/16" Male flare 1/4" QC 90° x 5/16" Male flare 1/2" couplers – auto straight
19121* 19221* 19122* 19222* ACME 1 19161	5/16" QC Str. x 1/4" Male flare 5/16" QC 90° x 1/4" Male flare 1/4" QC Str. x 5/16" Male flare 1/4" QC 90° x 5/16" Male flare 1/4" <b>couplers – auto straight</b> 1/4" Female QC x 1/2" Acme Male 1/4" Female hex x 1/2" Acme Male
19121* 19221* 19122* 19222* ACME 1 19161 19162	5/16" QC Str. x 1/4" Male flare 5/16" QC 90° x 1/4" Male flare 1/4" QC Str. x 5/16" Male flare 1/4" QC 90° x 5/16" Male flare 1/4" <b>couplers – auto straight</b> 1/4" Female QC x 1/2" Acme Male 1/4" Female hex x 1/2" Acme Male for permanent applications
19121* 19221* 19122* <b>ACME 1</b> 19161 19162 19166	5/16" QC Str. x 1/4" Male flare 5/16" QC 90° x 1/4" Male flare 1/4" QC Str. x 5/16" Male flare 1/4" QC 90° x 5/16" Male flare 1/4" Couplers – auto straight 1/4" Female QC x 1/2" Acme Male 1/4" Female hex x 1/2" Acme Male for permanent applications 1/2" Acme Male x 1/2" Acme Female
19121* 19221* 19122* <b>ACME 1</b> 19161 19162 19166 19165	5/16" QC Str. x 1/4" Male flare 5/16" QC 90° x 1/4" Male flare 1/4" QC Str. x 5/16" Male flare 1/4" QC 90° x 5/16" Male flare 1/4" <b>couplers – auto straight</b> 1/4" Female QC x 1/2" Acme Male 1/4" Female hex x 1/2" Acme Male for permanent applications 1/2" Acme Male x 1/2" Acme Female 1/2" Acme Female x 1/4" Male flare

- All couplers have Schrader valve cores in Male flare end
- Female coupler end has deep knurling for easy handling
- Patented CH14 "Adjust-a-Valve" opener in all 1/4" Female ends
- Made in the USA

#### UPC# Description

Straight quick couplers 19171 1/4" Female QC x 1/4" Male flare

19172 3/8" Female QC x 1/4" Male flare

#### 90° Bend quick couplers

 19191
 1/4" Female QC x 1/4" Male flare

 19192
 3/8" Female QC x 1/4" Male flare

#### 45° R-410A couplers

 19173
 5/16" Female QC x 1/4" Male flare

 19174
 1/4" Female QC x 5/16" Male flare

 19175
 5/16" Female QC x 5/16" Male flare

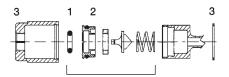
#### SealRight<sup>™</sup> QUICK COUPLERS



SealRight fittings automatically and immediately trap refrigerant in the hose when disconnected, helping meet nonventing regulations and preventing finger burns. One-piece attaches quickly, saving up to 50 percent in time compared to 2-piece quick couplers.

- Works with or without Schrader core
- Gaskets resist deterioration from SealRight repair assembly components
- CFC, HCFC, HFC refrigerants and refrigerant oils. Field serviceable
- Made in the USA

UPC#	Description
19109	1/4" SealRight Str. x 1/4" Male flare
19208	1/4" SealRight 45° x 1/4" Male flare
19209	1/4" SealRight 90° x 1/4" Male flare
19100	Set of 19109 and 19209
19117	1/4" SealRight Str. x 3/8" Male flare
19217	1/4" SealRight 90° x 3/8" Male flare
19128	1/4" SealRight Str. x 1/8" NPT Female
19129	1/4" SealRight Str. x 1/4" NPT Female
19169	Acme 1/2" SealRight x 1/2" Acme
19163	Acme 1/2" SealRight x 1/4" Male flare

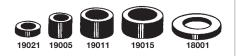


UPC#	Description
SealRight repair assembly components	
19037	"O" rings (10 pak) (1)
19038	Plug assembly with all seals (2)
19039	Nut and clip (3)
19040	Rebuild kit (4)
19041	Overhaul kit with all above parts
19045	Gasket set

## **SINGLE VALVES**



#### QUICK COUPLER GASKETS AND "O" RINGS



The only gaskets designed for optimum performance with YELLOW JACKET Charging Hoses. Works with all refrigerants. Manufactured to strict tolerances to resist blow out.

UPC#	Gasket/ Part	Quantity	Application
19020	CH20/10	10	1/4" Hose 5/16" Hose 1/2" Acme hose
19005	CH20/100	100	1/4" Hose
19011	CH11	10	3/8" Hose
19015	CH80	10	1/2"-5/8" Hose
19012	E hose	10	3/4" Hose
18001**		10	Cylinder valve
19021	1/8" Gasket	10	1/8" Coupler
19022		5	60667 Recovery pliers
19010	CH20 and CH14	6 3	1/4" Hose opener
UPC#	"O" ring	Quantity	Application
19026*	-	10	3/8" Quad ring
19034	-	10	"O" ring for 14 mm Male
19037	-	10	1/4" SealRight "O" ring
UPC#	Descrip	otion	
59651	1/4" Copp	er gaskets (1	0 pak)
59652	3/8" Copp	er gaskets (1	0 pak)
59653	1/2" Copp	er gaskets (1	0 pak)
59654	5/8" Copp	er gaskets (1	0 pak)

\* Gaskets for some metal hose sizes. Others use 19020 or 19011 gaskets. \*\*Flat washer.

#### PARTS KITS AND EMPTY BOXES



The **19003** complete kit includes the following gaskets, valve openers and SealRight parts in a 12 compartment case.

- Five 1/8" gaskets
- Five 1/8" valve openers
- One hundred 3/16"-1/4" gaskets
- Ten 1/4" Adjust-a-Valve openers
- Ten 1/4" flat valve openers
- Ten 3/8" gaskets
- Ten 1/2"-5/8" gaskets
- Ten cylinder valve flat gaskets
- Ten SealRight "O" rings
- Four SealRight plug and seal assemblies
- Four 1/4" SealRight nut and clip

UPC#	Description
19003	Complete kit
19004	11" x 6-3/4" x 3/4" Kit box with parts label
60178	11" x 6-3/4" x 3/4" 12 Compartments empty
60135	11" x 6-3/4" x 3/4" 18 Compartments empty

#### "ADJUST-A-VALVE™" OPENERS

· Individual manifolds for hi- and lo-sides of system

• Nylon seals with double "O" rings

Description

Hi-side manifold with gauge

1/4" Male flare with Schrader

Lo-side manifold with gauge and hook

Lo-side 1/4" valve for R-32 and R-410A

2 Port valve - 1/8" NPT Female x 1/4" Male flare

3 Port valve – 1/8" NPT Female x 2 1/4" Male flares 2 Port valve – 1/4" QC Female with CH14 depressor x

Made in the USA

UPC#

40317 40318

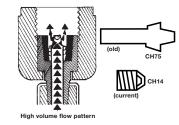
40315

40325

40350

40326

Individual valves are available in two or three port versions



The patented "Adjust-a-Valve" reaches out-of-tolerance Schrader valves in 1/4", 3/16" and 5/16" couplers. Simply rotate the opener with needle nose pliers to the desired height and when finished, rotate it back. "Adjust-a-Valve" for 1/4" and 5/16" hoses is the same.

UPC#	Description
19302	"Adjust-a-Valve" openers (10 pak)
19301	1/4" Valve openers (10 pak)
19304	1/8" Valve openers (10 pak)

## **GASKET REMOVER PICK**

Easily remove worn gaskets from hoses and replace with new gaskets. Sharp, angled pick is long enough to pull the gasket from deep inside the hose. Notch on the opposite end of the pick for placing the depressor inside the hose. Pick stores inside case along with five CH20 gaskets (included) for protection and safety.



UPC#	Description
19047	Gasket Remover Pick (Individual)
19048	Counter Display (12 pak)

35

#### **AUTOMOTIVE R-134a A/C COUPLERS** Premium with control valve

RECOVERY MACHINES

**CHARGING HOSES** VACUUM AND

**INSTRUMENTS** HEATING

**.EAK MONITORS** AND DETECTORS



Couplers interface with R-134a service ports. 14 mm Female thread or 1/4" Male flare available.

- Quick, easy connect/disconnect
- · Control valve for access to systems even at working pressures
- · Integral safety sleeve holds coupler securely to service port
- · Highest flow characteristics
- Low profile for tight applications

#### UPC# Description

41301	Chrome hi-side x 14 mm R-134a coupler
41302	Chrome lo-side x 14 mm R-134a coupler
41327	Hi-side x 3/8" Male fl., R-134a coupler
41328	Lo-side x 3/8" Male fl., R-134a coupler
41337	Hi-side x 1/4" Male fl., R-134a coupler
41338	Lo-side x 1/4" Male fl., R-134a coupler
41300	Replacement "O" rings (2 pak)
41300	Replacement "O" rings (2 pak)

**AUTOMOTIVE A/C FITTINGS COUPLERS** 

#### LIQUID CHARGING ADAPTER Convert liquid to saturated vapor



Liquid charging is recommended when charging blends into refrigeration and air conditioning systems. A liquid charging adapter is necessary for safe and fast liquid (saturated vapor) charging through the low pressure side of a system. The YELLOW JACKET liquid charging adapter connects to the cylinder valve or refrigerant tank.

#### **AUTOMOTIVE R-134a ECONOMY A/C COUPLERS**



A basic R-134a service coupler with no control valve. Snaps on for instant flow.

UPC#	Description
41318	Lo-side coupler with 1/4" flare
41317	Hi-side coupler with 1/4" flare
41305	Replacement "O" ring set (6 pak)

19166

- To protect the compressor, adapter orifice reduces liquid flow to a level below compressor capacity
- · Refrigerant flashes off into a saturated vapor to speed entry
- · Eliminates the time and work of heating cylinders

UPC#	Description
41123	1/4" Liquid charging adapter
41124	5/16" Liquid charging adapter
41132	Replacement "O" ring/orifice for 1/4" adapter
41138	Replacement "O" ring/orifice for 5/16" adapter

#### **AUTOMOTIVE 1234YF A/C COUPLERS**



• Meets	SAE J039
UPC#	Description
41441	1234yf hi-side coupler, 14mm
41442	1234yf lo-side coupler, 14mm



Adapter fittings designed to work with 1/2" Acme or 14 mm threads.

UPC#	Description
19157*	14 mm Male x 1/4" Male flare
19156*	14 mm Male x 3/8" Male flare
19161	1/2" Acme Male x 1/4" Female flare
19165	1/2" Acme Female x 1/4" Male flare
19158	1/2" Acme Female x 14 mm Male
19162	1/2" Acme Male x 1/4" Female flare hex
19168	1/2" Acme Female x 1/8" Male pipe
19169	1/2" Acme Male x 1/2" Acme SealRight
19163	1/2" Acme SealRight x 1/4" Male flare
19166	1/2" Acme Female x 1/2" Acme Male
40265	1/2" Acme Male x 1/8" NPT Male half union
19142	1/2" Acme union
19153*	1/2" Acme Female hex x 13 mm R-134a lo-side Male for A/C system

\* Not pictured

**SYSTEM TOOLS** 



HEATING INSTRUMENTS

YELLOW JACKET®

# **ManTooth<sup>®</sup> Wireless Digital P/T/V Gauge**

Simplify and automate measurements, save time, share data and reduce costs. Provides wireless connection to your smart device so you can test the system without losing refrigerant. Measure vacuum only or pressure, temperature and vacuum.



#### **MANTOOTH WIRELESS VACUUM GAUGE AND P/T GAUGE COMBINATION**



The YELLOW JACKET ManTooth-PTV (67023) shown above provides vacuum and high- and low-side P/T readings. This full set includes dual non-tethered pressure/temperature gauges, two wired temperature clamps, and one interchangeable vacuum gauge. The single ManTooth-PTV (67021) can be combined with an existing ManTooth P/T device (67001) for adding wireless vacuum capability and/or expanding it to a full system analysis tool. Simply update your ManTooth P/T app to version 2.0, connect to the 67020 hardware, and you're ready to go!

To enable mounting on 5/16" systems, add coupler 19221 (90°) or 19121 (straight).

#### Pressure/Temperature Specifications

#### **Product Features:**

- Interchangeable/removable vacuum gauge
- Easy-to-clean vacuum sensor
- Built-in Schrader cores for easy refrigerant charging
- Operates with and without hoses attached
- . Two year warranty

•

- High impact glass reinforced housing •
  - Rechargeable LiPo battery for long battery life
- Robust/rugged vacuum sensor •
- Integral magnet for mounting on framework
- Integrated rubber side grip for easy handling

#### **App Features:**

- Available in English, French, Spanish, Dutch, and German.
- Data logging to record and document values during servicing
- Improved connectivity and reconnect process if signal is lost •
- Ability to download logged data for graphing in Excel
- For iOS and Android devices
- Backwards compatible with existing ManTooth Devices (excluding vacuum gauge)

UPC#	Description
67020	ManTooth <sup>™</sup> -V (Vacuum only) with side grip
67021	ManTooth <sup>™</sup> -PTV Single with side grip
67023	ManTooth <sup>™</sup> -PTV Dual with side grip
UPC#	Replacement Parts
67030	Vacuum gauge
67012	USB Cord
67014	Carrying case
93394	Tether cap
19020	Hose gaskets (10 pak)
19121	Straight 5/16" Flare quick connect x 1/4" Male coupler
19221	90° 5/16" Flare quick connect x 1/4" Male coupler
19302	Valve depressor (10 pak)
19305	Schrader valve (10 pak)

Pressure Sensing Resolution       0.1 ptr, 1.1 bar, 1.47a, 0.001 MPa, 0.01 kg/cm2         Pressure Sensing Accuracy       0.5% of full scale at 25°C; 1% of full scale 55°F to 130°F; 2% of full scale -40°F to 248°F         Working Pressure       Tolerable pressure without internal damage 1000 psia         Burst Pressure       Tolerable pressure without internal damage 1000 psia         Temperature Display Resolution       0.1°F or °C         12 memorature Accuracy (Instrument)       Sensing element -40°F to 266°F (-40°C to 130°C); Max Cord temp: 176°F (80°C); Max Clamp Temp: 203°F (85°C)         10 metrature Display Resolution       0.1°F or °C         40.2°C (40.3°F)       Working Temperature Accuracy (Instrument)         Vorking Temperature       -4°F to 160°F (-20°C to 71°C) Limited by battery         Storage Temperature       -4°F to 160°F (-20°C to 71°C) Limited by battery         Vorking Tumidity       D-95% RH (non-condensing)         IP Class       IP 50         Bluetooth Range       (Class 1) or 30-40 ft. (Class 2) in most cases (varies depending on the Bluetooth capability of smart device used). Under perfect conditions (clear line of sight and low interference) communications can extend up to 300 feet.         Bluetooth Radio       Class 1 Bluetooth 2.1 Radio         Size and weight       6° long x 1.6° wide x 2.3° thick (15.3 x 4 x 5.8 cm); 0.5 lbs (225 grams)         Superheat and Subccol       Automatically calculated by the maximum and minimum	Pressure/ lemperature Specifications	S
BatteryRechargeable LiPo battery for 10+ hours continuous lifeVacuum SpecificationsCord LengthApproximately 33"Magnet Strength8 lbs. holding forceOperational Temperature Range10 – 122F 12 – 50CCalibrationCalibration standards traceable to NISTResolution.1 micron	Pressure Sensing Resolution Pressure Sensing Accuracy Working Pressure Proof Pressure Burst Pressure Temperature Sensor Range (Instrument) Temperature Display Resolution Temperature Accuracy (Instrument) Working Temperature Storage Temperature Storage Temperature Working Humidity IP Class Bluetooth Range Bluetooth Range Bluetooth Radio Size and weight Superheat and Subcool Max. and Min. Pressures Refrigerant Database Screenshot Feature Temperature Sensors Pressure Transducers System Attachment Pressure Zeroing	0.1 psi, 0.1 bar, 1 kPa, 0.001 MPa, 0.01 kg/cm <sup>2</sup> 0.5% of full scale at 25°C; 1% of full scale 55°F to 130°F; 2% of full scale -40°F to 248°F 0 – 700 psia (48.3 bar) Tolerable pressure without internal damage 1000 psia Tolerable pressure without loss of seal 1500 psia Sensing element: -40°F to 266°F (-40°C to 130°C); Max Cord temp: 176°F (80°C); Max Clamp Temp: 203°F (95°C) 0.1°F or °C ±0.2°C (±0.36°F) -4°F to 160°F (-20°C to 71°C) Limited by battery -4°F to 160°F (-20°C to 71°C) - for best battery performance do not store at over 100°F (38°C) 0-95% RH (non-condensing) IP 50 70-90 ft. (Class 1) or 30-40 ft. (Class 2) in most cases (varies depending on the Bluetooth capability of smart device used). Under perfect conditions (clear line of sight and low interference) communications can extend up to 300 feet. Class 1 Bluetooth 2.1 Radio 6″ long x 1.6″ wide x 2.3″ thick (15.3 x 4 x 5.8 cm); 0.5 lbs (225 grams) Automatically calculated by the ManTooth App Displays and records the maximum and minimum pressures 98 NIST refrigerant profiles included; upgradeable Save pressure and temperature readings from your sessions; automatically organize Capable of measuring 2 temperatures using high accuracy NTC thermistors 67001/67003 – one pressure transducer; 67002 – two pressure transducers Very small internal volume minimizes refrigerant loss during system analysis. Simple single button zeroing at the start of each session
Cord LengthApproximately 33"Magnet Strength8 lbs. holding forceOperational Temperature Range10 – 122F 12 – 50CCalibrationCalibration standards traceable to NISTResolution.1 micron	Battery	Rechargeable LiPo battery for 10+ hours continuous life
Cord LengthApproximately 33"Magnet Strength8 lbs. holding forceOperational Temperature Range10 – 122F 12 – 50CCalibrationCalibration standards traceable to NISTResolution.1 micron	Vacuum Specifications	
	Cord Length Magnet Strength Operational Temperature Range Calibration Resolution	8 lbs. holding force 10 – 122F 12 – 50C Calibration standards traceable to NIST .1 micron

#### **MANTOOTH WIRELESS DIGITAL** PRESSURE/TEMPERATURE GAUGE



The YELLOW JACKET<sup>®</sup> ManTooth<sup>™</sup> Wireless Digital Pressure/ Temperature Gauge provides wireless connection to your smart device so you can test the system without losing refrigerant (no hoses or manifolds necessary)!

The free downloadable ManTooth RSA app wirelessly calculates and displays the system's actual pressures, temperatures, superheat and subcooling in an easy-to-read color format on your iPhone<sup>®</sup>, iPad<sup>®</sup> or Android<sup>™</sup> device.

Additional Features:

- Built-in Schrader ports to easily adjust refrigerant charge
- Range up to 400' (unobstructed) •
- YELLOW JACKET ManTooth RSA app (free download)
- Two-year warranty
- Screenshot feature allows you to save pressure and temperature readings from your sessions which can be automatically organized by location and unit being serviced
- Share screenshots via e-mail right from your phone •
- Easily track and store service history
- Rechargeable lithium polymer battery with 10 hours battery life

The ManTooth Single Pressure Wireless Digital P/T Gauge includes a single hardware device and clamp. Two single units can be purchased in a case by ordering Part #67003.

For dual pressure readings, use two of the 67001 ManTooth single pressure gauges or the 67002 ManTooth Dual Pressure Unit which comes with a P/T module, tether unit and two temperature probe clamps. This unit also includes a convenient carrying case which can be purchased separately for the single pressure unit.

UPC#	Description
67001	ManTooth <sup>™</sup> Single Pressure Gauge (includes P/T Module with boot, temperature probe clamp, and USB cable)
67002	ManTooth <sup>™</sup> Dual Pressure Gauge Set (includes P/T Module and tether unit with boots, two temperature probe clamps, and USB cable in case)
67003	Two (2) ManTooth <sup>™</sup> Single Pressure Gauges (includes two P/T Modules with boots, two temperature probe clamps, and two USB cables in case)
UPC#	Replacement Parts
<b>UPC#</b> 67010	Replacement Parts Clamp
	•
67010	Clamp
67010 67012	Clamp USB Cord
67010 67012 67013	Clamp USB Cord Blue boot
67010 67012 67013 67014	Clamp USB Cord Blue boot Carrying case
67010 67012 67013 67014 93394	Clamp USB Cord Blue boot Carrying case Tether cap

#### **Specifications:**

Pressure Sensing Resolution Pressure Sensing Accuracy

Working Pressure Proof Pressure

**Burst Pressure** 

Temperature Sensor Range (Instrument)

Temperature Display Resolution Temperature Accuracy (Instrument) Working Temperature Storage Temperature Working Humidity IP Class Battery Life Range

**Bluetooth Radio** Size

Weight Superheat and Subcool

Max. and Min. Pressures

**Refrigerant Database** 

Screenshot Feature

**Temperature Sensors** 

**Pressure Transducers** 

System Attachment

Pressure Zeroing

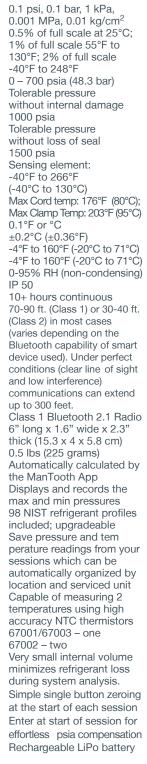
**Elevation Compensation** 

Battery



iPhone and iPad are registered trademarks of Apple Inc., registered in the U.S. and

- iPhone and iPad are registered trademarks or Apprentice, registered trademarks of Apprentice, registered trademarks of Google Inc.
 - Android is a trademark of Google Inc.
 - The Bluetooth® word mark and logos are registered trademarks owned by Bluetooth SIG, Inc. and any use of such marks by Ritchie Engineering is under license. Other trademarks and trade names are those of their respective owners.







WIRELESS AND ELECTRONIC

**NSTRUMENTS** 

GAUGES

HEATING

VACUUM PUMP

RECOVERY

**CHARGING HOSES** VACUUM AND **VALVES AND PARTS** 

HOSE ADAPTERS,

The YELLOW JACKET<sup>®</sup> refrigeration system analyzer features a full color graphics display for intuitive, easy reading. The display reads in analog, digital or a combination of both, and monitors two pressures, two live temperatures, subcooling and superheat, and saturation temperatures (liquid and vapor) for nearly 100 refrigerants.



- Nearly 100 NIST refrigerant profiles included (upgradeable via USB for new refrigerants)
- Built-in pressure/temperature chart reference screen for all refrigerants
- Built-in full scale vacuum sensor reads deep vacuum down to 10 microns
- Dual K-Type temperature-compensated sensor ports allow for simultaneous suction and liquid readings
- High accuracy and resolution pressure transducers for fast and sensitive leak detection
- Provides real-time pressure data in selectable time increments: 0.1, 0.2, 0.5, 1 and 2 seconds

#### **Specifications**

Pressure sensing resolu	tion (low and high sides):
0.1 psi, 0.01 bar, 1 kPa	a, 0.1 MPA, 0.01 kg/cm <sup>2</sup>

Pressure sensing accuracy: 0.5% of full scale at 25°C 1% of full scale at 55°F to 130°F 2% of full scale -40°C to 120°C

- Working pressure (maximum measurable pressure): Low side: 0 - 350 psia High side: 0 - 700 psia
- Proof pressure (low and high sides): 1000 psi
- Burst pressure (low and high sides): 1500 psi
- Temperature sensor range: -100 to 600°F (-73 to 315°C)
- Temperature display resolution: 0.1°F or C°

Temperature accuracy: ±1.8°F (±1°C)

#### Vacuum display resolution:

Shows two most significant digits in microns (25xxx-10xxx, 99xx-10xx, 99x-10x, 99-10) Other units are direct conversions from the micron value

Vacuum accuracy: 20% of reading

Operating temperature: -4 to 122°F (-20 to 50°C)

Storage temperature: -20 to 170°F (-29 to 77°C)

Dimensions: 8.3" wide x 6.7" tall x 3.6" deep (21 cm x 17 cm x 9 cm) excluding manifold

Weight: 3.2 lb (1.45 kg) excluding manifold

Power: AA batteries (8); alkaline, NiCd, NiMH, A-A Lithium, Li Ion, Li Pol (approximately 14 hours of continuous use with industrial alkaline batteries)

- Automatic superheat and subcooling calculations
- Corresponding bubble point and dew points for current high side and low side pressures, respectively
- Displays and records max/min pressures
- Holds current reading/scrolls back to past readings
- Data logging for onscreen review or USB export to PC to generate performance/Excel™ work reports
- Tracks and exports date and time, useful for data logging
- Elevation may be entered manually for accurate, automatic pressure compensation
- Zero pressure by pressing a key in the set-up menu
- Selectable "auto power off" and "power saving mode"
- Low battery indicator
- 360° swivel hook stows when not in use
- Highly weather resistant, glass fiber reinforced, engineering grade thermoplastic housing - fully gasketed for water and dust resistance
- Two-year warranty
- Made in the USA



The YELLOW JACKET<sup>®</sup> refrigeration system analyzer comes in a blow-molded carrying case complete with a TITAN<sup>™</sup> 4-valve test and charging manifold, vacuum sensor cordset, battery holder ('AA' size, 2X4), instrument boot, bumper, plug, sensor boots, USB cable, vacuum sensor and two general purpose "K-Type" probes.

UPC#	Description		
40812	Refrigeration system analyzer with TITAN <sup>™</sup> 4-valve manifold		
40813	Refrigeration system analyzer with TITAN <sup>™</sup> 4-valve manifold, 60" <i>PLUS II</i> <sup>™</sup> charging hoses (RYB) with compact ball valve end, and 3/8" Str. fl. x 3/8" 45° (Y)		
40815 Refrigeration system analyzer with TITAN <sup>™</sup> 4-valve manifold 60" <i>PLUS II</i> <sup>™</sup> charging hoses (RYB)			
Replac	ement parts		
40819	Vacuum sensor cordset		
40820	Battery holder, 'AA' size, 2X4		
40821 Refrigeration system analyzer boot			
40823 Refrigeration system analyzer battery door			
40824 Refrigeration system analyzer bumper, plug & sensor boots			
40827	USB cable		
40828	General purpose "K-Type" probe (4 meter)		
40832	AA Batteries (package of 8)		
40833	Replacement case handle		
69081	Replacement accessory pouch		
69087	Vacuum sensor		
Accessories			
69214	General purpose "K-Type" probe (3 Feet) 1-3/8" Clamp		
69217	General purpose "K-Type" probe (10 Feet) 1-3/8" Clamp		
69218	General purpose "K-Type" probe (1 meter)		

INSTRUMENTS

## TITAN<sup>™</sup> 4-VALVE TEST & CHARGING MANIFOLD °F and °C



Forged aluminum alloy body makes this unit lightweight for handling ease with the durability and reliability required for repeated use.

- Fourth hose to enable connection to hi-/losides, refrigerant tank and recovery unit or vacuum pump for diagnostics, evacuation and charging without switching hoses
- 3/8" Vacuum port for use with larger hose to cut evacuation time by up to 33% (all other fittings are 1/4")
- Large, easy-to-read 3-1/8" (80 mm) steel case red and blue, 1% accuracy (Class 1) gauges
- Front access for easy field recalibration
- Double "O" ring piston for reliability and long service life

- Exclusive 100 mesh filter in-line on all flare fittings helps keep out particulate material and extend the life of the seats
- Contoured easy-grip handles for positive control; color-coded for ready identification
- Sight glass to easily view refrigerant movement and condition during charging and recovery
- Optional protective gauge boots available
- Heavy duty hook won't pull out
- Manifold and hose holder fittings 1/4"-3/8"-1/4"-1/4" unless otherwise identified
- Made in the USA

Replacement parts on page 44.

UPC#	Description - °F/°C	Gauges	Scale	Refrigerant
49914	Manifold only with 5/16"-3/8"-5/16"-5/16" anchor and service fittings	Red/Blue	kPa/psi	
49913	49914 with 60" <i>PLUS II</i> <sup>™</sup> RYB and 3/8" x 45°	Red/Blue	kPa/psi	R-32/410A
49915	Manifold only with $5/16"-3/8"-1/4"-5/16"$ anchor fittings and $1/4"-3/8"-1/4"-1/4"$ service fittings	Red/Blue	kPa/psi	11-02/+100
49922	Manifold only	Liquid	bar/psi	D 00
49925	With 60" <i>PLUS II</i> <sup>™</sup> RYB and 3/8" x 45°	Liquid	bar/psi	R-22
49960	With 60" PLUS II <sup>™</sup> compact ball valve RYB and 3/8" x 45°	Red/Blue	bar/psi	
49962	Manifold only	Red/Blue	bar/psi	
49964	Manifold only with 5/16-3/8-5/16-5/16" fittings	Red/Blue	bar/psi	R-32/410A
49965	With 60" <i>PLUS II</i> <sup>™</sup> RYB and 3/8" x 45°	Red/Blue	bar/psi	
49966	Manifold only with 1/4" fittings	Red/Blue	bar/psi	
49971	Heat pump manifold only, 1/4×5/16×1/4 hose holder fittings	Black/Black	bar/psi	B-410A
49982	Manifold only	Liquid	bar/psi	
UPC#	Description - °F	Gauges	Scale	Refrigerant
49973	Manifold only	Liquid	psi	D 20/410A
49977	With 60" <i>PLUS II</i> <sup>™</sup> RYB and 3/8" x 45°	Liquid	psi	R-22/410A
49963	Manifold only	Red/Blue	psi	
49967	With 60" <i>PLUS II</i> <sup>™</sup> RYB and 3/8" x 45°	Red/Blue	psi	D 00/4044/4404
49968	With 60" PLUS II <sup>™</sup> compact ball valve RYB and 3/8" x 45°	Red/Blue	psi	R-22/404A/410A
49283*	Manifold only	Red/Blue	psi	
49983	Manifold only	Red/Blue	psi	
49987	With 60" <i>PLUS II</i> <sup>™</sup> RYB and 3/8" x 45°	Red/Blue	psi	D 00/404 /4044
49993	Manifold only	Liquid	psi	R-22/134a/404A
49997	With 60" <i>PLUS II</i> <sup>™</sup> RYB and 3/8" x 45°	Liquid	psi	
49932	Manifold only	Red/Blue	psi	
49935	With 60" <i>PLUS II</i> <sup>™</sup> RYB and 3/8" x 45°	Red/Blue	psi	R-134a/404A/407C
49952	Manifold only	Liquid	psi	R-134a/404A/407C
49955	With 60" <i>PLUS II</i> <sup>™</sup> RYB and 3/8" x 45°	Liquid	psi	
49900	With 72" PLUS II <sup>™</sup> RYB and 3/8" x 45°	Red/Blue	psi	R-417A/422A/422D
UPC#	Description - °C	Gauges	Scale	Refrigerant
49916	Manifold only	Red/Blue	bar/psi	R-12/22/502
49933	Manifold only	Red/Blue	bar/psi	
49912	Manifold only	Red/Blue	kPa/psi	R-22/134a/404A
49911	49912 with 60" <i>PLUS II</i> <sup>™</sup> RYB and 3/8" x 45°	Red/Blue	kPa/psi	
49931	Manifold only	Red/Blue	bar/psi	R-134a/404A/407F
49934	Manifold only; no sight glass	Red/Blue	bar/psi	11-10-40/40/1
49936	Manifold only	Red/Blue	bar/MPa	D 1245/4040/4070
49956	Manifold only	Red/Blue	bar/psi	R-134a/404A/407C
	Heat pump manifold; no sight glass; 800 psi both gauges	Black/Black	la autorat	

Manifold comes standard with certified gauges. For more information on the certification of 3-1/8" gauges, see page 51.

**RECOVERY** MACHINES

HOSE ADAPTERS, Valves and Parts

CHARG

GAUGE

WIRELESS AND ELECTRONIC INSTRUMENTS

## TITAN<sup>™</sup> 2-VALVE TEST & CHARGING MANIFOLD °F and °C



Comes with the same features and benefits as the TITAN<sup>™</sup> 4-valve unit but without the fourth hose. All fittings 1/4" unless otherwise noted.

Replacement parts on page 44.

UPC#	Description - °F/°C	Gauges	Scale	Refrigerant
49814	Manifold only with 5/16" fittings	Red/Blue	kPa/psi	
49813	With 60" PLUS II <sup>™</sup> 5/16x5/16" RYB	Red/Blue	kPa/psi	
49815	Manifold only with 5/16"-1/4"-5/16"	Red/Blue	kPa/psi	
	anchor fittings and 1/4" service fittings			
49862	Manifold only with 1/4" fittings	Red/Blue	bar/psi	R-32/410A
49860	With 60" PLUS II <sup>™</sup> compact ball valve RYB	Red/Blue	bar/psi	
49864	Manifold only with 5/16" fittings	Red/Blue	bar/psi	
49865	With 60" PLUS II <sup>™</sup> RYB	Red/Blue	bar/psi	
49866	Manifold only with 5/16"-1/4"-5/16"			
	anchor fittings and 1/4" service fittings	Red/Blue	bar/psi	
49849	With 72" PLUS II <sup>™</sup> Acme fittings RYB	Red/Blue	psi	R-1234yf
UPC#	Description - °F	Gauges	Scale	Refrigerant
49883	Manifold only	Red/Blue	psi	
49887	With 60" PLUS II™ RYB	Red/Blue	psi	R-22/134a/404A
49889	With 60" PLUS II <sup>™</sup> SealRight RYB	Red/Blue	psi	
49801	With 60" PLUS II <sup>™</sup> SealRight RYB	Red/Blue	psi	
49863	Manifold only	Red/Blue	psi	
49281*	Manifold only	Red/Blue	psi	R-22/404A/410A
49867	With 60" PLUS II™ RYB	Red/Blue	psi	
49868	With 60" PLUS II <sup>™</sup> compact ball valve RYB	Red/Blue	psi	
49832	Manifold only	Red/Blue	psi	
49835	With 60" PLUS II <sup>™</sup> RYB	Red/Blue	psi	R-134a/404A/407C
49831	With 60" PLUS II™ SealRight RYB	Red/Blue	psi	
49847	With 72" PLUS II <sup>™</sup> Acme fittings RYB	Red/Blue	psi	R-12/22/134a
UPC#	Description - °C	Gauges	Scale	Refrigerant
49816	Manifold only	Red/Blue	bar/psi	R-12/22/502
49833	Manifold only	Red/Blue	bar/psi	
49812	Manifold only	Red/Blue	kPa/psi	R-22/134a/404A
49811	49812 with 60" PLUS II <sup>™</sup> RYB	Red/Blue	kPa/psi	
49836	Manifold only	Red/Blue	bar/MPa	R-134a/404A/407C
49856 40922	Manifold only Manifold only with 5/16" fittings	Red/Blue Red/Blue	bar/psi MPa	R-32/410A
40922	Mannolu only with 5/16 Intings	neu/blue	wir'a	n-02/410A

Manifold comes standard with certified gauges.

## **PROTECTIVE GAUGE BOOTS**

#### For 2-1/2" (63.5 mm), 3-1/8" (80 mm), and solar gauges



Rubber boots slip easily around gauges to cushion and protect them from impact.


- Fit 2-1/2" and 3-1/8" gauges without covering easy access recalibration screw
- Color-coded red or blue to match gauge

UPC#	Description
49090	2-1/2" Set of gauge boots
49091	2-1/2" Red protective gauge boot
49092	2-1/2" Blue protective gauge boot
49190	3-1/8" Set of gauge boots
49191	3-1/8" Red protective gauge boot
49192	3-1/8" Blue protective gauge boot
49087	Red solar gauge boot
49088	Blue solar gauge boot
49089	Solar gauge boot set


**MACHINES** 

WIRELESS AND ELECTRONIC INSTRUMENTS

## TITAN<sup>™</sup> 4-VALVE MANIFOLD REPLACEMENT PARTS



## TITAN<sup>™</sup> 2-VALVE MANIFOLD REPLACEMENT PARTS



**RECOVERY** MACHINES

**SYSTEM TOOLS** 

## BRUTE II® 4-VALVE TEST & CHARGING MANIFOLD °F and °C



Replacement parts on page 46.

The *BRUTE II*<sup>™</sup> 4-Valve Test and Charging Manifold provides the flow that's proven faster than any conventional manifold. The aluminum alloy body is forged for strength and reliability with 3/8" bores through the body to speed the job.

- Fourth hose enables connection to hi-/lo-sides, refrigerant tank and recovery unit or vacuum pump for diagnostics, evacuation and charging without switching hoses
- Available in 1/4" hi-/lo-sides with 3/8" vacuum port for regular jobs, or 3/8" hi-/losides with 1/2" vacuum port for larger systems

• Front access for easy field recalibration




- Double "O" ring piston for reliability and long service life
- Exclusive 100-mesh filter in-line on all flare fittings helps keep out particulate material and extend the life of the seat
- Contoured easy-grip handles for positive control; color-coded for ready identification
- Sight glass to easily view refrigerant movement and condition during charging and recovery
- Heavy duty hook won't pull out
- Also available with 3-1/2" (90 mm) red and blue liquid-filled gauges
- Manifold and hose holder fittings 1/4"-3/8"-1/4"-1/4" unless otherwise identified
- Made in the USA

UPC#		Vacuum port	Hi/Lo charge	Gauges	Scale	Refrigerant
46001	Manifold only	3/8"	1/4"	Liquid	bar/psi	R-410A
46021	Manifold only	3/8"	1/4"	Liquid	bar/psi	R-22
46026	With 72" <i>PLUS II</i> <sup>™</sup> RYB and 3/8" x 45°	3/8"	1/4"	Liquid	bar/psi	
46000	Manifold only	3/8"	1/4"	Red/Blue	bar/psi	
46003	With 60" PLUS II <sup>™</sup> compact ball valve RYB and 3/8" x 45°	3/8"	1/4"	Red/Blue	bar/psi	
46160	Manifold only with 5/16"-3/8"-1/4"-5/16" anchor and 1/4" service fittings	-	-	Red/Blue	bar/psi	R-32/410A
46170	Manifold only with 5/16"-3/8"-5/16"-5/16" anchor and service fittings	-	-	Red/Blue	bar/psi	
46174	Manifold only with 5/16"-3/8"-1/4"-5/16" anchor and 1/4" service fittings			Red/Blue	kPa/psi	
46176	Manifold only with 5/16"-3/8"-5/16"-5/16" anchor and service fittings			Red/Blue	kPa/psi	
UPC#	Description - °F	Vacuum port	Hi/Lo charge	Gauges	Scale	Refrigerant
46011	Manifold only	3/8"	1/4"	Liquid	psi	R-22/410A
46010	Manifold only	3/8"	1/4"	Red/Blue	psi	
46013	With 60" <i>PLUS II</i> <sup>™</sup> compact ball valve RYB and 3/8" x 45°	3/8"	1/4"	Red/Blue	psi	R-22/404A/410A
	Manifold only	3/8"	1/4"	Red/Blue	psi	
46022	With 60" <i>PLUS II</i> <sup>™</sup> RYB and 3/8" x 45°	3/8"	1/4"	Red/Blue	psi	
46030	Manifold only	3/8"	1/4"	Red/Blue	psi	
46031	Manifold only	3/8"	1/4"	Liquid	psi	R-134a/404A/4070
46032	With 60" <i>PLUS II</i> <sup>™</sup> RYB and 3/8" x 45°	3/8"	1/4"	Red/Blue	psi	
46038	With 72" <i>PLUS II</i> <sup>™</sup> RYB and 3/8" x 45°	3/8"	1/4"	Liquid	psi	
46040	Manifold only	3/8"	1/4"	Red/Blue	psi	
46041	Manifold only	3/8"	1/4"	Liquid	psi	
46042	With 60" <i>PLUS II</i> <sup>™</sup> RYB and 3/8" x 45°	3/8"	1/4"	Red/Blue	psi	R-22/134a/404A
46043	With 60" <i>PLUS II</i> <sup>™</sup> compact ball valve RYB and 3/8" x 45°	3/8"	1/4"	Red/Blue	psi	
46048	With 72" <i>PLUS II</i> <sup>™</sup> RYB and 3/8" x 45°	3/8"	1/4"	Liquid	psi	
UPC#	Description - °C	Vacuum port	Hi/Lo charge	Gauges	Scale	Refrigerant
46180	Manifold only	3/8"	1/4"	Red/Blue	bar/psi	R-12/22/502
46130	Manifold only	3/8"	1/4"	Red/Blue	bar/MPa	R-134a/404A/4070
46190	Manifold only	3/8"	1/4"	Red/Blue	bar/psi	
46140	Manifold only	3/8"	1/4"	Red/Blue	bar/psi	R-22/134a/404A
BRU	TE II <sup>™</sup> 4-Valve commercial					
UPC#	Description - °F/°C	Vacuum port	Hi/Lo charge	Gauges	Scale	Refrigerant
46081	Manifold only	1/2"	3/8"	Liquid	bar/psi	
46084	With 3 at 3/8" x 60" heavy duty - Straight x 45° and	1/2"	3/8"	Liquid	bar/psi	R-22
	1 at 1/2" x 60" heavy duty - Straight x Straight					
UPC#	Description - °F	Vacuum port	Hi/Lo charge	Gauges	Scale	Refrigerant
46090	Manifold only	3/8"	3/8"	Red/Blue	psi	
46091	Manifold only	1/2"	3/8"	Liquid	psi	D 00/1046/4044
46092	With 4 at 3/8" x 60" heavy duty - Straight x 45°	3/8"	3/8"	Red/Blue	psi	R-22/134a/404A
46094	With 3 at 3/8" x 60" heavy duty - Straight x 45° and	1/2"	3/8"	Liquid	psi	
	1 at 1/2" x 60" heavy duty - Straight x Straight					


RECOVERY

Manifold comes standard with certified gauges. For more information on the certification of 3-1/8" gauges, see page 51.

## **BRUTE II<sup>TM</sup> MANIFOLD REPLACEMENT PARTS**



## **SERIES 41 MANIFOLD REPLACEMENT PARTS**



VACUUM PUMP SYSTEMS

**RECOVERY** MACHINES

VACUUM AND CHARGING HOSES

HOSE ADAPTERS, Valves and Parts

**CHARGING** SYSTEMS

GAUGES

LEAK MONITORS AND DETECTORS

SYSTEM TOOLS

46

#### SERIES 41 MANIFOLDS °F and °C with 2-1/2" (63.5 mm) gauges



Forged body is solid brass for durability. Full porting maximizes capacity. Metal valve handles are full size for easy operation. Hose anchors are forged into back of body at 45°.

- Flutterless<sup>™</sup> technology means surge protector and silicone dampened movement helps minimize needle pulsation for easier, more accurate readings
- Sliding double "O" ring pistons reduces wear
- Most manifolds include color-coded YELLOW JACKET charging hoses
- Easy-to-read 2-1/2" (63.5 mm) steel case gauges with 3-2-3% accuracy (Class B)
- Limited lifetime warranty on manifold bar and valves – not gauges. See warranty information for details
- Made in the USA



	41 Manifolds		
UPC#	Description - °F and °C - Red/Blue	Scale	Refrigerant
42051	Heat pump manifold only, 1/4-5/16-1/4"	bar/psi	
42054	With 60" black PLUS II hoses (two 1/4x5/16" ball valve and	bar/psi	R-410A
	one 1/4x1/4" ball valve)		
41712	Manifold only	kg/cm²/psi	
41703	With 60" PLUS II <sup>™</sup> compact ball valve fittings	kg/cm²/psi	
41709	With 60" PLUS II <sup>™</sup> standard fittings	kg/cm²/psi	
41715*	With 60" PLUS II <sup>™</sup> standard fittings	kg/cm²/psi	P 410A
41710	With 60" PLUS II <sup>™</sup> heavy duty black standard fittings	kg/cm²/psi	R-410A
41702	With 60" PLUS II <sup>™</sup> heavy duty black compact ball valve fittings	kg/cm²/psi	
42715	With 60" PLUS II <sup>™</sup> compact ball valve fittings	kg/cm²/psi	
41711*	With 60" PLUS II™ compact ball valve fittings	kg/cm²/psi	
41652	Manifold only with 5/16, 1/4", 5/16" hose fittings	bar/psi	R-32/410A
UPC#	Description - °F - Red/Blue	Scale	Refrigerant
41212	Manifold only	psi	
41213	With 36" PLUS II <sup>™</sup> standard fittings	psi	
41220	With 48" PLUS II <sup>™</sup> standard fittings	psi	
41215	With 60" PLUS II <sup>™</sup> standard fittings	psi	
41219	With 72" PLUS II <sup>™</sup> standard fittings	psi	
44213	With 36" <i>PLUS II</i> <sup>™</sup> SealRight fittings	psi	R-12/22/502
44220	With 48" <i>PLUS II</i> <sup>™</sup> SealRight fittings	psi	
44215	With 60" <i>PLUS II</i> <sup>™</sup> SealRight fittings	psi	
44219	With 72" <i>PLUS II</i> <sup>™</sup> SealRight fittings	psi	
42215	With 60" PLUS II™ compact ball valve fittings	psi	
42219	With 72" <i>PLUS II</i> <sup>™</sup> compact ball valve fittings	psi	
41312	Manifold only	psi	
41313	With 36" PLUS II <sup>™</sup> standard fittings	psi	
41311	With 48" <i>PLUS II</i> <sup>™</sup> standard fittings	psi	
41315	With 60" PLUS II <sup>™</sup> standard fittings	psi	
41319	With 72" PLUS II <sup>™</sup> standard fittings	psi	
43313	With 36" PLUS II <sup>™</sup> standard fittings	psi	
44313	With 36" <i>PLUS II</i> <sup>™</sup> SealRight fittings	psi	R-134a/404A/507
44315	With 60" <i>PLUS II</i> <sup>™</sup> SealRight fittings	psi	
44319	With 72" <i>PLUS II</i> <sup>™</sup> SealRight fittings	psi	
42315	With 60" <i>PLUS II</i> <sup>™</sup> compact ball valve fittings	psi	
41202	Manifold only	psi	
41202	With 36" PLUS II <sup>™</sup> standard fittings	psi	R-22/134a/404A
41211	With 60" PLUS II <sup>™</sup> standard fittings	psi	11 22/10 10/10/10
UPC#	UPC# Description - °C - Red/Blue	Scale	Refrigerant
			nemgerant
42008 41283	Manifold only With 36" <i>PLUS II</i> <sup>™</sup> standard fittings	bar/psi	
41203	With 60" PLUS II <sup>™</sup> standard fittings	bar/psi	
41285	Manifold only	bar/psi kPa/psi	
42002	With 36" PLUS II <sup>™</sup> standard fittings	kPa/psi kPa/psi	
41225	With 50 PLUS II <sup>™</sup> standard fittings	kPa/psi kPa/psi	R-12/22/502
41225	Manifold only	kpa/psi kg/cm²/psi	
41292	With 36" PLUS II <sup>™</sup> standard fittings	kg/cm²/psi	
41290			
11205	With 60" PLUS II™ standard fittings	kg/cm²/psi	
41295	With 60" <i>PLUS II</i> <sup>™</sup> standard fittings	ka/cm <sup>2</sup> /nci	
41299	With 72" PLUS II <sup>™</sup> standard fittings	kg/cm²/psi	
41299 41382	With 72" <i>PLUS II</i> <sup>™</sup> standard fittings Manifold only	bar/psi	
41299 41382 41353	With 72" PLUS II <sup>™</sup> standard fittings         Manifold only         With 36" PLUS II <sup>™</sup> standard fittings	bar/psi bar/psi	
41299 41382 41353 41355	With 72" PLUS II <sup>™</sup> standard fittings         Manifold only         With 36" PLUS II <sup>™</sup> standard fittings         With 60" PLUS II <sup>™</sup> standard fittings	bar/psi bar/psi bar/psi	
41299 41382 41353 41355 43355	With 72" PLUS II <sup>™</sup> standard fittings         Manifold only         With 36" PLUS II <sup>™</sup> standard fittings         With 60" PLUS II <sup>™</sup> standard fittings         With 60" PLUS II <sup>™</sup> standard fittings	bar/psi bar/psi bar/psi bar/psi	R-134a/404A/507
41299 41382 41353 41355 43355 41392	With 72" PLUS II <sup>™</sup> standard fittings         Manifold only         With 36" PLUS II <sup>™</sup> standard fittings         With 60" PLUS II <sup>™</sup> standard fittings         With 60" PLUS II <sup>™</sup> standard fittings         With 60" PLUS II <sup>™</sup> standard fittings         Manifold only	bar/psi bar/psi bar/psi bar/psi kg/cm²/psi	R-134a/404A/507
41299 41382 41353 41355 43355 41392 41363	With 72" PLUS II"* standard fittings         Manifold only         With 36" PLUS II"* standard fittings         With 60" PLUS II"* standard fittings	bar/psi bar/psi bar/psi bar/psi kg/cm²/psi kg/cm²/psi	R-134a/404A/507
41299 41382 41353 41355 43355 41392 41363 41365	With 72" PLUS II <sup>™</sup> standard fittings         Manifold only         With 36" PLUS II <sup>™</sup> standard fittings         With 60" PLUS II <sup>™</sup> standard fittings         With 60" PLUS II <sup>™</sup> standard fittings         Manifold only         With 36" PLUS II <sup>™</sup> standard fittings         Manifold only         With 36" PLUS II <sup>™</sup> standard fittings         Manifold only         With 36" PLUS II <sup>™</sup> standard fittings         With 60" PLUS II <sup>™</sup> standard fittings	bar/psi bar/psi bar/psi bar/psi kg/cm²/psi kg/cm²/psi kg/cm²/psi	R-134a/404A/507
41299 41382 41353 41355 43355 41392 41363 41365 43365	With 72" PLUS II" standard fittings         Manifold only         With 36" PLUS II" standard fittings         With 60" PLUS II" standard fittings         With 60" PLUS II" standard fittings         Manifold only         With 36" PLUS II" standard fittings         Manifold only         With 36" PLUS II" standard fittings         With 60" PLUS II" standard fittings	bar/psi bar/psi bar/psi bar/psi kg/cm²/psi kg/cm²/psi kg/cm²/psi kg/cm²/psi	
41299 41382 41353 41355 43355 41392 41363 41365 43365 41332	With 72" PLUS II"* standard fittings         Manifold only         With 36" PLUS II"* standard fittings         With 60" PLUS II"* standard fittings         With 60" PLUS II"* standard fittings         With 60" PLUS II"* standard fittings         With 36" PLUS II"* standard fittings         With 36" PLUS II"* standard fittings         With 60" PLUS II"* standard fittings	bar/psi bar/psi bar/psi bar/psi kg/cm²/psi kg/cm²/psi kg/cm²/psi kg/cm²/psi	
41299         41382         41353         41355         43355         41363         41363         41363         41363         41365         43355         41363         41363         41363         41364         43355         43365         43365         41332         40944	With 72" PLUS II"* standard fittings         Manifold only         With 36" PLUS II"* standard fittings         With 60" PLUS II"* standard fittings         With 60" PLUS II"* standard fittings         With 60" PLUS II"* standard fittings         With 36" PLUS II"* standard fittings         With 36" PLUS II"* standard fittings         With 60" PLUS II"* standard fittings         Manifold only         Manifold only with 1/4" ports and 5/16" hose fittings	bar/psi bar/psi bar/psi bar/psi kg/cm²/psi kg/cm²/psi kg/cm²/psi bar/psi bar/MPa	
41299 41382 41353 41355 43355 41392 41363 41365 43365 41332	With 72" PLUS II"* standard fittings         Manifold only         With 36" PLUS II"* standard fittings         With 60" PLUS II"* standard fittings         With 60" PLUS II"* standard fittings         With 60" PLUS II"* standard fittings         With 36" PLUS II"* standard fittings         With 36" PLUS II"* standard fittings         With 60" PLUS II"* standard fittings	bar/psi bar/psi bar/psi bar/psi kg/cm²/psi kg/cm²/psi kg/cm²/psi kg/cm²/psi	R-134a/404A/407C

SYSTEMS

VACUUM AND CHARGING HOSES

HOSE ADAPTERS, VALVES AND PARTS

GAUGES

WIRELESS AND ELECTRONIC INSTRUMENTS

HEATING

LEAK MONITORS AND DETECTORS

**SYSTEM TOOLS** 

#### SERIES 41 MANIFOLDS °F and °C with 3-1/8" (80 mm) gauges

**RECOVERY** MACHINES

HOSE ADAPTERS, VALVES AND PARTS

HARGING

Call and Charging Manifed

Series 41 manifolds are also available with larger, easier to read 3-1/8" color-coded gauges in rugged steel cases with polycarbonate crystals. These gauges feature 1% accuracy (Class 1) for an exact reading in critical charge systems.

- Color-coded scales
- Sliding double "O" ring pistons reduce wear
- Long life nylon seats
- Forged brass body for durability
- Full porting maximizes capacity and flow
- Some models include color-coded, 60" *PLUS II*<sup>™</sup> hoses with standard 1/4" flare fittings
- Hose assemblies UL recognized for 4000 psi (275 bar) burst and 800 psi (55 bar) working pressure. File# SA9737
- Made in the USA

Box	Clamshell	shell		
UPC#	UPC#	Description - °F/°C	Scale	Refrigerant
41863	-	Manifold only with 5/16"-1/4"-5/16" anchor fittings and 1/4" service fittings - red/blue gauge	kPa/psi	
41652	-	Manifold only with 5/16", 1/4", 5/16" anchor and 1/4" service fittings	bar/psi	
41659 - -	_ 42021 42024	Manifold only with 5/16" anchor fittings Manifold only With 60" <i>PLUS II</i> ™ standard fittings	R-32/410A	
41862	-	Manifold only with 5/16" anchor and service fittings		
-	41865	41862 with 60" PLUS II <sup>™</sup> 5/16" fittings	kPa/psi	
	41866	Manifold only	bar/kPa/psi	R-600
UPC#	UPC#	Description - °F - Red/Blue	Scale	Refrigerant
-	41842	Manifold only	psi	
-	42007	With 60" PLUS II <sup>™</sup> standard fittings	psi	R-12/22/134a
-	41846	With 72" PLUS II <sup>™</sup> with couplers	psi	
-	42001	Manifold only	psi	
-	49271*	Certified 42001 manifold		
-	42004	With 60" PLUS II <sup>™</sup> standard fittings	psi	R-22/404A/410A
-	42201	With 60" PLUS II <sup>™</sup> compact ball valve fittings	psi	
-	42005	Manifold only	psi	
-	49272*	Certified 42005 manifold		R-22/134a/404A
-	42006	With 60" <i>PLUS II</i> <sup>™</sup> standard fittings	psi	
-	42205	With 60" PLUS II™ compact ball valve fittings	psi	
UPC#	UPC#	Description - °C - Red/Blue	Scale	Refrigerant
-	41622	Manifold only	bar/psi	
-	41852	Manifold only	kPa/psi	R-22/134a/404A
-	41855	With 60" PLUS II <sup>™</sup> standard fittings	kPa/psi	
-	41632	Manifold only	bar/psi	R-12/134a/413A
-	42031	Manifold only	psi	R-22/404A/410A
- 41784	42034	With 60" <i>PLUS II</i> <sup>™</sup> hose, standard fittings	MPa	R-32/410A
41784		Manifold only with 5/16" fittings	IVIPa	H-32/410A

## SERIES 41 DELUXE MANIFOLDS °F Class 1 (1% accuracy) brass gauges



All the same features as the regular "Series 41" with 1% accuracy (Class 1) brass gauges.

- Upgraded movement with phosphor bronze plates, brass gears and pinions. Dissimilar parts create less friction and last longer.
   FlutterLess<sup>™</sup> technology included
- Polished solid brass case with glass crystals
- Made in the USA

UPC#	Description	Scale	Refrigerant
44235	With 60" <i>PLUS II</i> ™ SealRight fittings	psi	R-12/22/502
42332	Manifold only	psi	
42333	With 36" <i>PLUS II</i> <sup>™</sup> compact ball valve fittings	psi	
42436	With 60" <i>PLUS II</i> ™ compact ball valve fittings	psi	R-22/134a/ 404A
42435	With 60" <i>PLUS II</i> <sup>™</sup> standard fittings	psi	
45221	Retro manifold °C	psi	R-134a/404A 407C
45222	Retro manifold °F	psi	

\* 📅 Manifold comes standard with certified gauges. For more information on the certification of 3-1/8" gauges, see page 51.

## **NH3 AMMONIA MANIFOLD**

#### UPC# Description

- 40190
   Manifold body with valves

   40192
   Manifold and gauges

   40193
   Manifold and gauges with three NHA 48" hoses

   40199
   Replacement valve assembly

   41131
   "O"-rings (10 pak)
- 41142 Replacement screw
- 41151 Hose anchor

This heavy duty manifold features cast iron body and full size metal handles. Dual temperature/pressure R717 gauge has bar with °C and psi with °F ammonia scales.

- Finger-tight one-piece valve stem for positive seal on nylon seat
- Easy, accurate valve adjustment
- Use only with NH3 rated hoses
- Made in the USA





The YELLOW JACKET® Heat Pump Manifold features two 800 psi gauges to read all heat pump pressure conditions. Traditional lo-side manifold gauges can be susceptible to damage when heat pumps go into heating mode. Because the lo-side gauge of the YELLOW JACKET Heat Pump Manifold is also designed for pressures up to 800 psi, it can read the pressure whether the pump is in heating mode, cooling mode or transition.

- Large 3-1/8" gauges feature black steel cases with polycarbonate crystal
- Hi- and lo-side gauges read up to 800 psi
- · Larger dials are bold and easy to read
- Dials with 1% accuracy (Class 1) full scale movement provide the level of accuracy necessary for critical charge systems
- Proven sliding double "O" ring pistons reduce wear

U 42

- Long life nylon seats
- · Forged brass body for durability
- Full porting maximizes capacity and flow
- Full-size metal valve handles for easy operation
- •

<ul> <li>Hose assemblies UL recognized for 4000 psi (275 bar) burst and 800 psi (55 bar) working pressure (File # SA9737)</li> </ul>								
• Made ir	the USA							
	Hose holder fittings	Refrigerants						
	1/4-1/4-1/4"							
US II™	1/4-1/4-1/4"	R-22/ R-407C/						

UPC#	Description	Hoses	Hose holder fittings	Refrigerants
42041	Heat pump manifold	None	1/4-1/4-1/4"	
42044	Heat pump manifold	(3) 60" black <i>PLUS II</i> ™ 1/4" hoses	1/4-1/4-1/4"	R-22/ R-407C/
49133	High side replacement gauge	800 psi, °F	-	R-410A
49134	Low side replacement gauge	800 psi, °F	-	
42052	Heat pump manifold	None	1/4-1/4-1/4"	
42055	Heat pump manifold	(3) 60" black <i>PLUS II</i> ™ 1/4" ball valve hoses	1/4-1/4-1/4"	
42051	Heat pump manifold	None	5/16-1/4-5/16"	
42054	Heat pump manifold	60" black <i>PLUS II</i> ™ 1/4" ball valve hoses; (2) 5/16" on service end (1) 1/4" on service end	5/16-1/4-5/16"	R-410A
49971	Heat Pump Manifold	Manifold only	5/16-3/8-1/4-5/16"	
49141	High side replacement gauge	800 psi (55 bar), °C and °F	-	
49142	Low side replacement gauge	800 psi (55 bar), °C and °F	-	



## **LIQUID CHARGER**



RECOVERY

Liquid charging is recommended when charging blends into refrigeration and air conditioning systems, and a liquid charger adapter is necessary for safe and fast liquid charging through the low pressure side of a system.

- The adapter connects to the cylinder valve or refrigerant can
- To protect the compressor, adapter orifice reduces liquid flow to a level below compressor capacity
- Eliminates the time and work of heating cylinders

# UPC#Description411231/4" Liquid charging adapter411245/16" Liquid charging adapter

41132	1/4"	"O"	ring	and	orifice	

41138 5/16" "O" ring and orifice

## **"O" RING LUBRICANT**



To lubricate "O" rings in manifolds when pistons or "O" rings are being replaced. Use sparingly.

UPC# Description

41118 "O" ring lubricant (0.75 oz.)

## **MANIFOLD PARTS KIT** For Series 41, TITAN<sup>™</sup>, and *BRUTE II*<sup>™</sup> Manifolds



UPC#	Description
41099	Complete kit
41105	Box only with label
Kit co	ntents/quantity
41041	Yellow handle with screw - TITAN (4)
41042	Blue handle with screw - TITAN (3)
41044	Red handle with screw - TITAN (3)
41048	Handle screws (2) - Series 41/TITAN/BRUTE II (6 sets)
41061	Sight glass (1), retainer (1), gaskets (2) - BRUTE II/TITAN (4 sets)
41090	Handle screws (2) - Older style BRUTE (6 sets)
41091	Yellow handle with screw - BRUTE II (4)
41092	Blue handle with screw - BRUTE II (3)
41094	Red handle with screw - BRUTE II (3)
41096	Valve retaining nut - BRUTE II (4)
41103	3/8" Piston - BRUTE II (8)
41106	Feed screw - BRUTE II (4)
41134	Feed screw - Series 41/TITAN (6)
41135	Valve retaining nut - Series 41/TITAN (6)
41141	Metal handle with screw - Series 41 (4)
41142	Handle screws (2) - Series 41/TITAN/BRUTE II (6 sets)
41133	1/4" Piston - Series 41/TITAN (6)

## **MANIFOLD CARRYING CASES**



Heavy duty blue blow- molded cases are available in four different manifold/hose configurations. Includes handle and a long life top hinge.

#### UPC# Description

4

40261	Series 41 case - 13-1/2" x 10" x 3-1/2"
40263	Series 41 case - 12-1/4" x 8" x 4-1/4"
40822	Case for $BRUTE^{m}$ // and Refrigeration System Analyzer (40815) – 6-1/2" x 17" x 14"

## **MANIFOLD PARTICULATE FILTER**



As manifold usage changes with more recovery change outs, more particulate matter is drawn through manifolds. Trap the particles with these fittings before they damage valve seats or pass into your recovery equipment. Replaceable, cleanable screens.

#### UPC# Description

41119	1/4" Manifold particulate filter
41120	3/8" Manifold particulate filter
41121	1/2" Manifold particulate filter
41122	Replacement filter screen (5 pak

## **SIGHT GLASS TOOL**

Designed to fit into the TITAN and BRUTE II sightglass retainers, metal insert allows you to remove or tighten the retainer using a <sup>1</sup>/<sub>4</sub>" drive wrench.



41095 Sight glass tool for TITAN/BRUTE

#### SINGLE GAUGE MANIFOLD

- Check pressure on lo-side of system
- Nylon seals and double "O" ring pistons

#### UPC# Description

40318	Lo-side manifold R-12/22/502
40319	Lo-side manifold R-134a/404A/407C
40320	Lo-side manifold R-410A
40326	Lo-side 1/4" valve R-32/410A

## SINGLE TEST GAUGES

Quick pressure checks – use lo- or hi-side gauge with quick coupler to attach directly to system or tanks.

UPC#	Description			
Gauge with quick coupler and 12" hose - angle coupling				
14811	12" Red hose 1/4" Male flare x 45° quick coupler			
14821	12" Blue hose 1/4" Male flare x 45° quick coupler			
19110	Quick coupler only			
Gauge with 19110 quick coupler for				
recove	ry tank pressure checks			
40331	Red pressure °F			
40332	Blue compound °F			
40341	Red pressure w/quick coupler & hose			
40342	Blue compound w/quick coupler & hose			
19110	Quick coupler only			



## **SPECIALIZED AND GENERAL USE GAUGES**





YELLOW JACKET®

# 3-1/8" Dry Manifold Gauges

Class 1 (1% accuracy) calibration with high visibility colored temperature scales



#### 3-1/8" (80 mm) DRY MANIFOLD GAUGES (°F and °C) RED, BLUE AND BLACK With 1% accuracy (Class 1) calibration

Large 3-1/8" gauges are housed in a red or blue steel case with front recalibrator screw. High visibility colored temperature scales are easy to read through the full view polycarbonate crystal.

- Flutterless<sup>™</sup> technology with brass surge protector to minimize needle pulsation
- Brass gauge movement
- Copper alloy Bourdon tube
- 1/8" NPT Male connection
- Calibrated to 1% accuracy
- · Color-coded red for pressure and blue for compound
- Color-coded refrigerant types

When a gauge has a **RETARD zone**, full scale is considered to be the last marked reading prior to entering the RETARD zone. For example, this gauge has a full scale reading of 120 psi. Gauge accuracy is not specified in the RETARD zone.

UPC#	Description	Pressure scale	Refrigerants
49103	3-1/8" Red pressure	0 - 500 psi	B-12/22/134a
49104	3-1/8" Blue compound	30"-0-120** psi	n=12/22/134a
49105	3-1/8" Red pressure	0 - 500 psi	B-22/134a/404A
49106	3-1/8" Blue compound	30"-0-120** psi	11-22/1040/404/
49111	3-1/8" Red pressure	0 - 500 psi	R-417A/422A/422D
49112	3-1/8" Blue compound	30"-0-120** psi	
49133	3-1/8" Heat pump red dial	0 - 800 psi	R-22/407C/410A
49134	3-1/8" Heat pump blue dial	0 - 800 psi	11-22/40/0/410A
49137	3-1/8" Red pressure	0 - 800 psi	R-22/404A/410A
49138	3-1/8" Blue compound	30"-0-350*** psi	
49141*	3-1/8" Heat pump red dial	0 - 800 psi	R-410A
49142*	3-1/8" Heat pump blue dial	0 - 800 psi	11 - 10/1
49151	3-1/8" Red pressure	0 - 500 psi	B-134a/404A/407C
49152	3-1/8" Blue compound	30"-0-120** psi	
49157	3-1/8" Red pressure		
49158	3-1/8" Blue compound		
Unive	rsal Gauges		
UPC#	Description	Pressure scale	Refrigerants
49149	3-1/8" Red pressure	bar, KPa, psi	D 000
49150	3-1/8" Blue compound	bar, KPa, psi	R-600
49155	3-1/8" Red pressure		D 00
49156	3-1/8" Blue compound		R-32
Certified	d Gauges		
	3-1/8" Red pressure	0 - 500 psi	
49203	3-1/6 neu pressure	0 000 poi	D 10/00/10/0
49203 49204	3-1/8" Blue compound		R-12/22/134a
49204	3-1/8" Blue compound	30"-0-120** psi 0 - 500 psi	R-12/22/134a R-22/134a/404A
49204 49205 49206	3-1/8" Blue compound 3-1/8" Red pressure	30"-0-120** psi 0 - 500 psi	R-22/134a/404A
49204 49205 49206 49237	3-1/8" Blue compound 3-1/8" Red pressure 3-1/8" Blue compound	30"-0-120** psi 0 - 500 psi 30"-0-120** psi 0 - 800 psi	
49204 49205	<ul><li>3-1/8" Blue compound</li><li>3-1/8" Red pressure</li><li>3-1/8" Blue compound</li><li>3-1/8" Red pressure</li></ul>	30"-0-120** psi 0 - 500 psi 30"-0-120** psi 0 - 800 psi	R-22/134a/404A R-22/404A/410A
49204 49205 49206 49237 49238	<ul><li>3-1/8" Blue compound</li><li>3-1/8" Red pressure</li><li>3-1/8" Blue compound</li><li>3-1/8" Red pressure</li><li>3-1/8" Blue compound</li></ul>	30"-0-120** psi 0 - 500 psi 30"-0-120** psi 0 - 800 psi 30"-0-350*** psi 0 - 500 psi	R-22/134a/404A





#### °C - Celsius Gauges

#### UPC# Description Pressure scale Refrigerants 49107 3-1/8" Red pressure kPa and psi 3-1/8" Blue compound 49108 kPa and psi R-22/134a/404A 49169 3-1/8" Red pressure bar and psi 49170 3-1/8" Blue compound bar and psi 49109\* 3-1/8" Red pressure kPa and psi R-32/410A 49110\* 3-1/8" Blue compound kPa and psi 49153 3-1/8" Red pressure bar and MPa R-410A 49154 3-1/8" Blue compound bar and MPa 3-1/8" Red pressure 49131 bar and psi R-134a/404A/407C 49132 3-1/8" Blue compound bar and psi 49139 3-1/8" Red pressure psi R-22/404A/410A 49140 3-1/8" Blue compound psi 49141\* 3-1/8" Heat pump red dial 0 - 800 psi R-410A 49142\* 3-1/8" Heat pump blue dial 0 - 800 psi 49145 3-1/8" Red pressure bar and psi R-12/22/502 49146 3-1/8" Blue compound bar and psi 49147 3-1/8" Red pressure MPa 49148 3-1/8" Blue compound MPa R-32/410A 49159\* 3-1/8" Red pressure bar and psi 49160\* 3-1/8" Blue compound bar and psi 49163 3-1/8" Red pressure bar and MPa R-134a/404A/407C 49164 3-1/8" Blue compound bar and MPa 49165 3-1/8" Red pressure bar and psi R-12/134a/413A 49166 3-1/8" Blue compound bar and psi 49181 3-1/8" Red pressure bar and psi R-134a/404A/407F 49182 3-1/8" Blue compound bar and psi **Certified Gauges** 49231 3-1/8" Red pressure bar and psi R-134a/404A/407C 49232 3-1/8" Blue compound bar and psi 49245 3-1/8" Red pressure bar and psi R-12/22/502 49246 3-1/8" Blue compound bar and psi 49259 3-1/8" Red pressure bar and psi R-32/410A 49260 3-1/8" Blue compound bar and psi 49263 3-1/8" Red pressure bar and MPa B-134a/404A/407C 49264 3-1/8" Blue compound bar and MPa 49265 3-1/8" Red pressure bar and psi R-12/134a/413A 49266 3-1/8" Blue compound bar and psi 49269 3-1/8" Red pressure bar and psi R-22/134a/404A 49270 3-1/8" Blue compound bar and psi 49100 Replacement crystal

\* These gauges have °C and °F on dial.

WIRELESS AND ELECTRONIC INSTRUMENTS

## 3-1/2" (90 mm) LIQUID-FILLED MANIFOLD GAUGES (°F and °C) **RED AND BLUE**

With 1% accuracy (Class 1) calibration




Gauges are completely filled with glycerin for maximum protection from pulsation. Large 3-1/2" (90 mm) diameter gauge with refrigerants color-coded on the dials in bold numbers. Offset stem fits all major manifold brands.

- Now with zero adjustment
- 1/8" NPT Male connection
- Temperature rating of 0° to 122°F (-18° to 50°C)
- Calibrated to 1% accuracy (Class 1)

°F - Fahrenheit and °C - Celsius Gauges				
UPC#	Description	Pressure scale		Refrigerants
49511	3-1/2" Red pressure	0-500 psi (0 to 34 bar	)	B-22
49512	3-1/2" Blue compound	30"-0-120 psi (-1 to 8	bar)	N=22
49519	3-1/2" Red pressure	0-800 psi (0 to 55 bar	)	R-410A
49520	3-1/2" Blue compound	30"-0-300* psi (-1 to 2	21 bar)	N=410A
°F - Fahrenheit Gauges				
UPC#	Description	Pressure scale	Refri	gerants
49513	3-1/2" Red pressure	0-500 psi	D 22/-	13/2//0//
49514	3-1/2" Blue compound	30"-0-120 psi	R-22/134a/404A	
49515	3-1/2" Red pressure	0-800 psi	B-22//	1104
49516	3-1/2" Blue compound	30"-0-300* psi	R-22/410A	
49517	3-1/2" Red pressure	0-500 psi	R-134	a/404A/407C
49518	3-1/2" Blue compound	30"-0-120 psi	11 10-	4,404,74010
°C - C	elsius Gauges			
UPC#	Description	Pressure scale		Refrigerants
49521	3-1/2" Red pressure	0-500 psi (0 to 35 ba	-)	R-134a/
49522	3-1/2" Blue compound	30"-0-116 psi (-1 to 8	bar)	404A/407C

\*Features retard protection to 500 psi.



## 2-1/2" (68 mm) MANIFOLD GAUGES (°F and °C) RED AND BLUE Class B



- Steel case with 3-2-3% accuracy
- High-visibility dials colored temperature scales for easy reading;
- Flutterless<sup>™</sup> technology surge protector minimizes the needle pulsation for improved accuracy
- 1/8" NPT Male connection; calibration traceable to NIST standards

°F - Fahrenheit Gauges				
UPC#	Description	Pressure scale	Refrigerants	
49001	2-1/2" Red pressure	0 - 500 psi		
49002	2-1/2" Blue compound	30"-0-120** psi	R-12/22/502	
49013*	2-1/2" Red pressure	0 - 500 psi	D 104a	
49014*	2-1/2" Blue compound	30"-0-120** psi	R-134a	
49015	2-1/2" Red pressure	0 - 500 psi	R-22/134a/404A	
49016	2-1/2" Blue compound	30"-0-120** psi	n-22/134d/404A	
49035*	2-1/2" Red pressure	0 - 800 psi/kg/cm <sup>2</sup>	R-410A	
49036*	2-1/2" Blue compound	30"-0-300*** psi/kg/cm2	n-410A	
49051	2-1/2" Red pressure	0 - 500 psi	R-134a/404A/507	
49052	2-1/2" Blue compound	30"-0-120** psi	n-134a/404A/307	
49053*	2-1/2" Red pressure	0 - 55 bar (0-5.5 MPa)	R-410A	
49054*	2-1/2" Blue compound	-1 - 21 bar (-0.1 - 2.1 MPa)	n-410A	
49010	Replacement crystal			

\* These gauges have °C and °F on dial

\* Features retard protection to 350 psi.

\*\*\* Features retard protection to 500 psi

Note: Small screw in back is 6/32" x 5/32" Phillips pan head screw. Note: Gauges not meant to be used with nitrogen.

°C - C	°C - Celsius Gauges				
UPC#	Description	Pressure scale	Refrigerants		
49005	2-1/2" Red pressure	bar and psi	R-12/22/502		
49006	2-1/2" Blue compound	bar and psi	11-12/22/302		
49027	2-1/2" Red pressure	kg/cm <sup>2</sup> and psi	B-12/22/502		
49028	2-1/2" Blue compound	kg/cm <sup>2</sup> and psi	11-12/22/302		
49031	2-1/2" Red pressure	bar and psi	B-22/134a/407C		
49032	2-1/2" Blue compound	bar and psi	11 22/1040/4010		
49033	2-1/2" Red pressure	bar and psi	B-22/134a/404A		
49034	2-1/2" Blue compound	bar and psi			
49055	2-1/2" Red pressure	bar and psi	R-134a/404A/507		
49056	2-1/2" Blue compound	bar and psi			
49057	2-1/2" Red pressure	kg/cm <sup>2</sup> and psi	B-134a/404A/507		
49058	2-1/2" Blue compound	kg/cm <sup>2</sup> and psi			
49063	2-1/2" Red pressure	bar and psi	R-134a/404A/407C		
49064	2-1/2" Blue compound	bar and psi			
49010	Replacement crystal				

RECOVERY MACHINES

**CHARGING** SYSTEMS

HEATING

54

#### **HEAVY DUTY 2-1/2" BRASS MANIFOLD GAUGES (°F and °C)** With 1% accuracy (Class 1) calibration



Solid brass case and premium movements. Heavy duty phosphor bronze and stainless steel internal components for longer service life under severe use.

- Flutterless<sup>™</sup> technology with brass surge protector to minimize needle pulsation
- **PROTECTIVE GAUGE BOOTS** For 2-1/2" and 3-1/8" gauges



- 1/8" NPT Male connection
- · Calibrated to 1% accuracy
- Full view glass crystal


UPC#	Description	Pressure scale	Refrigerants	
49067	°F Brass pressure	0 - 500 psi	R-22/134a/404A	
49068	°F Brass compound	30"-0-120* psi	n=22/134a/404A	
49073	°C Brass pressure	0 - 500 psi	R-134a/404A/407C	
49074	°C Brass compound	30"-0-120* psi	n=134a/404/04/04010	
Certifie	d Gauges			
49199	2-1/2" Brass pressure	0 - 500 psi	B-22/134a/404A	
49200	2-1/2" Brass compound	30"-0-120* psi	n-22/134a/404A	
49010	Replacement crystal (polycarbonate) for old 49011, 49012			
49039	Glass crystal for brass gauge			
49040	Brass gauge ring			

\*Features retard protection to 350 psi. Note: Gauges are not meant to be used with nitrogen.

- Rubber boots slip easily around gauges to cushion and protect them from impact
- Fit 2-1/2" or 3-1/8" gauges without covering easy access recalibration screw
- Color-coded red or blue to match gauge

UPC#	Description
49090	2-1/2" Set of gauge boots
49091	2-1/2" Red protective gauge boot
49092	2-1/2" Blue protective gauge boot
49190	3-1/8" Set of gauge boots
49191	3-1/8" Red protective gauge boot
49192	3-1/8" Blue protective gauge boot
49087	Red solar gauge boot
49088	Blue solar gauge boot
49089	Set red and blue solar gauge boots





#### LOW PRESSURE DIAPHRAGM 2-1/2" GAUGES



- The bronze diaphragm is designed for better protection on incidental overpressure
- · Intended for low pressure applications only
- · Black steel case
- · Cannot be recalibrated

UPC#	Description	Range
78056	2-1/2" Barb type connection	0-10" W.C.
78061	2-1/2" Barb type connection	0-35" W.C.
78057	2-1/2" 1/4" NPT Male connection	0-10" W.C.
78066	2-1/2" 1/4" NPT Male connection	0-35" W.C.

#### **3-1/8" MECHANICAL VACUUM** GAUGES



Full range mechanical Bourdon tube steel gauges for determining system vacuum is more accurate than a compound gauge. All gauges are 1/8" NPT Male bottom connection.

• Larger to show vacuum more accurately in inches of mercury and Torr (or millibar)

CAUTION: Vacuum gauges must be handled carefully. Dropping, pressurizing and rough handling reduce their life.

UPC#	Size	Scale	Connection	Case
69044	3-1/8"	0-30" Hg & 760-0 Torr	1/8" NPT Male lower	Green
69045	3-1/8"	1000-0 millibar & 30-0" (Euro)	1/8" NPT Male lower	Green

#### 2-1/2" AMMONIA GAUGES With dual scale



Ammonia gauges are designed for use on manifolds and as permanent gauges on any system or equipment charged with ammonia. The Bourdon tube is made of 316 stainless. The dials show dual temperature and pressure scales. All gauges are equipped with restrictors to protect the gauges against pulsating pressure.

- 1/4" NPT Male connection
- · Black steel gauges
- Steel sockets
- Calibrated to 3-2-3% accuracy

UPC #	Description	Range
40201	2-1/2" Gauge with twist on polycarbonate crystal	30" - 0 - 400 psi °F and -0.1-0-28 bar °C
40202	2-1/2" Gauge with twist on polycarbonate crystal	30" - 0 - 150 psi °F and -0.1-0-10 bar °C
49010	2-1/2" Replacement crystal	

LEAK MONITORS AND DETECTORS

MACHINES RECOVERY

VACUUM PUMP **SYSTEMS** 

**CHARGING HOSES** VACUUM AND

HOSE ADAPTERS, Valves and Parts

**CHARGING** SYSTEMS

**HAUGES** 

ELECTRONIC WIRELESS AND

> **INSTRUMENTS** HEATING

## **WIRELESS AND ELECTRONIC INSTRUMENTS**





YELLOW JACKET®

# **Electronic Charging Scales**

Eliminates refrigerant transfer from tank to cylinder to system. The cylinder with refrigerant is weighed before and after charging. Charge directly into the system or recover from the system



SYSTEM TOOLS LEAK MONITORS AND DETECTORS

HEATING

**RECOVERY MACHINES** 

VACUUM PUMP SYSTEMS

VACUUM AND CHARGING HOSES

HOSE ADAPTERS, Valves and Parts

**CHARGING** Systems

GAUGES

INSTRUMENTS

LEAK MONITORS

HEATING

SYSTEM TOOLS

Electronic charging scales show the progress of the charge as it's happening, indicating when to close the valves and stop the charge. Works with any refrigerant in any system.

- Calibration standards traceable to NIST
- Removable control module on retractable 5' coiled cord
- Mechanical overload protection and "OL" alert on LCD
- Industrial grade circuitry for long life performance
- Minus (-) reading shows weight removed from the platform

Programmable electronic charging scales have added capabilities for automated, faster and more economical charging. Simply program the charging weight and the valve will close automatically when the charge is complete.

- Mesh filter in charging module protects solenoid valve from debris
- Low flow triggers automatic hold to extend solenoid life
- Schrader valve prevents backflow through solenoid

**Convert standard 68802 and 68800 scales to programmable with upgrade kits 68804 and 68805.** Each kit includes a charging module, power pack, instruction manual and larger carrying case to hold all parts.



UPC#	Description
68802	Electronic charging scale 110 lbs. (50 kg)
68812	Electronic charging scale 220 lbs. (100 kg)
68803	Programmable electronic charging scale 110 lbs. (50 kg)
68813	Programmable electronic charging scale 220 lbs. (100 kg)
68800	Metric electronic charging scale 50 kg (110 lbs.)
68810	Metric electronic charging scale 100 kg (220 lbs.)
68801	Metric programmable charging scale 50 kg (110 lbs.)
68811	Metric programmable charging scale 100 kg (220 lbs.)
68804	115V Upgrade kit
68805	230V Upgrade kit
68806	115V Adapter
68807	230V Adapter
68818	230V Adapter (UK)
68835	Replacement battery cover (black)
69089	Replacement battery cover (blue)
68808	Charging module

• Single point load cell strain gauge for long-term stability and accuracy



Full bridge configuration with four strain gauges for accuracy.

• Charging accuracy is equal to scale accuracy +/- 0.25 oz.

- Solenoid valve with 400 psi maximum operating pressure differential (MOPD) allows metering broad range of refrigerants
- Made in the USA





#### Specifications

Resolution: 0.1 oz./0.01 lb./0.01 kg Display: Sealed LCD with high resolution 0.5" characters Keypad: Moisture resistant membrane keypad with tactile metal domes Operating temperature range: 32° to 122°F (0° to 50°C) Storage temperature range: -4° to 158°F (-20° to 70°C) Power: 9V battery, battery life approximately 25 hours

Specifications: 110 lbs. (50 kg) scale

Platform size: 9" x 9" (228 mm x 228 mm)

Case size:  $15.5" \times 12.25" \times 3.25"$  (394 mm x 311 mm x 83 mm) Accuracy:  $\pm 0.5$  oz./  $\pm 0.03$  lb./  $\pm 0.015$  kg or 0.1% of reading, whichever is greater

Total unit weight: 9 lbs. (4.1 kg)

Specifications: 220 lbs. (100 kg) scale

Platform size: 11.3" x 11.3" (287 mm x 287 mm)

Case size: 18" x 13" x 4.25" (457 mm x 330 mm x 108 mm) Accuracy: ± 1.0 oz./ ± 0.06 lb./ ± 0.03 kg or 0.1% of reading, whichever is greater

Total unit weight: 12 lbs. (5.4 kg)



Model 68802 – 110 lbs. (50 kg) 9" x 9" (228 mm x 228 mm)

Model 68812 – 220 lbs. (100 kg) 11.3" x 11.3" (287 mm x 287 mm)

#### MANTOOTH WIRELESS VACUUM GAUGE AND P/T GAUGE COMBINATION



The YELLOW JACKET ManTooth-PTV (67023) shown above provides vacuum and high- and low-side P/T readings. This full set includes dual non-tethered pressure/temperature gauges, two wired temperature clamps, and one interchangeable vacuum gauge. The single ManTooth-PTV (67021) can be combined with an existing ManTooth P/T device (67001) for adding wireless vacuum capability and/or expanding it to a full system analysis tool. Simply update your ManTooth P/T app to version 2.0, connect to the 67020 hardware, and you're ready to go!

To enable mounting on 5/16" systems, add coupler 19221 (90°) or 19121 (straight).

#### **Product Features:**

- Interchangeable/removable vacuum gauge
- Easy-to-clean vacuum sensor
- Built-in Schrader cores for easy refrigerant charging
- Operates with and without hoses attached
- Two year warranty
- High impact glass reinforced housing
- Rechargeable LiPo battery for long battery life
- Robust/rugged vacuum sensor
- Integral magnet for mounting on framework
- Integrated rubber side grip for easy handling

#### App Features:

- Available in English, French, Spanish, Dutch, and German.
- Data logging to record and document values during servicing
- Improved connectivity and reconnect process if signal is lost
- Ability to download logged data for graphing in Excel
- For iOS and Android devices
- Backwards compatible with existing ManTooth Devices (excluding vacuum gauge)

UPC#	Description		
67020	ManTooth <sup>™</sup> -V (Vacuum only) with side grip		
67021	ManTooth <sup>™</sup> -PTV Single with side grip		
67023	ManTooth <sup>™</sup> -PTV Dual with side grip		
UPC#	Replacement Parts		
67030	Vacuum gauge		
67012	USB Cord		
67014	Carrying case		
93394	Tether cap		
19020	Hose gaskets (10 pak)		
19121	Straight 5/16" Flare quick connect x 1/4" Male coupler		
19221	90° 5/16" Flare quick connect x 1/4" Male coupler		
19302	Valve depressor (10 pak)		
19305	Schrader valve (10 pak)		

Pressure/Temperature Specification	ons
Pressure Sensing Resolution	0.1 psi, 0.1 bar, 1 kPa, 0.001 MPa, 0.01 kg/cm2
Pressure Sensing Accuracy	0.5% of full scale at 25°C; 1% of full scale 55°F to 130°F; 2% of full scale -40°F to 248°F
Working Pressure	0 – 700 psia (48.3 bar)
Proof Pressure	Tolerable pressure without internal damage 1000 psia
Burst Pressure	Tolerable pressure without loss of seal 1500 psia
Temperature Sensor Range (Instrument)	Sensing element: -40°F to 266°F (-40°C to 130°C); Max Cord temp: 176°F (80°C); Max Clamp Temp: 203°F (95°C)
Temperature Display Resolution	0.1°F or °C
Temperature Accuracy (Instrument)	±0.2°C (±0.36°F)
Working Temperature	-4°F to 160°F (-20°C to 71°C) Limited by battery
Storage Temperature	-4°F to 160°F (-20°C to 71°C) - for best battery performance do not store at over 100°F (38°C)
Working Humidity	0-95% RH (non-condensing)
IP Class	IP 50
Bluetooth Range	70-90 ft. (Class 1) or 30-40 ft. (Class 2) in most cases (varies depending on the Bluetooth capability
	of smart device used). Under perfect conditions (clear line of sight and low interference)
	communications can extend up to 300 feet.
Bluetooth Radio	Class 1 Bluetooth 2.1 Radio
Size and weight	6" long x 1.6" wide x 2.3" thick (15.3 x 4 x 5.8 cm); 0.5 lbs (225 grams)
Superheat and Subcool	Automatically calculated by the ManTooth App
Max. and Min. Pressures	Displays and records the maximum and minimum pressures
Refrigerant Database	98 NIST refrigerant profiles included; upgradeable
Screenshot Feature	Save pressure and temperature readings from your sessions; automatically organize
Temperature Sensors	Capable of measuring 2 temperatures using high accuracy NTC thermistors
Pressure Transducers	67001/67003 – one pressure transducer; 67002 – two pressure transducers
System Attachment	Very small internal volume minimizes refrigerant loss during system analysis.
Pressure Zeroing	Simple single button zeroing at the start of each session
Elevation Compensation	Enter elevation at the start of the session for effortless psia compensation
Battery	Rechargeable LiPo battery for 10+ hours continuous life
Vacuum Specifications	
Cord Length	Approximately 33"
Magnet Strength	8 lbs. holding force
Operational Temperature Range	10 – 122F 12 – 50C
Calibration	Calibration standards traceable to NIST
Resolution	.1 micron
Warm-Up Time and Response Time	Instant

# VACUUM PUMP SYSTEMS

HOSE ADAPTERS, VACUUM AND VALVES AND PARTS CHARGING HOSES

CHARGING Systems

VACUUM PUMP

**SYSTEMS** 

**CHARGING HOSES** 

**VALVES AND PARTS** 

SYSTEMS CHARGING

GAUGES

INSTRUMENTS

AND

DETECTORS

LEAK MONITORS

HEATING

HOSE ADAPTERS

VACUUM AND

#### **MANTOOTH WIRELESS DIGITAL** PRESSURE/TEMPERATURE GAUGE



The YELLOW JACKET<sup>®</sup> ManTooth<sup>™</sup> Wireless Digital Pressure/ Temperature Gauge provides wireless connection to your smart device so you can test the system without losing refrigerant (no hoses or manifolds necessary)!

The free downloadable ManTooth RSA app wirelessly calculates and displays the system's actual pressures, temperatures, superheat and subcooling in an easy-to-read color format on your iPhone<sup>®</sup>, iPad<sup>®</sup> or Android<sup>™</sup> device.

Additional Features:

- Built-in Schrader ports to easily adjust refrigerant charge
- Range up to 400' (unobstructed) •
- YELLOW JACKET ManTooth RSA app (free download) ٠
- Two-year warranty
- Screenshot feature allows you to save pressure and tempera-• ture readings from your sessions which can be automatically organized by location and unit being serviced
- Share screenshots via e-mail right from your phone •
- Easily track and store service history
- Rechargeable lithium polymer battery with 10 hours battery life

The ManTooth Single Pressure Wireless Digital P/T Gauge includes a single hardware device and clamp. Two single units can be purchased in a case by ordering Part #67003.

For dual pressure readings, use two of the 67001 ManTooth single pressure gauges or the 67002 ManTooth Dual Pressure Unit which comes with a P/T module, tether unit and two temperature probe clamps. This unit also includes a convenient carrying case which can be purchased separately for the single pressure unit.

UPC#	Description			
67001	ManTooth <sup>™</sup> Single Pressure Gauge (includes P/T Module with			
	boot, temperature probe clamp, and USB cable)			
67002	ManTooth <sup>™</sup> Dual Pressure Gauge Set (includes P/T Module and			
tether unit with boots, two temperature probe clamps,				
	USB cable in case)			
67003	Two (2) ManTooth <sup>™</sup> Single Pressure Gauges			
	(includes two P/T Modules with boots, two temperature probe			
	clamps, and two USB cables in case)			
UPC#	Replacement Parts			
UPC# 67010	Replacement Parts Clamp			
67010	Clamp			
67010 67012	Clamp USB Cord			
67010 67012 67013	Clamp USB Cord Blue boot			
67010 67012 67013 67014	Clamp USB Cord Blue boot Carrying case			
67010 67012 67013 67014 93394	Clamp USB Cord Blue boot Carrying case Tether cap			

#### **Specifications:** Pressure Sensing Resolution

Pressure Sensing Accuracy

Working Pressure **Proof Pressure** 

Burst Pressure

Temperature Sensor Range (Instrument)

Temperature Display Resolution Temperature Accuracy (Instrument) Working Temperature Storage Temperature Working Humidity IP Class Battery Life Range

**Bluetooth Radio** Size

Weight Superheat and Subcool

Max. and Min. Pressures

**Refrigerant Database** 

Screenshot Feature

**Temperature Sensors** 

**Pressure Transducers** 

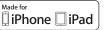
System Attachment

Pressure Zeroing

**Elevation Compensation** 

Battery





- iPhone and iPad are registered trademarks of Apple Inc., registered in the U.S. and

- IPhone and IPad are registered trademarks of Apple Inc., registered in the e.s. and other countries.
- Android is a trademark of Google Inc.
- The Bluetooth® word mark and logos are registered trademarks owned by Bluetooth SIG, Inc. and any use of such marks by Ritchie Engineering is under license. Other trademarks and trade names are those of their respective owners.

0.1 psi, 0.1 bar, 1 kPa, 0.001 MPa, 0.01 kg/cm<sup>2</sup> 0.5% of full scale at 25°C; 1% of full scale 55°F to 130°F; 2% of full scale -40°F to 248°F 0 - 700 psia (48.3 bar) Tolerable pressure without internal damage 1000 psia Tolerable pressure without loss of seal 1500 psia Sensing element: -40°F to 266°F (-40°C to 130°C) Max Cord temp: 176°F (80°C); Max Clamp Temp: 203°F (95°C) 0.1°F or °C ±0.2°C (±0.36°F) -4°F to 160°F (-20°C to 71°C) -4°F to 160°F (-20°C to 71°C) 0-95% RH (non-condensing) IP 50 10+ hours continuous 70-90 ft. (Class 1) or 30-40 ft. (Class 2) in most cases (varies depending on the Bluetooth capability of smart device used). Under perfect conditions (clear line of sight and low interference) communications can extend up to 300 feet. Class 1 Bluetooth 2.1 Radio 6" long x 1.6" wide x 2.3' thick (15.3 x 4 x 5.8 cm) 0.5 lbs (225 grams) Automatically calculated by the ManTooth App Displays and records the max and min pressures 98 NIST refrigerant profiles included; upgradeable Save pressure and tem perature readings from your sessions which can be automatically organized by location and serviced unit Capable of measuring 2 temperatures using high accuracy NTC thermistors 67001/67003 - one 67002 - two Very small internal volume minimizes refrigerant loss during system analysis. Simple single button zeroing at the start of each session Enter at start of session for effortless psia compensation Rechargeable LiPo battery





PTERS, VACUUM AND PARTS CHARGING HOSES

HOSE ADAPTERS, Valves and parts

CHARGING SYSTEMS

GAUGES

HEATING INSTRUMENTS

**SYSTEM TOOLS** 



#### **DIGITAL VACUUM GAUGE** Seven units of vacuum for confidence

This easy-to-use gauge shows that air and moisture have been removed from the system. Simple push of a button changes the display readout between 7 units of measurement. **Each displays** from atmosphere to 10 microns (bargraph indication above 25000 microns) of vacuum to let you know that your vacuum pump is clean and performing properly. If the sensor gets dirty, simply plug a new sensor into the gauge, run through a quick calibration process and be back on the job within minutes.



This product is protected by one or more of U.S. Patent Number: 6,779,350; 6,832,491; 7,073,346; 7,310,965; and 7,428,822.

- Unique patented thermal conductivity sensor automatically compensates for temperature
- Replaceable, cleanable, plug-in sensor (Part #69087) handles 450 psi positive pressure
- Displays seven different units of vacuum (microns, milliTorr, Torr, millimeters of mercury, millibar, kiloPascal and Pascal)
- 12" coiled sensor cord stretches to 24" for easy reach, connectivity and readability of display
- Low battery indicator
- Automatic shut-off after 20 minutes
- Calibration standards traceable to NIST
- 32° to 122°F (0° to 50°C) operating temperature range
- 14 oz. (392 g) with battery
- · Approximately 25 hours continuous battery life
- Accuracy ±20% of reading
- Made in the USA

# UPC#Description69086Hand-held vacuum gauge with fabric carry pouch69087Replacement sensor for older models without detachable cords69088Replacement cable for original version - not detachable40819Replacement cable for new version - detachable69101Replacement sensor and cord assembly69091Replacement fabric pouch

62

#### **SUPEREVAC<sup>™</sup> LCD VACUUM GAUGE** Full range from atmosphere to 1 micron

The SUPEREvac<sup>™</sup> LCD vacuum gauge combines thermocouple sensor technology with advanced electronics for precise readings and repeatability not found with thermistor sensors or analog meters.

Thermocouple technology has long been proven in laboratory and precision industrial instrumentation for sensing the deep vacuum range. Thermocouple sensors are factory calibrated and exhibit few of the electronic variances of thermistor sensors found in many other electronic gauges. Durable molded case with storage for sensor, cable and brass connector.

#### Specifications

69058 Replacement cord

-				
•	Response time: 3 seconds Calibration: Automatic			
	3 seconds			
	ble: 5.5' (167 cm) coiled			
	pnection: 1/4" Male flare			
	pressure: To avoid sensor damage, do not exceed 5 psig			
	temperature range: 32° to 120°F (0° to 49°C)			
, ,	.5" LCD with battery check			
	s shut-off: Yes			
	cell battery, 70 hours continuous battery life			
	ns: 9" x 12.25" x 2.37" (230 mm x 310 mm x 60 mm)			
	$\pm 20\%$ of reading			
	• •			
UPC#	Description			
69075	SUPEREvac <sup>™</sup> LCD vacuum gauge full range complete in case			
69067	Optional ball valve to add to sensor 1/8" NPT Female x 1/4" Female flare			
69071	Brass connector 1/4" Female flare x 1/4" Female flare			
69073	Replacement sensor for 69070, 69075			
19110	Optional coupler to add to sensor 1/8" NPT Female x 1/4" Female flare			



#### Thermocouple sensor features:

- No adjustments or warm-up. Stays calibrated after on/off switching and long evacuations
- Automatic battery compensation
- Automatic ambient temperature compensation
- Replacement sensor requires no calibration

#### LCD gauge features:

- Automatic off 20 minutes after power up and no change
- Normal handling and jarring will not affect the LCD reading
- Case protects electronic circuitry and sensor
- Calibration standards traceable to NIST
- Precision circuitry controls sensor and translates sensor input into micron readings
- Made in the USA

## **DIGITAL LCD ECONOMY VACUUM GAUGE**



This product is protected by one or more of U.S. Patent Number: 6,779,350; 6,832,491; 7,073,346; 7,310,965; and 7,428,822.

The digital LCD economy vacuum gauge indicates air and moisture have been removed from the system. Track down the 14 level bargraph from atmosphere to 25 microns to know that the system is clean and the vacuum pump is performing properly. Packaged complete with 9V alkaline battery and hanging hook.

- Unique thermal conductivity sensor automatically compensates for temperature with no calibration
- Simple On/Off controls
- Easy-to-clean sensor handles 450 psi positive pressure
- Rugged contractor-grade construction with tough ABS housing and solid state circuitry for accuracy
- Automatic battery saver shuts gauge off after 20 minutes with no reading changes
- · Low battery indicator
- Calibration standards traceable to NIST
- Patented technology
- Made in the USA

To keep the 69080 vacuum gauge accurate, it is best to avoid oil contamination. Keep the sensor vertical whenever possible and connect the gauge directly to the system, away from the pump.

UPC#	Description
69080	Digital LCD vacuum gauge with battery, hook and pouch
69081	Replacement soft-sided protective case
69079	Replacement battery door and screw
69095	Tee fitting

#### **REFRIGERANT ANALYZER** Speed, accuracy and portability





Built-in printer (68947) runs an instant receipt for convenient and accurate customer billing.

- Dispersive infrared technology quickly determines the weight concentrations of R-12, R-134a, hydrocarbons and air
- Analytical software identifies EPA SNAP approved blends, as well as illegal replacements and blends including propane and butane
- Quickly and automatically determines purity of R-12 and R-134a to help eliminate potential of human error
- Large, easy-to-read graphing display
- Rechargeable battery lasts all day
- Rugged portable case includes R-12 hose with 1/4" flare and R-134a with auto coupler

#### Specifications

Operating temperature range: 40° to 130°F Operating humidity: 0-95% RH non-condensing Display: 128 x 64 pixel LCD Resolution: 0.1% Output: Digital display and LEDs, optional printer module (internal) Power: 12V, via battery clips (optional power supply available) Weight: 8.0 lbs. Start to finish: 60 seconds

UPC#	Description
68940	HVAC Multi refrigerant analyzer
68941	R-134a Refrigerant analyzer; R-40 sensitive
68945	Refrigerant analyzer (R-12, R-134a, HC, and EPA SNAP approved blends)
68947	Refrigerant analyzer with printer
68948	Optional internal rechargeable battery kit with battery and 110V charger
68949	Optional 110/220V power adapter
68950	Thermal printer paper - 1 roll
68977	In line identifier replacement filter
68978	R-12 replacement hose
68979	R-134a replacement hose

## **POCKET THERMOMETERS**

1" and 1-3/8" dial thermometers are adjustable with a 5" stainless steel stem. Colored sheath with pocket clip.

- Individually calibrated
- Shock resistant

UPC#	Description
69251	1" Dial 0° to 220°F (12 pak)
69252	1" Dial 40° to 160°F (12 pak)
69253	1" Dial 50° to 550°F (12 pak)
69255	1-3/8" Dial -40° to 160°F (-40° to 70°C) (12 pak)
69256	1-3/8" Dial 0° to 220°F (-10° to 110°C) (12 pak)
69265	1" Dial 0° to 70°C (12 pak)





## **POCKET DIGITAL THERMOMETER**

Digital head rotates 180° for easy reading.

- On/off button
- Auto off after 10 minutes
- · Reading updates every second
- 5" (125 mm) stem

UPC#	Description
69107	Digital thermometer -58° to 302°F (-50° to 150°C)
69250	69107 display (12 pak)
69110	Battery

#### PISTOL-GRIP INFRARED THERMOMETER

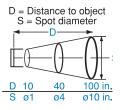
With wide measurement of -40° to 932°F, this easy-to-use tool is the effective choice for high or low temperature and refrigeration applications. For accuracy and resolution, the focal point is a tight 10:1 ratio with laser sighting.

- Selectable 3-point emissivity for simple set-up
- Backlight for dark area use
- °F/°C switchable
- ± 2% or 2°C accuracy
- 0.1°F resolution at -40° to 212°F (-40° to 100°C)
- Fast response time of 500 msec

#### UPC# Description

69228 Pistol-grip infrared thermometer





SYSTEM TOOLS

RECOVERY

S, VACUUM AND TS CHARGING HOSES

HOSE ADAPTERS, VALVES AND PARTS

**CHARGING** SYSTEMS

GAUGES

**INSTRUMENTS** 

LEAK MONITORS AND DETECTORS

#### **DIGITAL THERMOMETER PROBES Differential and single**

#### Single Probe "K" type:

- Single "K" type input
- °F/°C switchable
- Maximum and minimum hold
- · Low battery indicator
- Power off after 30 minutes

#### Differential "K" type:

- Dual "K" type thermocouple inputs
- T1, T2 or T1-T2 differential readings
- Resolution 1°

#### **Specifications**

Temperature range: -58° to 1999°F (-50° to 1300°C) Resolution: 0.1 or 1° Display: LCD 5/8" (16 mm) Operating temperature range: 32° to 120°F (0 to 49°C) Storage temperature range: -20° to 130°F (-29 to 54°C) Power: 9V, battery life approximately 200 hours Dimensions: 7.2" x 2.75" x 1.6" (180 mm x 70 mm x 40 mm) Accuracy: -58° to 1800°F ± (0.3% of reading  $+ 2^{\circ}F$ ; -50° to 982°C  $\pm$  (0.3% of reading + 1°C)



Description	Maximum temperature	Length	Response time (sec.)
Type "K" air probe (A)	1112°F (600°C)	4 ft. (1.21 m)	5
Type "K" 1.375 clamp-on probe (D)	248°F (120°C)	10 ft. (3.05 m)	3
Type "K" general purpose probe (E)	500°F (260°C)	3 ft. (0.91 m)	3
Type "K" surface probe (C)	1650°F (900°C)	4 ft. (1.21 m)	3
Type "K" puncture probe (B)	1112°F (600°C)	4 ft. (1.21 m)	12
	Type "K" air probe (A) Type "K" 1.375 clamp-on probe (D) Type "K" general purpose probe (E) Type "K" surface probe (C)	Description         temperature           Type "K" air probe (A)         1112°F (600°C)           Type "K" 1.375 clamp-on probe (D)         248°F (120°C)           Type "K" general purpose probe (E)         500°F (260°C)           Type "K" surface probe (C)         1650°F (900°C)	Description         temperature         Length           Type "K" air probe (A)         1112°F (600°C)         4 ft. (1.21 m)           Type "K" 1.375 clamp-on probe (D)         248°F (120°C)         10 ft. (3.05 m)           Type "K" general purpose probe (E)         500°F (260°C)         3 ft. (0.91 m)           Type "K" surface probe (C)         1650°F (900°C)         4 ft. (1.21 m)

#### ANEMOMETER



This hand-held instrument reads both air velocity and temperature simultaneously when balancing air conditioning/heating ventilation systems.

UPC#	Description
68915	Anemometer kit
68916	Replacement 2.75" (70 mm) diameter probe assembly

- Microprocessor controller
- · Calculates cfm air volume
- · Records minimum and maximum readings
- · Averages air velocity
- Display "hold" button freezes LCD reading
- °F/°C switchable
- Auto off after 20 minutes
- RS232 output

#### **Specifications**

- Air flow ranges: 125 4900 ft/min Resolution: 1 ft/min and 0.01 m/sec.
- Accuracy: ±2%
- Temperature: 14° to 122°F (-10° to 50°C) Resolution: 0.01°F and 0.1°C Accuracy: ±1.0°F (±0.6°C)
- Power: 9V battery, battery life approximately 100 hours
- Fan diameter: 2-7/8" (70 mm)

#### **DIGI-ALARM** THERMOMETER

Extended

steel probe.

reach stainless

DIGITAL THERMOMETER

**Digi-Alarm** 

Thermometer YELLOW 69239

This compact unit measures from -58° to 392°F (-50° to 200°C) and triggers an

alarm at the high and low programmed

• Key tone for operation confirmation

• Maximum/minimum temperature memory

• Automatic self test after battery installation

Measurement range: -50 to 200°C / -58 to 392°F

Accuracy: ±1°C between -19.9 to 119.9°C

±2°C between 120 to 199.9°C

+1.8°E between -3.8 to 183.8°E

±3.6°F between 248 to 391.8°F

Alarm resolution: 1° over full range

Display resolution: 0.1° over full range

Battery: Requires one 1.5 volt size AAA/UM4 or

Ambient temperature: 0 to 50°C / 32 to 122°F

CE

temperatures. No calibration °F/°C switchable Data hold function

Foldaway stand

**Specifications** 

otherwise ±3°C

otherwise ±5.4°F

Sampling rate: 1 second

equivalent (included)

INSTRUMENTS HEATING

#### UPC# Description

69239 Digi-alarm thermometer

65

#### **SUPERHEAT CALCULATION KIT**



Easily take an internal temperature reading for calculating system superheat.

- Read from -58° to 302°F (-50° to 150°C)
- °F/°C switchable
- Extract Schrader cores without opening system
- Remove broken Schrader cores
- · Chase damaged threads
- Replace cores
- Use as vacuum valve to increase flow and reduce vacuum and charging time
- Use to reduce recovery time
- Made in the USA

## **SLING PSYCHROMETER**

Measures wet and dry bulb temperatures of surrounding air for immediate conversion of readings to relative humidity percentage.

- · One piece unit in self-contained housing fits into your pocket
- · Calibrated and easy-to-read
- "Slide rule" scale built into case
- · Accurate to 1 percent of "Hygrometric Tables"



Does not	t contai	n mercury.
----------	----------	------------

UPC#	Description
69010	Sling psychrometer
69011	Replacement wicks (5 pak)
69015	Replacement thermometer

#### WATER-TYPE MANOMETER

Economical plastic tube manometer helps you set manifold pressure for natural or L.P. gas. Goes to -2" W.C. for newer systems.

- Strong magnet on manometer holds it in convenient upright position
- Includes tubing with fitting
- Made in the USA

#### UPC# Description

78070 -2" - 0 - 7-1/2" scale manometer 78075 -2" - 0 - 15" scale manometer 78071 Tubing with fitting 59511 Brass fitting only



#### **DIGITAL ELECTRONIC MANOMETER**



UPC#	Description
78052	Dual port digital electronic manometer
69089	Battery door
78071	18" Tubing with fitting
59511	Brass fitting only

The digital electronic manometer eliminates the mess and fragility of U-tubes or diaphragm type gas pressure gauges. This easy-to-use instrument provides a continuous display of the measured positive or negative pressure. Ideal for setting gas pressure at manifold, checking pressure, flue draft and air balancing. Kit includes battery, 18" tubing and brass fitting.

- · Display unit: inches of water
- -19.95" to 19.95" water gauge
- Accuracy: ±1.5% FS (±0.3 inches of water)
- 0.05" water column resolution
- Large LCD display
- • Automatic off
- Long battery life
- Made in the USA





#### Accessory set 18980.

UPC#	Description
69103	Superheat kit without accessory kit
69104	Complete superheat kit and accessories (as shown)
69106	Digital thermometer and nut - 40° to 230°F
69107	Pocket thermometer (made in China)
18975	Improved vacuum/charge valve
18978	Schrader rethreading accessory
18979	Broken Schrader remover accessory
18980	Accessory set - 2 piece
18997	Grappler rod and nut assembly

SYSTEM TOOLS

AND DETECTORS LEAK MONITORS

VACUUM PUMP **SYSTEMS** 

RECOVERY MACHINES

**CHARGING HOSES** VACUUM AND


HOSE ADAPTERS, VALVES AND PARTS

CHARGING **SYSTEMS** 

WIRELESS AND

**NSTRUMENTS** ELECTRONIC

#### DIGITAL PSYCHROMETER



Quickly measure humidity, dry bulb, dew point and wet bulb. No need to whirl a meter or refer to a chart for results.

- °F/°C switchable
- Data hold
- Auto power off
- Display relative humidity and temperature simultaneously
- Response time of 60 seconds to changes in humidity

#### **Specifications**

Temperature range: -4° to 122°F (-20° to 50°C) Resolution: 0.1°F/°C, 0.1% RH Operating temperature range: 4° to 122°F (-20° to 50°C) 0-100% RH Power: 2 AAA batteries Dimensions: 7" x 1-7/8" x 1" (178 mm x 48 mm x 25 mm) Weight: 2.65 oz. (75 g) Accuracy: Relative humidity functions ( $\pm$  3% RH at 25°C) Temperature  $\pm$  1°F (0.6°C) Sensors: Temperature: thermistor bead Humidity: polymer film (capacitance) Update rate: 2-6 seconds depending on function

UPC#	Description
69008	Digital psychrometer

## **FUEL OIL TEST KIT**



Determine pump efficiency, cut-off and suction, as well as analyze or troubleshoot burner efficiency. Kit includes 2" gauge, 30" 0-150 lb. scale and 12" hose with fittings.

UPC#	Description
78020	Complete fuel oil gauge kit
78021	2" Fuel oil gauge only
78023	Carrying case
78011	12" Hose - no valve opener
78024	Fitting set (4 pak)
78025	Adapter for 1/8" NPT
78031	2-1/2" Gauge, scale 30", 0-150 lbs.
78032	2-1/2" Gauge, scale 30", 0-300 lbs.
All gauges are 1/8" NPT.	

#### OIL PUMP VIBRATION ELIMINATOR



Reinforced rubber hose helps eliminate noise and vibration when installed in a heating system.

- 1250 psi (86 bar) minimum burst, 250 psi (17 bar) maximum working pressure
- Operating temperature -20° to 180°F (-28.8° to 82.2°C)
- Made in the USA

UPC#	Length	Description
78012	12"	3/8" Male flare x 1/4" NPT Male oil burner connector

## **TEST LEAD SETS**

Set of two leads 3' in length. Clips with red and black insulators each end. 120/240V – AC. 69532 and 69531 use 16-1 wire. 69530 and 69529 use 14-1 wire.



UPC#	Maximum amps	Clip size
69532	5 Amp	Small
69531	10 Amp	Medium
69530	10 Amp	Medium
69529	20 Amp	Large

## ADAPTER CORD – TEST CONNECTOR

A 12" lead using number 14-3 wire and Female plug one end. Three large clips other end with red, black and green insulators. 120/240V – AC.



UPC#	Maximum amps	Clip size
69522	15 Amp	Large



MACHINES

VACUUM PUMP SYSTEMS

#### **GAS PRESSURE TEST KIT**



Easier to use than a manometer, this compact kit helps you accurately set manifold pressure for natural or L.P. gas.


- Sensitive diaphragm gauge calibrated in inches of water column and ounces per square inch
- Improved lamination strength of diaphragm (bellows) to brass plate withstands higher over-pressure
- Tube nipple for easy connection to system manifold
- Two gauge ranges available
- Made in the USA

# **2" GAS TEST GAUGE** 1/2", 3/4" and 1" pipe



Easy-to-read gauge to test system pressure for leaks in new installations. Pressure drop indicates leakage. 0-30 gauge is in 1/4 lb. increments and 0-15 gauge is in 1/5 lb. increments. Brass threaded bell for leak tight connection.

UPC#	Description
78076	2" Test unit 0-15 lb. gauge 1/2" pipe
78077	2" Test unit 0-15 lb. gauge 3/4" pipe
78080	2" Test unit 0-30 lb. gauge 3/4" pipe
78087	2" Test unit 0-60 lb. gauge 3/4" pipe
78090	2" Test unit 0-100 lb. gauge 3/4" pipe
78078	Gauge 1/4" NPT Male 0-15 lb.
78081	Gauge 1/4" NPT Male 0-30 lb.
78091	Gauge 1/4" NPT Male 0-100 lb.
78079	2" Test unit 0-15 lb. gauge 1" pipe
78085	2" Test unit 0-30 lb. gauge 1" pipe
78095	2" Test unit 0-100 lb. gauge 1" pipe
78096	Schrader fitting 1/8" NPT Male x tire fitting (0.305" - 32)



The unique single bellows on brass plate design replaces the double bellows for a stronger seal that better resists over-pressure.

UPC#	Description
78055	Complete test kit – 0-10" W.C.
78056	Barb-fitting gauge - 0-10" W.C.
78057	1/4" NPT Male gauge - 0-10" W.C.
78060	Complete test kit – 0-35" W.C.
78061	Barb-fitting gauge - 0-35" W.C.
78066	1/4" NPT Male gauge – 0-35" W.C.
78062	Hose with nipple
78064	Brass barb-fitting
78065	Rubber nipple
78059	Gauge crystal
78063	Carrying case

# **3-1/2" GAS TEST GAUGE** 3/4" and 1" pipe



Larger 3-1/2" gauges are easier to read. Scale in psi and bar. Brass threaded bell for leak tight connection.

UPC#	Description
78084	3-1/2" Test unit 0-30 3/4" pipe
78086	3-1/2" Test unit 0-100 3/4" pipe
78088	3-1/2" Test unit 0-30 1" pipe
78089	3-1/2" Test unit 0-100 1" pipe
49422	Gauge only 3-1/2" test unit 0-60 psi
49421	Gauge only 3-1/2" test unit 0-30 psi
49424	Gauge only 3-1/2" test unit 0-100 psi

**CHARGING** SYSTEMS

**SYSTEM TOOLS** 

LEAK MONITORS AND DETECTORS

## **LEAK MONITORS AND LEAK DETECTORS**



YELLOW JACKET®

# **ACCUPROBE™ UV Leak Detector**

With electrolyte sensor, UV technology and Smart Alarm<sup>™</sup> indicator, this is the only tool you need for fast, easy and certain leak detection



WIRELESS AND Electronic Instruments

> HEATING INSTRUMENTS

Use the solid electrolyte sensor or UV technology (or both at the same time) to detect the more current and difficult HFC refrigerants such as R-134a, R-404A, R-407 and R-410A, in addition to all HCFC (R-22) refrigerants including SNAP approved hydrocarbon and HFO refrigerants, all with minimal chance of false alarms.

# ACCUPROBE<sup>™</sup> UV LEAK DETECTOR

Our solid electrolyte sensor technology reduces heat and gives the sensor longer life than traditional heated anode or heated diode detectors.

3 UV lights fluoresce between 395 and 415 nanometers.

The Smart Alarm<sup>™</sup> LED shows how big or small a leak is on a scale of one to nine:

- 1 to 3 less than 0.1 oz./yr.
- 4 to 6 0.1 to 0.5 oz./yr.
- 7 to 9 more than 0.5 oz./yr.

In addition to the Smart Alarm indicator, the AccuPROBE UV features low, normal and high sensitivity levels with visual and audible signals.

- If there is no response from the flashing tip or beeping signal at the preset normal sensitivity in the general area of a suspected leak, select high sensitivity
- High sensitivity will detect even low levels that could be missed with other detection systems
- Use low sensitivity as you move the tip over more defined areas of a system



The frequency of flashing from the electrolyte sensor tip increases as you get closer to a leak and refriderant concentration increases. The

audible alert, which can also be muted, increases in frequency and duration as concentration increases.

- Robust, ergonimic design is easy to use in close areas and extendable into hard-to-reach areas
- Long life, stable sensor
- Instantaneous response time
- · Clears in 12 seconds or less after exposure to a 1.75 oz (50g)/yr. leak
- Automatic calibration and reset to ambient
- Low battery indicator
- Microcontroller technology
- SAE J2791 certified, CE marked, EN 14624
- 24-month limited warranty
- Made in the USA

### **Specifications**

V

U

HCFC (1 HFO (1 Heated s Over 30 with mi no adju Maintena Body len Probe len Weight:	ty: -134a) 0.06 oz. (1.7g)/yr. (R-22) 0.03 oz. (0.9 g)/yr. 234yf) 0.15 oz. (4.3 g)/yr. solid electrolyte sensor: 00 hours service life inimal cleaning and istments ance required: None igth: 10.5" (270 mm) ngth: 17" (430 mm) 17 oz. (480 g) time: 20 seconds or less	Calibration: Automatic Response time: Instantaneous Power: 4 AA alkaline batteries, 4.5 hours continuous life Operating temperature range: 24° to 125°F (-4° to 52°C) Storage temperature range: -4° to 122°F (-20° to 50°C) Humidity: 0 to 95% RH non-condensing Approvals: SAE J2791, CE marked, EN 14624
JPC#	Description	
69336	AccuProbe UV	
59337	AccuProve IIV with global po	wersupply (US FILLIK ALL N7

69336	AccuProbe UV
69337	ACCUPROBE UV with global power supply (US, EU, UK, AU, NZ)
69338	АссиРкове UV - Japan
Access	sories and parts
69375	A/C Adapter - global power supply (US, EU, UK, AU, NZ) CE and GS approved
69383	Kit – sensor, filters and bottle
69384	Replacement sensor and filter
69385	Sensor filters (5 pak)
69386	Leak sensor bottle
69387	Carrying case with inserts
69388	Battery cover/screw (AccuProbe UV)

# ACCUPROBE<sup>™</sup> II LEAK DETECTOR



Low, normal and high sensitivity levels with audible signals to quickly and easily pinpoint leaks.



## **Specifications**

69385

69386

69387

69361

Sensor filters (5 pak)

Leak sensor bottle

Zipper pouch

Carrying case with inserts

Sensitivity: HFC (R-134a) 0.06 oz. (1.7 g)/yr. HCFC (R-22) 0.03 oz. (0.9 g)/yr. HFO (1234yf) 0.15 oz. (4.3 g)/yr. Sensor life: Over 300 hours service life with minimal cleaning and no adjustments		Probe length: 17" Weight: 15 Warm up time: 20 seconds or la Power: 4 AA alkaline batteries, 4.5 hours continuous life Approvals: SAE J2791, CE marked, EN 14624	
UPC#	Description		
69354	AccuProbe II leak detector		
69383	Kit - sensor, filter and bottle		
69384	Replacement sensor and filte	er	

ACUUM PUMP **SYSTEMS** 

**CHARGING HOSES** 

**VALVES AND PARTS** 

HOSE ADAPTERS

CHARGING SYSTEMS

GAUGES

WIRELESS

ANE

INSTRUMENTS

ELECTRONIC

INSTRUMENTS HEATING

VACUUM AND

# Tips for detecting system leaks with leak detector:

- Inspect entire A/C system for signs of oil leakage, corrosion cracks or other damage. Follow the system in a continuous path so no potential leaks are missed.
- Make sure there is enough refrigerant in the system (about 15% of system capacity or 50 psi min.) to generate pressure to detect leaks.
- 3. Check all service access port fittings. Check seals in caps.
- 4. Move detector probe at 1" per second within 1/4" of suspected leak area.
- 5. Refrigerant is heavier than air so position probe below test point.
- 6. Minimize air movement in area to make it easier to pinpoint the leak.
- 7. Verify an apparent leak by blowing air into suspected leak to clean the area and see if the leak remains.
- 8. When checking for evaporator leaks, check for gas in condensate drain tube.

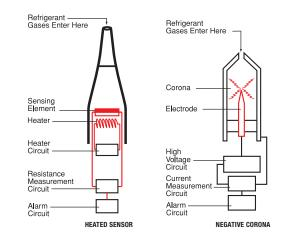
## ELECTROLYTE SENSOR OR NEGATIVE CORONA?

## **Electrolyte Sensor Leak Detectors**

When the electrolyte sensing element is exposed to refrigerant, an electrochemical reaction changes the electrical resistance within the element, causing an alarm. The sensor is refrigerant specific with superior sensitivity to all HFCs and HCFCs, and minimal chance of false alarms. When exposed to large amounts of refrigerant, which could poison other systems, the electrolyte sensor clears quickly and does not need recalibration before reuse.

## **Negative Corona Leak Detectors**

In the sensor of a corona detector, high voltage applied to a pointed electrode creates a corona. When refrigerant breaks the corona arc, the degree of breakage generates the level of the alarm. Sensitivity decreases with exposure to dirt, oils and water. False alarms can be triggered by dust, dirt specks, soap bubbles, humidity, smoke, small variations in the electrode emission, high levels of hydrocarbon vapors and other non-refrigerant variables.



# $\ensuremath{\textbf{H_2}}\xspace$ Detects 5% $\ensuremath{\textbf{H_2}}\xspace$ in 95% Nitrogen Tracer Gas



Many countries are now adopting laws that ban the use of refrigerants for system testing. The YELLOW JACKET H<sub>2</sub> was developed for the H<sub>2</sub> (95% nitrogen and 5% hydrogen) tracer gas mixture.

When used with the H\_2/nitrogen tracer gas mixture, the YELLOW JACKET H\_2 will detect leak rates less than 5 ppm.

- Long life, stable sensor
- Does not require rechargeable batteries
- Automatic calibration and reset
   to ambient
- Three adjustable sensitivity levels

## **Specifications**

Sensitivity: Less than 5 ppm Sensor life: Over 300 hours Response Time: Instantaneous Probe length: 17" Weight: 1.5 lbs. Warm up time: 20 seconds or less Power: 4 AA alkaline batteries, 8 hours continuous life

· Low battery indicator

True mechanical pump

Two-year warranty

Made in USA

CE Certified

Approvals: EN35422 and EN14624

UPC	# Description
6934	H2 leak detector
69342	Replacement sensor
69343	B Carrying case with inserts (grey)

# MICRO LED UV LEAK DETECTION KITS AND LAMPS For all A/C systems and lamps



Individual reflectors surround each of five LEDs recessed for protection in the stainless steel head.

- Long life LEDs
- · Constant ON switch
- Sealing locks out moisture
- AA Alkaline battery included (dispose of batteries via disposal practices in your area)
- Aluminum body

# UPC# Description 69782 395-415 nm wavelength UV LED flashlight 69784 Micro UV LED and dye kit for auto 69789\* Micro UV LED and dye kit for AC/R 69793 Replacement pouch for LED (for older style with black casing) 69794 Lithium battery (2 pak) (for older style with black casing) \* Not for direct injection into R-410A systems due to high pressure. Bulbs not replaceable.

RECOVERY

ŝ

CHARGING Systems

GAUGES

WIRELESS AND ELECTRONIC INSTRUMENTS

HEATING

# LARGE SYSTEM INJECTORS Systems with up to 32 gallons of lubricant



Self-contained injection system for inducing up to 16 oz. of universal AC/R dye into the largest systems. Add to the lo-side. Easily works on all system pressures to 300 psi. .35 oz. per stroke. Hose included with SealRight end.

- Recommended for R-410A
- Made in the USA

#### UPC# Description 69555 Large system injector 77950 Large system injector with coupler

# **CALIBRATED A/C SCREW INJECTION**

This 2 oz. injector is easy to refill and easy to operate. Calibrations are clearly marked on the injector. Connect to A/C lo-side and rotate handle. AC/R and auto models. Maximum port pressure of 250 psi.

UPC#	Description
69729	Universal screw injector (no hose)
69730	1/4" Calibrated A/C screw injector (with hose)
69731	Auto R-134a calibrated A/C screw injector with service coupler
69732	Auto R-134a calibrated A/C screw injector without service coupler
69723	1/4" replacement hose
69724	R-134a replacement hose

# **UNIVERSAL A/C DYE INJECTORS AND HOSE**



69730

Universal A/C dye injectors work in AC/R and auto A/C systems. Four 1/4 oz. applications of dye in each disposable tube make it economical, fast and clean. Hose features back flow check valve.

- Maximum system port pressure of 80 psi
- Not for direct injection into R-410A systems due to high pressure
- Made in the USA

## UPC# Description

69702 Hose plus 2 injectors for AC/R 69703 Auto R-134a hose, coupling and injectors 69705 Injector hose with SealRight

US Patent # 6,164,348

# **DYE AND OIL INJECTORS**



Body and cap are rugged aluminum with an "O" ring seal. 1/4" Male fitting at one end with Schrader. A ball valve for control on other end with a short length of hose. Valve depressor in 1/4" Female end. 600 psi working pressure.

Saves time on many applications:

- Add oil to system
- · Put oil in after changeout
- Add scanner fluorescent solution
- · Add additives to system
- · Refrigerant sampling
- Recommended for R-410A
- Made in the USA

UPC#	Description
69559	1/4 oz. Oil injector
69560	1/2 oz. Oil injector
69561	2 oz. Oil injector
69562	4 oz. Oil injector
69563	"O" ring 1/4 and 1/2 oz. injector (5 pak)
69564	"O" ring 2 and 4 oz. injector (5 pak)
69722	Replacement hose

# **UNIVERSAL A/C DISPOSABLE INJECTORS**

Universal disposable 1 oz. applicator for fast economical dispensing. Universal dye for all common refrigerants and oils. Two 1/2 oz. applications for regular split systems or four 1/4 oz. applications for small appliances or auto A/C.



- Less costly and faster than many other methods
- · One dye minimizes inventory
- No back-up refrigerant to move dye into system
- Maximum system port pressure of 80 psi
- · Not for direct injection into R-410A systems due to high pressure
- Made in the USA



Easy to use: connect to system, push in plunger, then disconnect


UPC# Description 69700

1 oz. (30 ml) Injector (6 pak) (12 residential applications/case) 69721 1 oz. (30 ml) Injector (2 pak) (4 residential applications/package) 69727 1 oz. (30 ml) Injector

**SYSTEMS** 

**VALVES AND PARTS** 

**HOSE ADAPTERS** 



# **UNIVERSAL A/C DYE SOLUTIONS**



Universal dye for A/C systems with mineral, alkyl benzene or polyol ester lubricants.

- · Field proven and sold worldwide
- · Passed thermal stability tests
- One dye for AC/R systems
- Raw material QC assures dye uniformity

## UPC# Description

69711	1/4 oz. (7.5 ml) Universal A/C (24 pak)
69708	1/2 oz. (15 ml) Universal A/C (12 pak)
69709	1 oz. (30 ml) Universal A/C (6 pak)
69710	2 oz. (60 ml) Universal A/C (6 pak)
69712	8 oz. (240 ml) Universal A/C
69713	8 oz. (240 ml) Universal A/C (6 pak)
69803	1 gal. (3.78 L) Universal A/C

Oil/fluid and coolant dyes available on page 75.

## DYE APPLICATION AMOUNTS

## **Application**

Small appliance A/C or refrigerant systems Larger systems

## System size in lbs. of refrigerant

Up to 4.9 lbs. (2.22 kg) Up to 25 lbs. (11.34 kg) Above 25 lbs. (11.34 kg)

## Universal dye amount

0.25 oz. (7.5 ml) 0.5 oz. (15 ml) 0.5 oz. (15 ml) per gallon of oil

Not recommended for systems with internal temperatures below -40°F. Compatible with mineral, alkylbenzene, ester and PAG oil systems.

# FLUORESCENT SCANNER SOLUTIONS Technology to match refrigerant and system volume





Different concentrations of fluorescent solutions are available to match the refrigerant volume in a system.

• Operating temperature is -40°F for all solutions and -100°F for alkylbenzene systems

Large\*'

4 (16 oz.)

• When working on split systems, use solution 3 even if system has 10 lbs. or less of gas







- 01 Systems with up to 2.9 lbs. gas
- 1 Systems with 1 to 4.9 lbs. gas
- 2 Systems with 5 to 9.9 lbs. gas
- 3 Systems with 10 to 25 lbs. gas
- 4 Large systems use 1/4 oz. per gallon of oil in system
  - Use on all split systems. \* Only bottles are available for systems with over 75 lbs. of refrigerant.

Disposable pre-filled tubes

For large systems add 1/4 oz. #4 solution per gallon of oil.

Injectors sold as 6 paks.

#4 solution sold as individual bottles





VACUUM PUMP SYSTEMS

**CHARGING SYSTEMS** 

WIRELESS AND

**INSTRUMENTS** ELECTRONIC

**NSTRUMENTS** HEATING

74

# **FLUORESCENT SOLUTIONS** For non-refrigerant applications



The oil and fluid dye solution is for finding leaks in oilbased applications. Use 1 oz. per 2 gallons of oil.

- Pin point leaks in milling machines and hydraulic systems such as cherry pickers
- Find seal and gasket leaks in engines, compressors and transmissions
- Locate leaks in gasoline or diesel fuel equipment, offset printing presses, injection-molding machines, locomotive engine oil coolers and oil-cooled chillers

**H<sub>2</sub>O (water) solution** glows blue at leak sources in large closed-loop water systems. Use one pint per 1,000 gallons of water.

• Detect leaks in storage tanks and other high volume containers, as well as

# **COMBUSTIBLE GAS DETECTOR** With ultra-sensitive, long life sensor



Detects all hydrocarbon and other combustible gases including propane, methane, butane, industrial solvents and more.

asociated piping, valves condensers,

Detect water leakage in any enclosed

circulatory system or static system that

1 oz. (30 ml) Oil and fluid dye (6 pak)

8 oz. (240 ml) Oil and fluid dye

**YELLOW JACKET solutions** 

meet or exceed applicable

**ASHRAE and ANSI tests** 

and SAE standard J2297 for

R-134a UV leak detection.

1 oz. (30 ml) Oil and fluid dye (24 pak)

sprinker systems, pumps, etc.

can be pressurized or agitated

Description

Made in the USA

UPC#

69733

69734

69735

Unit is preset at normal sensitivity, but you can switch to high or low. Slow beeping indicates that unit is warmed up. Frequency increases when a leak is detected until an alarm sounds when moving into high gas concentration. The Smart Alarm<sup>™</sup> LED indicates leak size.

If no leak is detected in a suspected area, select high sensitivity. This will detect even low levels in the area. Move the tip over more defined areas, and you will be alerted when the tip encounters the concentration at the leak source.

- Ultra-sensitive sensor detects less than 15 ppm methane and better than 12 ppm for propane. Performs equally well on a complete list of detectable gases including acetylene, butane and isobutane
- Automatic calibration and zeroing
- Sensor replacable after full service life
- Smart Alarm LED shows how big or small a leak is on a scale of one to 9.
- 24-month limited warranty (12-month warranty on sensor)
- Made in USA

**CLEANERS** 



## Scan-off UV Cleaner

Water-based biodegradable spray cleans scanner solution from system.

## Natural Degreaser

Heavy duty biodegradable degreaser removes scanner solution from system.

## Hand Cleaner

Cleans solution from hands.

UPC#	Description
69698	19 oz. Natural degreaser #01020
69699	16 oz. Hand cleaner
69696	8 oz. Scan-off solution
69697	8 oz. Scan-off solution (12 pak)

• Hydrocarbon

refrigerant

Marine bilges

• Arson residue

(accelerants)

Manholes

Air quality

• Heat exchangers

## **APPLICATIONS:**

- Internal gas lines/pipes
- Propane filling stations
- Gas heaters
- Combustion
   appliances

# Specifications

Warm up time: 25 seconds Power battery: 4 AA alkaline batteries, 20 hours continuous life Probe length: 17" (43.17 cm) Sensor life: 500 hours Body length: 10.5" (26.67 cm) Weight: 16 oz. (0.45kg) Operating temperature range: 32° to 110°F (0° to 43°C)

UPC#	Description
69371	Replacement sensor
69372	Replacement sensor cover
69373	Combustible gas detector with case
69387	Carrying case – blow molded
69379	Battery cover and screw (2003-2011)
69347	Battery cover and screw (2011)

VACUUM PUMP SYSTEMS

**CHARGING** SYSTEMS

75

# SENSOR FOR LEAK MONITORING SYSTEMS



RECOVERY

68091

**VALVES AND PARTS** HOSE ADAPTERS,



Semi-conductor technology makes YELLOW JACKET monitoring systems an attractive alternative to electrochemical or infrared systems.

- · Factory calibrated for R-404Å (call factory for other refrigerants)
- · Sensors mount to any flat vertical surface
- For point detection, mount sensor(s) near the most likely leak source
- For perimeter detection, sensors surround the potential leak area
- Operating temperature range of -20 to 122°F (-29 to 50°C)
- · Refrigerant sensors for most common CFCs, HFCs and HCFCs, plus R-134a, R-404A, R-410A and R-407C
- · Should not be used with refrigerants that have an Occupational Exposure Limit of less than 300ppm

# **RELAY EXPANDER BOX**



Enables the four or six sensor controller to individualize response to each sensor, e.g. sensor one is set to activate a fan and auto dialer while other sensors activate different response systems. If sensor one detects a leak, only its corresponding systems are activated. The other sensors remain in monitoring mode and will respond individually if a leak is detected in their specific area.

# INTEGRATED AREA MONITOR



Sensor and controller are combined into a single, compact unit that can be hard wired into any outlet or power supply to detect leaks in the area.

The unit emits a continuous siren and constant red LED illumination at about 1000 ppm. This early warning allows time to find the leak while refrigerant concentration is still low. With adjustable delay, the monitor waits up to 15 minutes to avoid false alarms before signaling. Siren can be switched off.

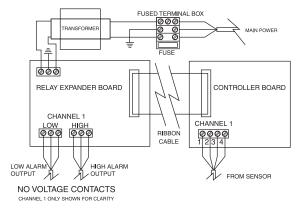
## Specifications

Relays: Dry contact switch; 10 amp at 120/250V max Sensor: 4.3" x 2.2" x 0.9" (109 mm x 56 mm x 23 mm) Sensors can be hard wired up to 200' from controller Power LED: Green Sensor cable: Use 4 conductor, unshielded cable, 22 AWG or larger\* (0.25" O.D. maximum) Power: 120V/60 Hz or 230V/50-60 Hz Operation: Constant power-on and fault monitoring Reset: On two level unit, automatic on low level; manual on high level \*Check your local building code for additional requirements specific to your application.

#### UPC# Description

68091	120V Refrigerant sensor for two level monitor
68099	120V Monitor key switch set

## Typical Installation



# UPC# Description

1200	
68028	Four sensor expander box (ribbon cable connector)
68029	Six sensor expander box (ribbon cable connector)

Two voltage-free relays can activate ventilation or remote alarms, or report to control systems. The monitor can also be connected to dedicated 16-unit panel (indefinitely expandable by connecting control panels).

- 3.4" x 5.8" x 2.4" (86 mm x 147 mm x 61 mm)
- · For use in living spaces, marine and mechanical rooms

UPC#	Description
68050	Integrated area monitor 115V
68051	Integrated area monitor 220/240V
68052	Control panel 115V
68053	Control panel 220/240V



VELLOW JACKET® Deluxe 45° Flaring Tool

A full range 1/8" to 3/4" O.D. flaring tool for soft copper



CHARGING SYSTEMS VI

GAUGES

WIRELESS AND Electronic Instruments

> HEATING INSTRUMENTS

LEAK MONITORS AND DETECTORS

SYSTEM TOOLS

78

# **DELUXE 45° FLARING TOOL**



- Designed with the new R-410A system requirements in mind
- Self-centering yoke grips without marring or constricting tube
- Automatic tube height gauge for correct tubing height
- Multi-faceted burnishing cone produces a burnished flare seat for a positive seal
- Easy-to-use with four basic steps
- Made in the USA

Note: To improve grip on copper, all moving parts including the wing nut threads, wing nut mating threads and feed screw threads must be oiled regularly. Failure to do so may result in tubing slippage, undersize flares and damage to the tool.



1. With cone up, open the two dies of the clamping yoke



3. Insert tubing until it touches the height gauge



2. Select sizes on underside of dies to match tubing O.D



4. Turn the feed screw to flare the tubing

UPC#	Description	
60278	Deluxe flaring tool for 1/8" to 3/4" O.D.	
60214	Replacement wing nut	
60268	Replacement grip	
60269	Wing nut and bolt	
60273	Burnishing cone and pin	
60274	Yoke assembly	

## **R-410A Flare Diameters**

- Installation instructions for systems using R-410A vary between manufacturers with respect to 45° flares. Some require the larger flares produced by the Deluxe 45° Flaring Tool (60278) while others prefer the rolled flare produced by the eccentric cone flaring tool
- Instead of the standard 1/4" (7/16-20 thread, 1/4" O.D.) fitting for air conditioning systems, some manufacturers are moving to 5/16" (1/2-20 thread, 5/16" O.D.) to differentiate fittings and avoid misconnections. These fittings can often be found on mini split systems

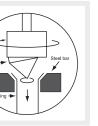
## Maximum Diameter of Flare Cone (Average)

Flare size	SAE spec produced by most flaring tools	Some R-410A mfgr. specs produced by 60278
1/8"	0.181"	*
3/16"	0.248"	*
1/4"	0.327"	0.358"
5/16"	0.406"	*
3/8"	0.488"	0.520"
1/2"	0.622"	0.654"
5/8"	0.748"	0.776"
3/4"	0.917"	0.945"

\* These tube sizes are not used by some R-410A equipment manufacturers. The Deluxe Flaring Tool 60278 adopts the SAE standard for these sizes

# **ECCENTRIC CONE FLARING TOOL**





**WIRELESS ANI** INSTRUMENTS ELECTRONIC

GAUGES

Off-center hardened steel cone with 45° flare produces a rolling action for uniform flare walls without galling in 3/16" to 3/4" O.D. tubing.

- Large feed screw handle for smooth turning with little effort
- Black oxide-finished steel flaring bars are heat-treated for durability and secure grip on tubing
- Recommended for soft materials such as copper and aluminum
- · Built-in clutch release to prevent over-torguing

UPC#	Description
60295	Flaring tool with eccentric cone for 3/16" to 3

3/4" O.D.

VACUUM PUMP **SYSTEMS** 

**CHARGING HOSES VACUUM AND** 

**VALVES AND PARTS** HOSE ADAPTERS

SYSTEMS CHARGING

Universal designed bar will hold

all inch and metric size tubing up

• Flare bar is compact and easy

Multi-faceted cone rolls out

precise 45° flare and burnishes

• Flare is formed above flare bar

to use in tight spaces

# **45° FLARING TOOLS** 3/16" to 1-1/8"







- 60210 heavy-duty is designed for tight spaces
- 60230 heavy-duty flares on tubing up to 3/4"
- 60290 large is designed to flare on tubing up to 1-1/8"
- Hardened steel flaring bar to resist tube slippage
- · Forged steel yoke that slips over bar and locks with a turn
- Precision threaded feed screw and long handle
- Chrome finish

## UPC# Description

60210	Heavy-duty flaring tool for 3/16," 1/4," 5/16," 3/8," 7/16," 1/2," 5/8" O.D.		
60212	Flaring bar only for 60210		
60230	Heavy-duty flaring tool for 1/2," 5/8," 3/4" O.D.		
60232	Flaring bar only for 60230		
60213	Yoke for 60210 up to 5/8" flare		
60214	Wing nut		
60233	Yoke for 60230 up to 3/4" flare		
60290	Large flaring tool for 3/4," 7/8," 1," 1-1/8" O.D.		
60293	Flaring yoke for 60290		
60292	Flaring bar for 60290		
The only replaceable parts are those listed above.			

# **FLARE/BURNISH TOOL**



Multi-faceted cone rolls a precise flare and simultaneously burnishes it on brass, copper and aluminum.

UPC#	Description
60270	Flare/burnish tool for 3/16" to 5/8" O.D.
60271	Flare yoke only for 60270
60272	Flaring bar for 60270
The only repl	aceable parts are those listed above.

# **UNIVERSAL 45° FLARE/BURNISH TOOL**

to 5/8" (16 mm).

simultaneously



UPC# Description 60275 Universal flaring tool for 3/16" to 5/8" O.D. 60276 Flaring bar only for 60275 Flaring yoke only for 60275 60277 The only replaceable parts are those listed above.

# LIGHTWEIGHT SWAGE/FLARE KIT



The aluminum body and bar makes this half the weight of traditional steel designs.

- Six guick-change positions for flaring soft copper and aluminum tube
- The chrome finish of the swaging pin allows for an easy flare operation
- Strong aluminum bars each hole flare tested more than 1000 times.
- Swage pin sizes are molded into the case for easy organization
- · Quick connect on yoke saves time during pin/cone changing
- · Built-in slide gauge to easily meet desired flare sizes without the guesswork.
- One yoke for both flaring and swaging
- · Blow-molded carrying case included

UPC#	Kit Swaging/Flaring Sizes	
60430	Inches: 6 positions for 1/4, 5/16, 3/8, 1/2, 5/8 and 3/4" O.D. tube	
60431	Inches: 6 positions for 1/4, 5/16, 3/8, 1/2, 5/8 and 3/4" O.D. tube Metric: 6 positions for 6, 8, 10, 12, 16 and 18 MM O.D. tube; hex	
wrench included		
UPC#	Replacement Parts	
60428	Replacement case for 60430/60431	
60432	Lightweight 60430/60431 bar, inch	
60433	Lightweight 60431 bar, metric	
60434	Replacement yoke for 60430/60431	
60435	6 mm swage pin for 60431	
60436	8 mm swage pin for 60431	
60471	10 mm swage pin for 60431	
60437	12 mm swage pin for 60431	
60438	16 mm swage pin for 60431	
60451	18 mm swage pin for 60431	
60452	Flaring cone for 60430/60431	
60472	1/4" swage pin for 60430	
60473	5/16" swage pin for 60430	
60474	3/8" swage pin for 60430	
60477	1/2" swage pin for 60430	
60478	5/8" swage pin for 60430	
60479	3/4" swage pin for 60430	

MACHINES

CHARGING SYSTEMS

WIRELESS AND **NSTRUMENTS** ELECTRONIC

> **INSTRUMENTS** HEATING

## **SWAGING AND 45° FLARING TOOL** 1/2" to 1-1/8" 0.D.



• 60453 mid-size swages and flares for 1/2", 5/8" and 3/4" O.D. tubing



 60455 large-size swages and flares for 3/4", 7/8" and 1-1/8" O.D. tubing

# **SWAGING AND 45° FLARING TOOL** 3/16" to 3/4" 0.D.



This combination tool both flares and swages soft or annealed copper and similar materials.

- Six hardened and plated alloy steel adapters are interchangeable to convert sizes and functions
- Slip-on self-centering steel yoke has a feed screw with extra long handle
- Deeply knurled adapters
- Flaring bars are hardened and chrome plated for durability
- Kit comes complete with six swage adapters, flaring cone, two flaring bars, yoke and a deluxe case

## UPC# Description

60440	Swage/flare kit complete for 3/16" to 3/4" O.D.
60450	Case only
60451	Case insert only
60444	3/16" and 3/8" Adapter
60439	1/4" Adapter
60445	5/16" Adapter
60446	1/2" Swage adapter
60447	5/8" Swage adapter
60448	3/4" Swage adapter
60449	Flare cone for 3/8" to 3/4" - 45° adapter
60442	"C" clip and nut
60441	Handle/feed screw
60443	Complete yoke 60440/60453
60212	Flare bar for 3/16" to 5/8" O.D.
60232	Flare bar for 1/2" to 3/4" O.D.

#### 60453 Swage/flare kit complete for 1/2" to 3/4" O.D. 60446 1/2" Swage adapter 60447 5/8" Swage adapter 60448 3/4" Swage adapter 60449 Flare cone 1/2" to 3/4" 60443 Complete yoke for 60440/60453 Flare bar 1/2" to 3/4" O.D. 60232 60455 Large swage/flare kit complete 3/4" to 1-1/8" O.D 7/8" Swage adapter 60457 60458 1-1/8" Swage adapter Flare cone 3/4" to 1-1/8" 60459 60456 Complete yoke for 60455 60292 Flare bar 3/4" to 1-1/8" O.D. 60441 Handle screw assembly 60442 "C" clip and nut

# **FLARING/CUTTING KITS**

UPC# Description



A wide variety of heavy-duty tool kits for flaring 3/16" to 3/4" O. D.

60260



Description

UPC#

60240

60230 60250

60260

# **ELECTRIC/MANUAL LIGHTWEIGHT FLARING TOOL**



UPC#	Kit Swaging/Flaring Sizes	
60241	Inches: 6 positions for 1/4, 5/16, 3/8, 1/2,	
	5/8 and 3/4" O.D. tube	
60242	Metric: 6 positions for 6, 8, 10, 12, 16 and 18 MM O.D. tube	
UPC#	Replacement Parts	
60433	Lightweight 60431 bar, metric	
60433 60434		
	Lightweight 60431 bar, metric	

For super fast flaring, remove the top handle and replace with an electric drill bit.

O.D. with 60210 flaring tool, 60101 cutter, case, instructions

- For use with electric/power drill (with torque adjusted function only.
- Handle included for for manual flaring.

Full range 45° flaring kit for 3/16" to 3/4" O.D.

Full range 45° flaring/cutting kit for 3/16" to 3/4" O.D. same as 60240 with 60101 cutter, case, instructions

with yoke, two bars, case, instructions 45° Flaring tool only for 1/2" to 3/4" O.D.

45° Flaring/cutting kit for 3/16" to 5/8"

- Side handle locks movement of the yoke assembly during flaring.
- The hardened, polished eccentric cone of with 45° flare produces a rolling action for uniform flare walls without galling in 1/4" to 3/4" O.D. tubing.
- Built-in clutch release to prevent over-torquing.

VACUUM PUMP

SYSTEMS

VACUUM AND CHARGING HOSES

**VALVES AND PARTS** 

**CHARGING** SYSTEMS

GAUGES

WIRELESS AND

ELECTRONIC INSTRUMENTS

HOSE ADAPTERS

# TUBING EXPANDER/SWAGER For 5/16" to 1-5/8" O.D.







With long handles for comfortable leverage, easily expand 5/16" to 1-1/8" O.D. soft copper and aluminum tubing in seconds. Select from nine expander heads to attach to the front of the handles.

- Precise swaging on the job
- Re-round deformed tubes and fittings
- Salvage shorts and scrap to make couplings
- Handles, tapered expanding pin, and other moving surfaces heat treated for durability
- Use on 0.063" wall soft copper and aluminum to 1-5/8" O.D. (anneal hard copper prior to use)
- Use on 0.047" wall soft steel to 7/8" O.D.
- Kit includes six expander heads; three optional sizes sold separately

#### Sets in case UPC# Description 60407 Expander kit with handles; heads for 3/8", 1/2", 5/8", 3/4", 7/8", 1-1/8" tubing O.D.; deburring tool, carrying case, instructions 60412 Expander handles Nut and bolt 60405 Expander handle hinge bolt (9 mm) 60410 60411 Blue case 60427 Steel roller 60429 Drive pin

Expander heads				
UPC#	Description	Maximum wall thickness	Swage depth	Segment stretch
60413*	5/16" Expander head	0.039"	0.24"	—
60414	3/8" Expander head	0.039"	0.35"	0.06"
60415 1/2" Expander head 0.04		0.047"	0.43"	0.06"
60416	5/8" Expander head	0.047"	0.57"	0.06"
60417	3/4" Expander head	0.047"	0.59"	0.06"
60418	7/8" Expander head	0.047"	0.71"	0.06"
60420	1-1/8" Expander head	0.063"	0.77"	0.90"
60422*	1-3/8" Expander head	0.063"	0.77"	0.90"
60424*	1-5/8" Expander head	0.063"	0.77"	0.90"
* Ontional sizes sold sonaratoly				

\* Optional sizes sold separately.

## **HYDRAULIC TUBE EXPANDER KIT** • Hydraulic power • Eliminates fittings





# PUNCH-TYPE SWAGING TOOL



- Expands one end of copper tubing for connecting same size tubes
- Heat-treated and plated alloy steel
- Made in the USA

Swaging sets		
UPC#	Description	
60475	Set – 4 piece in pouch for 1/4", 3/8", 1/2" and 5/8"	
60476	Set – 5 piece in pouch for 1/4", 5/16", 3/8", 1/2" and 5/8"	
60461	Set with clamping bar and 6 punches 3/16" to 5/8"	
60462	Clamping bar only	



Single tools		
Description		
Multi-swage punch, 6 sizes 3/16" to 5/8"		
3/16" O.D. punch		
1/4" O.D. punch		
5/16" O.D. punch		
3/8" O.D. punch		
1/2" O.D. punch		
5/8" O.D. punch		
3/4" O.D. punch		
7/8" O.D. punch		

- Lightweight and portable
- · Easy one-hand operation

UPC#	Description
60493	Deluxe hydraulic expander kit: heads for 3/8", 1/2", 5/8", 3/4", 7/8", 1-1/8", 1-3/8" and 1-5/8" tubing O.D.; small cutter, tube reamer, carrying case and instructions
60497	Hydraulic expander kit: heads for 3/8", 1/2", 5/8", 3/4", 7/8", 1-1/8"; carrying case and instructions
60495	Replacement expander pin 3/8" to 1-5/8"
60498	Replacement case
60499	Replacement grease tube
60413-24	Replacement expander heads (see above)

HOSE ADAPTERS, Valves and Parts

**CHARGING** SYSTEMS

WIRELESS AND

ELECTRONIC

HEATING

LEAK MONITORS AND DETECTORS

**TOOLS** 

# VACUUM PUMP SYSTEMS

# **RATCHET HAND TUBE BENDER**





Easy one hand bending of 1/4" to 7/8" soft copper and soft aluminum. Hard copper must be annealed before bending.

- Quick change bending mandrels and shoes
- Trouble free ratchet mechanism
- Index marks to locate bends
- Complete tube bender kit includes all items required to bend 1/4", 5/16", 3/8", 1/2", 5/8", 3/4" and 7/8" tubing



UPC#	Bending radius	Description
60331	—	Complete kit
60325	—	60331 kit and 60342 bending mandrel kit
60326	1"	1/4" O.D. bending mandrel
60327	7/8"	5/16" O.D. bending mandrel
60332	1-3/16"	3/8" O.D. bending mandrel
60333	1-3/8"	1/2" O.D. bending mandrel
60334	1-15/16"	5/8" O.D. bending mandrel
60335	2-13/16"	3/4" O.D. bending mandrel
60336	3-3/8"	7/8" O.D. bending mandrel
60329	_	Crossbar assembly complete - 3/4" to 7/8"
60330	-	Crossbar assembly complete - 1/4" to 5/8"
60338	—	Plastic carrying case
60339	—	Ratchet body
60342	—	Reverse bending mandrel
UPC#	Replacen	nent parts for 60331
60101	Small cutte	r for 1/8" to 1-1/8" O.D.
60161	Tube reame	r for 1/16" to 1-3/8" O.D.
60328	Lever screw	/ (20)*
60339	Ratchet boo	dy (10)*
60340	Ratchet bar	(9)* and catch bolt (14)*
60344	Catch pin (	13)* and spring (15)*
60345	Catch lever	(16)*
60346	Flat spring	(17)*
60347	Feed lever (	19)*
60348	Wing nut so	rew (8, 11)*
60349	Tension spr	ing (18)*
* Designates the call out number for the nexts disgram on the CO221 instruction short		

# **FULL RANGE HEAVY DUTY TUBE BENDERS** For 1/4" to 7/8" radius



Make fast bends on almost every size of soft copper, brass, aluminum, steel and soft stainless steel tubing to 180°.

**60390** is a compact three-in-one bender for 1/4," 5/16" and 3/8" O.D. tubing. Calibrated markings for bends up to 180° help you duplicate angles.

Conforms to Fed. Spec. GGG-B-191-a Type III, Class 2.

UPC#	Bending radius	Description
60390	15/16"	1/4", 5/16", 3/8" 3-in-1 Tube bender
60373	9/16"	1/4" Tube bender
60374	11/16"	5/16" Tube bender
60375	15/16"	3/8" Tube bender
60377	1-1/2"	1/2" Tube bender
60378	2-1/4"	5/8" Tube bender
60379	3"	3/4" Tube bender
60380	3-1/4"	7/8" Tube bender

# SPRING TUBE BENDER For 1/4" to 7/8"





Spring benders slip over soft copper and aluminum tubing during bending to help prevent tube collapse.

- · Silver-plated finish
- Conforms to Fed. Spec. GGG-B-191-a Type IV

UPC#	Description
60354	1/4" O.D. bending spring
60355	5/16" O.D. bending spring
60356	3/8" O.D. bending spring
60357	7/16" O.D. bending spring
60358	1/2" O.D. bending spring
60359	5/8" O.D. bending spring
60360	3/4" O.D. bending spring
60361	7/8" O.D. bending spring
60351	Set-6 sizes-1/4", 5/16", 3/8", 7/16", 1/2" and 5/8" O.D.
60352	Set-4 sizes-1/4", 3/8", 1/2" and 5/8" O.D.
60353	Set-4 sizes-1/2", 5/8", 3/4" and 7/8" O.D.

\* Designates the call-out number for the parts diagram on the 60331 instruction chart.

# **MINI-SPLIT TOOL KIT**



The YELLOW JACKET Mini-Split Tool Kit addresses many of the special requirements found in mini-split installation manuals.

- R-410A service tools
- Takes the guesswork out of finding the right tool for the job
- · Meet manufacturers' specifications on mini-split installations and repairs
- 60991 for domestic and 60992 for international service technicians

Each kit includes:

- Heat Pump Manifold
  - Designed to handle all mini-split refrigerants and pressures (including heating modes) (R-410A only on 60992)
- 60" PLUS II Hoses

Rated for 400 psi (276 bar) minimum burst and 800 psi (55 bar) maximum working pressure.

- 60991 (RYB) 1/4" with 1/4" flare fittings
- 60992 1/4" with 1/4" flare flare fittings (Y), 1/4" x 5/16" (R&B) and; (Red) 1/4" Female flare on manifold connection and 1/4" female flare on angled service end.
- Eccentric Cone Flare Tool

Creates high quality flares for 3/16" to 3/4" O.D. tubing

- Hex Key Set
  - Mini-Split Hex Keys 5/32", 3/16", 5mm and 6mm
- Vacuum/Charge Valve with Side Port
  - 60991: 5/16"x1/4"x1/4" (18986)
  - 60992: 5/16"x5/16"x5/16" (18985)
- 45° R-410A Coupler 5/16" Female Quick Coupler x 1/4" Male Flare (60992 only)
- Tube Cutter and Deburring Tool
- Adjustable Torque Wrench
  - 60652 Eight head Kit includes: 60991: 16, 17, 21, 22, 24, 26, 27 and 29 mm flare nuts
  - 60650 Six head kit includes: 60992: 17, 22, 24, 26, 27 and 29 mm flare nuts
- 16" Tool Bag
  - Durable nylon bag with strap and over 25 pockets

UPC#	Description
60991	Mini-Split tool kit with tool bag (R-22/407C/410A Heat pump manifold)
60992	Mini-Split tool kit with tool bag (R-410A Heat pump manifold)
60990	16" Tool bag

# **PRECISION TORQUE WRENCH**



Designed to accommodate the full range of ductless mini-split flare nut sizes and torque requirements.

Easier-to-use and more adjustable than other flare nut torque wrenches on the market.

Precision torque wrench for exact tightening to 10-80 N-M or 7.4-59 ft. lb.

- · Adjustable in Newton-meters and foot-pound.
- Six interchangeable open end adapters.

60650 (6 Heads): Sizes: 17, 22, 24, 26, 27 & 29 mm 60652 (8 Heads): Sizes: 16, 17, 21, 22, 24, 26, 27 & 29 mm

- The N-M and foot-pound (FT-LB) scales are marked on the barrel of the wrench for easy and permanent reference.
- The micrometer-type sleeve is easy to read and allows accurate pre-set torque values to be set. When the set torque is reached, the wrench produces an audible click and a slight, safe release of tension to prevent over tightening.
- This product has been designed to be tough, durable and easy to use. It comes supplied in a blow-molded storage and carry case.
- Accurate within 4% when measured per BSEN 26789 & ISO 6789 & ASME BI07.14M & DIN3122 regardless of the open end adapter head used.



The N-M and foot-pound (FT-LB) scales are marked on the barrel of the wrench for easy and permanent reference.

UPC#	Description
60650	Torque wrench kit - 6 heads
60652	Torque wrench kit - 8 heads

VACUUM PUMP SYSTEMS

RECOVERY

IS, VACUUM AND RTS CHARGING HOSES

HOSE ADAPTERS, ALVES AND PARTS

**CHARGING** SYSTEMS

GAUGES

VIC

WIRELESS AND

HEATING

LEAK MONITORS AND DETECTORS

ELECTRONIC INSTRUMENTS

• 7

# SERVICE WRENCHES



Standard reversible ratchet wrench with square openings: 1/4" and 3/16" at one end; 3/8" and 5/16" at other end.



Heavy-duty features a heavier handle and larger gear. Stronger gear teeth are combined with strong reversing mechanism for long service life.

Square opening 3/16" and 1/4" at one end; 3/8" and 5/16" at other end.



Knuckle saver design for convenience in tight areas. Square opening 1/4" and 3/16" one end; 3/8" and 5/16" at other.



Reversible wrench for larger service valves. 3/8" square one end; 1/2" square at other.



7" heavy-duty reversible ratchet wrench with hex openings 1/2" and 9/16" at one end; square 3/16" and 1/4" at other end.

Service wrenches		
UPC#	Description	
60613	Straight service wrench	
60618	Heavy-duty service wrench	
60616	Off-set service wrench	
60615	Refrigeration wrench for large valves	
60612	7" Heavy-duty wrench	
60003	60613 (50 pak)	
60006	60616 (50 pak)	
60008	60618 (42 pak)	

CAUTION: Do not use cheater bars.

# **SERVICE WRENCH AND ADAPTER**

Combination service wrench and hex adapter for accessing liquid and suction based valves on residential and commercial units up to 7.5 tons. Heat-treated hex works for 3/16" and 5/16" hex valves. Black oxide plated. New adapter for some York and Coleman units.





UPC#	Description
60609	Hex key adapter
60610	60613 service wrench and 60609 adapter
60638	Shorter 3/16" and 5/16" hex key adapter

# KNUCKLE-SAVER<sup>™</sup> HEX WRENCH SETS Three-piece or five-piece



The offset design saves knuckles in tight places.

- · Accurately sized and broached ends for correct fit
- · Heat-treated critical wear parts for long life
- Finger control reversing
- · Chrome plated for durability
- Made in the USA

UPC#	Description	Hex sizes
60630	Set - 5 wrenches	1/4" to 7/8"
60631	Set - 3 wrenches	1/4" to 9/16"
60633	Ratchet wrench	1/4" x 5/16"
60634	Ratchet wrench	3/8" x 7/16"
60635	Ratchet wrench	1/2" x 9/16"
60636	Ratchet wrench	5/8" x 11/16"
60637	Ratchet wrench	3/4" x 7/8"

# **SPORLAN VALVE WRENCH**



Spanner end tightens packing nut around super heat adjustment stem. 1/8" square end adjusts Sporlan solenoid valves with manual lift stems as on Series B6 and E6 through MA 50. Also 3/16" square at same end for expansion valves. UPC# Description

60617 Sporlan valve wrench



VACUUM PUMP SYSTEMS

**CHARGING HOSES** 

**VALVES AND PARTS** HOSE ADAPTERS,

CHARGING SYSTEMS

GAUGES

WIRELESS AND

INSTRUMENTS ELECTRONIC

**INSTRUMENTS** 

HEATING

LEAK MONITORS AND DETECTORS 60101

VACUUM AND

# **TUBE DEBURRING TOOL**

For fast deburring, rotate blade.





UPC#	Description
60163	Deburring tool with spare blades
60164	Replacement blade for 60163
60165	Economy deburr for 60139 tube cutter
60166	Economy deburr for 60146 tube cutter

## **TUBE REAMER/BURR** REMOVER

Steel blades remove inner and outer burrs.

damaged flare

UPC#	Description
60161	Tube reamer - 1/16" up to 1-3/8" O.D.

· Fold away steel reamer with turned cutting edge for deburring

· Small and large sizes available

1-31, 64. Type II, Class 1.

· Flare cut-off groove for quickly removing

· Conforms to Fed. Spec. GGG-C-771-d,

# PREMIUM TUBE CUTTERS



Retracted



Fxtended

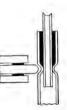


Enclosed precision feed mechanism for

easy, smooth cutting.

- · Wide rollers with flare cut-off groove for convenience. Ground surface for easy rolling
- · Wheel retracts into cutter body to save 1" in cutting radius
- · Textured finish is easy to grip and hold
- · Alloy steel wheels have a sharper cutting wheel edge for less burr on copper, aluminum and mild steel tubing
- · Wheels are pinned to rotate in either direction without the screw backing out
- Corrosion-resistant finish on lightweight aluminum frame





blunt wheel to roll down the tube O.D. UPC# Description

Description

60101 Small cutter\* for 1/8" to 1-1/8" O.D. 60102 Large cutter\* for 1/4" to 1-5/8" O.D. Constrictor/cutter for 1/4" to 1-1/8" O.D. 60103

Small Mini for 1/8" to 5/8" O.D.

Mini-cutter for 1/4" to 7/8" O.D.

Big Mini for 1/4" to 1-1/8" O.D.

Spare parts listed on page 88.

UPC#

60160

60121

60142

Spare parts listed on page 88.

# **HEAVY DUTY MINI-CUTTERS**



Mini-cutters are compact yet easy to grip and feature large rollers and flare cut-off groove.

Mini-cutter 60121 for heavy-duty cutting from 1/4" to 7/8" O.D.

Small Mini 60160 cuts 1/8" to 5/8" with a turning radius of only 1-3/16".

Big Mini 60142 cuts from 1/4" to 1-1/8" O.D.



<<u></u>
— 1-3/16" turning radius for 60160





- . "I beam" design uses aluminum alloy for both strength and light weight
- · Wide body has long rollers to hold tubing and includes a flare cut-off groove
- Contoured handle for easy gripping also holds spare cutter wheel
- Separate deburr tool slides into cutter body

# **PIPE CUTTER** For black iron



UPC#	Description
60131	6 lb. pipe cutter for 1/8" to 2" pipe
60132	Pipe cutter wheel for 60131

UPC#	Description
60139	Tube cutter for 3/8" to 2-5/8" O.D.
60146	Large tube cutter for 2" to 5-1/8" O.D.
60165	Replacement deburr tool for 60139
60166	Replacement deburr tool for 60146
60136	Individual/Retainer screw
60172	Handle screw for 60139
60173	Handle and screw for 60139
60174	Spring for 60139

Cuts black iron pipe more cleanly and quickly than other types of cutters. Cast iron body holds heat-treated steel cutter wheel.

- Fine pitch threads assure easy cuts on black pipe
- · Large rollers for clean right angle cuts

# **HEAVY DUTY PIPE WRENCH**

UPC#	Description
60641	8 in. pipe wrench
60642	10 in. pipe wrench
60644	14 in. pipe wrench
60645	18 in. pipe wrench
60646	24 in. pipe wrench



Designed for strength and durability with maleable iron construction. Instant grip and release jaws are heat treated and non-replaceable.

# **PVC AND POLYETHYLENE PIPE CUTTER**



- Easy ratchet action and unique hooked tube-gripping jaws give an easy and clean cut
- Steel alloy blade is replaceable, repairable and heat-treated for long life

UPC#	Description
60190	PVC pipe cutter up through 3/4"
60191	PVC pipe cutter up through 1-1/4"
60152	PVC pipe cutter up through 2-1/8"
60193	Replacement blade for 60190
60194	Replacement blade for 60191
60155	Replacement blade for 60152

# **CAPILLARY CUTTER**





Cleanly cut capillary tubing without flattening or constricting tubing.

UPC#	Description
60195	Capillary cutter



## **TIPS FOR CUTTING**

Cutters are designed for different applications and materials, and must be used properly for optimum performance.

- Tubing cutters are designed for softer thinner-wall materials such as copper, aluminum and brass. The wheel is designed very specifically with a sharp edge for quick cutting
- Black iron pipe cutters are larger in size and use fine pitch threads and large rollers for clean right-angle cuts

To ensure lasting tool performance, use the correct cutters for copper and pipe cutters for black iron pipe.

MACHINES RECOVERY

SYSTEMS

HOSE ADAPTERS, Valves and Parts

WIRELESS AND Electronic Instruments

INSTRUMENTS

HEATING

LEAK MONITORS AND DETECTORS

UPC#	Qty	Pkg*	UPC#	Qty	Pkg*	Description	Cutter
60098	1	В	60099	10	В	Cutter wheels for stainless	60101, 60102, 60103
60079	1	В	60097	5	В	Pin and clip for wheel	60101, 60102, 60103
-	_	-	60094	5	В	Clip only for pins above	60101, 60102, 60103, 60122
60093	1	В	-	_	—	Package one each wheel, pin, clip	60101, 60102, 60103
60100	1	В	60107	10	В	Cutter wheels for copper	60101, 60102, 60103, 6016
60106	1	В	60117	10	В	Constrictor wheels	60101, 60102, 60103
60077	1	В	60095	5	В	Reamer screw and washer	60101, 60102, 60103
60078	1	В	60096	5	В	Reamer	60101, 60102, 60103
60108	1	В	60129	5	В	Screw for knob	60101, 60102, 60103
60074	1	В	60075	5	В	Screw for cutter wheel	60121
60072	1	В	60073	10	В	Cutter wheels	60121
60080*	1	В	60125*	5	В	Screw for cutter wheel	60121, 60123
60120*	1	В	60116*	20	В	Cutter wheels	60121, 60142
60144	1	В	60143	5	В	Cutter blade pin and clip	60142
60124	1	В	60115	10	В	Cutter wheels	60139
60136	1	-	60140	5	_	Screw/retainer	60139
60172	1	В	_	_	_	Screw for handle	60139
60174	1	В	_	_	_	Spring for shaft	60139
60165	1	_	_	_	_	Replacement deburr tool	60139
60147	1	В	60148	5	В	Cutter wheels	60146
60141	1	В	60149	5	В	Screws for cutter wheels	60146
60166	1	-	-	_	_	Replacement deburr tool	60146
60110	1	В	60088	10	В	Cutter wheel	60122 and 60160
60081	1	В	60085	10	В	Screw	60122 and 60160
60110	1	В	60088	10	В	Spare cutting wheel	60122 and 60160
60081	1	В	60085	10	В	Spare screw	60160
60111	1	В	60089	10	В	Cutter wheel for Imperial	75015 174-F, 274-F, 312-FB, 374-F TC 1000, TC 1020, TC 2050
60112	1	В	60090	10	В	Cutter wheel for stainless Imperial	75046 174-F, 274-F, 312-FB, 374-F TC 1000, TC 1020, TC 2050
60082	1	В	60086	10	В	Screw for Imperial	74762 174-F, 274-F, 312-FB, 374-F TC 1000, TC 1020, TC 2050
60113	1	В	60091	10	В	Cutter wheel for Imperial	74761 206-FA
60083	1	В	60087	10	В	Screw and nut for Imperial	77511 206-FA

\* For old model with Ritchie imprint.

# **SERVICE COUNTER KIT**



Kit quantities only. Order individual parts and paks for restocking from chart.

Service counter cutter parts kit 60130				
UPC#	Qty	Description	Cutter	
60130		Counter selection - tube cutter main	tenance kit as below	
60179	1	Kit box only with label - empty		
60100	3	Cutter wheels for copper		
60079	3	Pin and clip for wheel		
60077	3	Reamer screw and spacer	60101	
60078	3	Reamer	60102	
60106	3	Constrictor wheel	60103	
60098	3	Cutter wheel for stainless		
60108	3	Screw for knob		
60120	6	Cutter wheels	60121 (old)*, 60142	
60072	3	Cutter wheels	60121 (new)*	
60080	3	Cutter wheel screw and retainer	60121 (old)*	
60074	3	Cutter wheel screw and retainer	60121 (new)*	
60144	3	Cutter pin and clip for wheel	60142	
60124	3	Cutter wheels	60139	
60136	3	Cutter wheel screw and retainer	60139	
60110	3	Spare cutting wheel	60160	
60081	3	Spare screw	60160	

\* 60121 (old) model with Ritchie imprint. \* 60121 (new) model with YELLOW JACKET imprint.

# **RETAINING RING PLIERS – COMBINATION INTERNAL/EXTERNAL**

Compact pliers for use on SealRight<sup>™</sup> coupler with interchangeable tips.



- Six point broached jaw for accurate tip alignment. Adjustable for hex tips
- High handle-to-jaw ratio for increased mechanical advantage
- Easy-to-use just set lever to "internal" or "external"
- Adjustable stop for efficient internal ring installation and prevention of external ring damage
- Spring return for easy control
- Includes pouch with five pairs of alloy steel replaceable tips and hex wrench

Works on internal and external retaining rings where bearings are used, where a shaft must be held in a bore, under the dashboard and more.

UPC#	Description
60593	Small pliers for 1/4" - 1" (8 mm - 26 mm) internal rings; 1/8" - 1" (3 mm - 26 mm) external rings
60596	Replacement tip set for 60593: straight 0.023" (0.6 mm), 0.036" (0.9 mm), 0.047" (1.2 mm); 90° 0.036" (0.9 mm), 0.047" (1.2 mm)

# **HEX KEYS**

All hex keys from 1/20" to 5/16" are premium 8650 heat-treated steel alloy for rugged use.

- Chamfered square cut ends for easy socket insertion
- Corrosion-resistant finish
- Patented organizer case with identifying slots that lock keys in place when not in use
- Ball end keys ease tightening of fasteners where sockets are up to 30° off axis. Provides fast full socket engagement where regular hex keys cannot do the job





	Desci		
UPC# Standard end	Size	Length	UPC# Ball end
60670	12 piece se	t with case	60685
60669	Metric – 12 piec	e set with case	—
	All individual keys	below are 10 paks	
60671	1/20"	2.8 inches	60686
60672	1/16"	3.0 inches	60687
60673	5/64"	3.2 inches	60688
60674	3/32"	3.4 inches	60689
60675	7/64"	3.6 inches	60690
60676	1/8"	3.7 inches	60691
60677	9/64"	3.9 inches	60692
60678	5/32"	4.1 inches	60693
60679	3/16"	4.5 inches	60694
60680	7/32"	4.9 inches	60695
60681	1/4"	5.1 inches	60696
60682	5/16"	6.0 inches	60697
60683	-	Case	60698

# **12" HEX KEY WRENCHES**

- Heat-treated
   for long life
- Chamfered ends for easy insertion into sockets
- Black finish

-11	1	77
1		

UPC# 25 per pkg.	Size		UPC# Individual
60750		cs. Hex key wre s all sizes belov	,
60757	5/64"	1-3/4"	60857
60758	3/32"	1-3/4"	60858
60760	1/8"	1-3/4"	60860
60762	5/32"	1-3/4"	60862
60763	3/16"	1-3/4"	60863
60764	7/32"	1-3/4"	60864
60765	1/4"	1-3/4"	60865

# FOLD-UP HEX KEY SETS



Locate the correct key size easily. For rugged use, each key is premium 8650 heat-treated steel alloy.

- Chamfered square cut ends for easy socket insertion
- Corrosion-resistant finish
- Smooth one-piece handle with sizes clearly marked
- Keys snap to work position for leverage and fold into handle for compact storage
- Replacement keys available

UPC#	Description
60700	Hex key set - 8 sizes - 1/20", 1/16", 5/64", 3/32", 7/64", 1/8", 9/64", 5/32"
60710	Hex key set - 9 sizes - 5/64", 3/32", 7/64", 1/8", 9/64", 5/32", 3/16", 7/32", 1/4"

VACUUM PUMP

SYSTEMS

VACUUM AND CHARGING HOSES

HOSE ADAPTERS, VALVES AND PARTS

CHARGING

GAUGES

INSTRUMENTS

LEAK MONITORS

# **FAN BLADE PULLER**



All steel design includes a 15/16" hex head and 5/8" shaft milled back 1-1/2" and undersized for 1/2" shaft opening. A self centering alignment tool is included.

Four fingers attach to the fan blade. For durability they are made of hardened 4140 chrome moly steel.

- Remove squirrel cage type blower wheels
- Pull off fan blades
- Remove pulleys or sheaves
- Fits 1-3/4" hub maximum (will work on a 10" pully if the diameter is less than 1-3/4")

Comes with 8 screws, 4 for hex key and 4 for wrench.

UPC#	Description
60590	Fan blade puller complete
60591	Replacement "fingers" (4)
60592	Bolt for 60590

# **PINCH-OFF TOOLS**

60665 will pinch off and reround 1/4", 5/16", 3/8" and 1/2" copper. 60661 pinches off copper and other lines quickly. Trigger release. 60666 is a ViseGrip<sup>®</sup> pinch-off tool.



60665 Bar-style pinch-off and reround tool	UPC#	Description
	60665	Bar-style pinch-off and reround tool
60661 Plier type pinch-off tool	60661	Plier type pinch-off tool
60666 ViseGrip® pinch-off tool	60666	ViseGrip® pinch-off tool

# **REFRIGERANT RECOVERY PLIERS**



The fastest and easiest way to evacuate refrigerant before disposal of a unit.

- Snaps onto refrigerant line and punctures large hole for immediate and maximum full flow to recovery unit
- One adjustable tool fits all sizes from 3/16" to 7/8" O. D. hard tubing
- Replaceable hardened steel needle

UPC#	Description	
60667	Refrigerant recovery pliers	
60668	Replacement needle and gasket	
19022	Replacement gasket only (5 pak)	

# HAND-HELD REFRACTOMETER







Place sample liquid on prism and close cover.

Look through the eyepiece and focus for scale reading.

For retrofitting a mineral oil system with POE, the refractometer can accurately predict remaining mineral oil in the system down to one percent. Acceptable levels of remaining oil depend on compressor/system manufacturer requirements.

Refractive range 1.435 to 1.520 at room temperature.

UPC#	Description
69000	Hand-held refractometer with case

WIRELESS AND ELECTRONIC INSTRUMENTS

> HEATING INSTRUMENTS

# **MAX-FLOW<sup>™</sup> COMBINATION OIL PUMP**

Pump oil into the compressor *on the down stroke* while the system is under pressure, making pumping easier with a positive stroke.

- Remove oil for recovery and conversion
- · Add oil to existing systems
- Pumps 2.6 oz. or 78 ml per stroke
- Pumps against 200 psi pressure
- Comfort-grip
   rubber handle
- Universal stopper automatically adjusts to all standard openings in 1, 2-1/2 and 5 gallon oil containers
- Suction transfer hose and fittings included. Connects to bottom of unit to pump oil from equipment quickly and efficiently
- Use with alkyl-benzene, ester-based, polyol ester, mineral and synthetic oils
- Made in the USA

UPC#	Description	
77940	Max-Flow combination oil pump with tubing	
77941	Automatic stopper for oil container openings for new 77940 pump	
77942	"O" ring kit for 77940	
77920	Adapter fitting straight – 1/8" NPT Male x 1/4" flare	
77921	Adapter fitting 90° angle – 1/8" NPT Male x 1/4" flare	
77922	24" suction hose – 1/4" fitting one end only	

11

I.D. 1/4

0.D. 3/8"

### Note: Not for use with ammonia laden oil

# MAX-FLOW<sup>™</sup> DELUXE OIL PUMP

Optional tubing:

77938, 77939

The Max-Flow deluxe oil pump is a high capacity unit for quick charging.

- · Remove oil for recovery and conversion
- Add oil to existing systems
- oxioting oyotoni
- Pumps 3.8 oz. (112.38 ml) per stroke
- Fits all size oil containers
- Foot stand base provides support and leverage while pumping against the high pressures of a running compressor
- Operating unit in reverse with adapter hose accessory removes oil from equipment quickly and efficiently
- Use with alkyl-benzene, ester-based, polyol ester, mineral and synthetic oils
- Will pump against 250 psi pressure
- Made in the USA

UPC#	Description		
77930	Max-Flow deluxe oil pump		
77925	Plastic seat		
77931	"O" ring kit for 77930		
77932	Piston rod assembly		
77935	Ball spring – 2 each		
77936	Replacement suction copper tube with 1/2" flare nut at one end		
77933	Replacement fittings - 3/8" NPT Male x 1/2" flare - 90°		
77937	Replacement fittings - 3/8" NPT Male x 3/8" flare - 90°		
77938 Optional 1/2" flexible suction hose, 24" long - fitting one			
77939	Optional 3/8" flexible drain hose, 24" long - fitting one end only		
59653	1/2" copper gasket soft (10 pak)		

# **REFILLABLE OIL INJECTORS**

Add liquid to systems and sample refrigerant quickly and easily.

- Body and cap are rugged aluminum with "O" ring seal
- Male fitting at one end with Schrader. A ball valve for control on other end with a short length of hose
- Valve depressor in Female end
- 600 psi maximum working pressure
- Made in the USA

## UPC# Description

	69560	1/2 oz. Oil injector 1/4" Male flare x 1/4" Female Q.C.		
	69561	2 oz. Oil injector 1/4" Male flare x 1/4" Female Q.C.		
	69562	4 oz. Oil injector 1/4" Male flare x 1/4" Female Q.C.		
69563 "O" ring 1/2 oz. injector (5 pak)				
	69564	"O" ring 2 and 4 oz. injector (5 pak)		
	69565	1/2 oz. R-134a auto injector with hose and service coupler		
69566 2 oz. R-134a auto inje		2 oz. R-134a auto injector with hose and service coupler		
695674 oz. R-134a auto injector with hose and service69722Replacement hose for 69560, 69561 and 69562		4 oz. R-134a auto injector with hose and service coupler		
		Replacement hose for 69560, 69561 and 69562		
	69724	Replacement hose for 69565, 69566 and 69567		



# **ERGONOMIC FINFIX<sup>™</sup> COMBS** For 14 different fin sizes

Color-coded nylon fin combs are designed to easily straighten and clean fins on standard and high efficiency condensers and evaporators. Shape conforms to the hand and thumb for a more comfortable grip.

Available individually bagged or as a set of six assorted. One set of six covers 12 different fin sizes. 61157 is for high efficiency units.



Fin straightener

8, 9, 10, 12, 14

and 15 fins per

inch. Compact

sizes are marked on the

head -

4" length.

Individual UPC#	Description	Fins per inch	Color	Bag of 25 UPC#
61151	FinFix 1	8 and 10	Orange	61161
61152	FinFix 2	9 and 15	Yellow	61162
61153	FinFix 3	11 and 13	Blue	61163
61154	FinFix 4	12 and 14	Green	61164
61155	FinFix 5	16 and 17	Lime	61165
61156	FinFix 6	18 and 20	Red	61166
61157	FinFix 7	21/22 and 23/24	Purple	61167
61158	Set of 6	8 to 20	Assorted	-

# MECHANIX<sup>™</sup> WORK GLOVES | 6-IN-1 FIN STRAIGHTENER

UPC#

61171

61172

61173

Gloves feature a padded, two-way stretch lined spandex top for fit and flexibility.



- · Smooth surface thumb and index finger improve grip
- Soft, flexible, durable and breathable synthetic leather palm
- Synthetic leather and lycra finger gussets
- Elastic cuff with adjustable hook and loop TPR closure

## UPC# Description

10057	Medium Mechanix <sup>™</sup> work gloves
10058	Large Mechanix <sup>™</sup> work gloves
10059	Extra large Mechanix <sup>™</sup> work gloves

# **SAFETY GOGGLES**



Helps protect your eyes against metal particles, sparks, refrigerant gases, etc. when working on HVAC/R systems.

Safety goggles are recommended any time you work on a system.

### UPC# Description 11002 Safety goggles 1

1003	Ventilated safety goggles



Description

Head only

Handle only

6-in-1 Fin straightener

**STAINLESS TELESCOPING** 

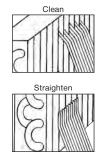
**INSPECTION MIRRORS** 

- · Check leaks in hard to see places
- Stainless steel mirror on ball joint rotates 360°
- Handle extends to 28"

UPC#	Description
78100	Round 3-3/4" diameter
78101	Rectangular 3-3/4" x 2"
78102	Rectangular 2" x 1-1/4"

# FIN STRAIGHTENERS





Fin straighteners straighten even severely damaged condenser and evaporator fins quickly and easily. Also clean away lint, rust, dirt and other debris.

Straightening wire tension is adjustable to accomodate various fin types. Wires are held by a sturdy metal body.

61170 includes a long comfort-grip handle, making straightener easier to use. Head is 20 percent wider than the 61150 to straighten more fins in one pass.

UPC#	Description
61150	Fin straightener
61170	Fin straightener with large handle

# **TELESCOPING GLASS MIRRORS**



UPC#	Description	Extension		
78094	2-1/4" round 9-1/4" to 14-1/4"			
78097	2-1/4" round 9-1/4" to 14- magnified (2X)			
With pocket clip and insulated head				
78098	1-1/4" round 7" to 19"			
78099	1-1/4" round 7" to 19" magnified (2X)			
78103	2" x 3-1/2" 11" to 15-1/2" rectangular			
78104	1" x 2" oval	7" to 19"		
Replacement mirrors only				
78105	2-1/4" round glass			
78106	2" x 3-1/2" rectangular glass			
78107	1" x 2" oval glass			

**VALVES AND PARTS** HOSE ADAPTERS,

CHARGING SYSTEMS

WIRELESS AND

ELECTRONIC

INSTRUMENTS

**INSTRUMENTS** HEATING

AND DETECTORS **.EAK MONITORS** 

# **PRODUCT INDEX**

JPC # Page	# UPC # Page	# UPC #	Page #	UPC # Page #	UPC #	Page #
10057-11003 92	19100-19104 34	4 22012-25399	22	40350 35	41332	47
12036-14072 20	6 19105-19106 33	3 25602	23	40812-40815 41	41337-41338	36
14536-14699 24	19109 34	4 25636-25799	22	40819 18, 41, 62	41353-41392	47
14811-14821 50	19110 17, 34, 50, 6	3 25802	23	40820-40821 41	41441-41442	36
15012-15496 24	19111-19120 34	4 25836-25975	24	40822 50	41622-41632	48
15636-16696 2	5 19121 34, 40, 6 <sup>-</sup>		23	40823-40833 41	41652	47-48
16801-16912 28			22	40922 43	41659	48
17803-17875 20			24	40944 47	41702-41715	47
18001 28, 3			23	41041-41044 44, 50	41781-42007	47
8072 28			25	41045-41047 44, 46	42008	47
8136-18299 24	,		23	41048 46, 50	42021-42034	48
	, - , - , - , - , - , - , - , -		23		42041-42044	40
8372 28				41061 50		
8412-18550 20			23	41063 44	42051	47, 49
8612-18912 28		-	26	41087 46	42052	49
8971 16, 32	2 19158 34	4 27836-28599	24	41090 50	42054	47, 49
8973-18974 32	2 19158 30	6 29001-29006	23	41091-41094 46, 50	42055	49
8975 16, 32, 60	5 19160 18, 33	3 29036-29048	22	41095 50	42201	48, 49
8978-18981 32, 6	5 19161-19169 34, 30	6 29060-29072	22, 23	41096 46, 50	42205	48
8981 16, 32	2 19171-19172 34	4 29096-29199	22	41099 50	42215-44319	47
8983-18984 32	2 19173 32, 34	4 29201-29206	23	41103 46, 50	46000-46174	45
8985 16, 32	2 19174-19220 34	4 29236-29399	22	41105 50	46176	45
8987-18989 32	2 19221 34, 40, 6	1 29403-29486	23	41106 46, 50	46180-46190	45
8990-18996 33	3 19222 34	4 29595	22	41113 44, 46	49001-49006	54
8997 32, 33, 60	6 19236-19296 25	5 29601-29606	23	41116 46, 46	49010 4	6, 54-56
9000 33	3 19301 3	5 29636-29799	22	41118 50	49013-49015	54
9003-19005 3	5 19302 21-26, 35	, 29836-29975	24	41119-41122 33, 50	49016	16, 54
9010 26, 3	39, 40, 60, 6	1 29980	23	41123-41124 36, 50	49027-49036	54
9011 16, 18, 23-25	19304 38	5 29983-29988	22	41130 46	49039-49040	55
32, 3	5 19305 32, 39, 40	, , ,,,,,,,,,,,,,,,,,,,,,,,,,,,,,,,,,,,	23	41131 44, 46, 48	49051-49064	54
9012 26, 3		20000	24	41132 36, 50	49067-49074	55
9015 16, 18, 25			18, 33	41133-41135 44, 46, 50	49087-49092	43, 55
32, 3		00001 00007	8	41138 36, 50		4, 46, 53
9020 21-26, 28, 32 35, 39, 40, 60, 6			48	41139 16, 44, 46	49103-49132	4, 40, 53
9021 3	19636-19999 28	40001 40000	40 56	41139 10, 44, 40		
9022 35, 90	20036-20199 24	40001 40000			49133-49134	49, 53
9026 3	20236-20399 2	10005	50	41141 46, 50	49137-49140	53
9030 16, 18	20436-20599 24		36, 46	41142 44, 46, 48, 50	49141-49142	49, 53
9034 3	20636-20750 23		44, 46	41143 46	49145-49182	53
	20812-20950 20		16	41145 8	49190-49192 4	, ,
9037 22, 34, 3	21012-21024 2	40279	44, 46	41147-41153 46	49199-49270	53
9038-19041 22, 34	21036 21, 23	40315-40317	35	41202-41299 47	49271-49272	48
9045 34	21048 2	40318	35, 50	41300-41305 36	49281	43
9047-19048 3	21060-21072 21, 23	40319-40320	50	41311-41315 47	49283	42
9082-19088 33	21096-21399 2	40325	35	41317-41318 36	49291	45
9095 23, 32	2 21403-21586 23	40326	35, 50	41319 47	49421-49424	68
9096 16, 32		40001 40040	50	41327-41328 36	49511-49521	54

**RECOVERY** MACHINES

VACUUM PUMP SYSTEMS

VACUUM AND HOSE ADAPTERS, CHARGING HOSES VALVES AND PARTS

CHARGING SYSTEMS

GAUGES

WIRELESS AND ELECTRONIC INSTRUMENTS

> HEATING INSTRUMENTS

LEAK MONITORS AND DETECTORS

# **PRODUCT INDEX**

UPC #	Page #	UPC #	Page #	UPC #	Page #	UPC #	Page #	UPC #	Page
49801-49847	43	60212	80, 81	67020-67032	40, 61	69590-69623	74	93099	14, 15
49849	26, 43	60213	80	68028-68099	76	69670	33	93115	12, 14, 15
49856-49864	43	60214	79, 80	68800-68835	59	69696-69699	75	93117	14, 15
49865-49866	43	60230-60232	80, 81	68848-68849	8	69700-69705	73	93211	16
19867-49889	43	60233	80	68915-68916	65	69708-69713	74	93262	12
19900-49964	42	60240-60260	81	68940-68979	64	69721	73	93351-93359	15
49965	42	60268-60269	79	69000	90	69722	73, 91	93365	12, 14, 15
19967-49971	42, 49	60270-60272	80	69008	67	69723	73	93366-93367	14
49972	42	60273-60274	79	69010-69015	66	69724	73, 91	93368	12, 14
49973-49997	42	60275-60277	80	69044-69045	18, 56	69727-69732	73	93370	14, 15
59511	66	60278	79	69058-69080	17, 63	69733-69735	75	93377	14
59651-59652	35	60290	80	69081	17, 41, 63	69782-69794	72	93386-93387	15
59653	35, 91	60292	80, 81		18, 62	69803	74	93390-93391	12, 14
59654	35	60293	80		18, 41, 62	74761-77511	88	93392-93393	
59655	26, 35	60295	79		18, 62	77920	91	93394	12, 14, 39
60003-60008	85	60325-60390	83	69089	59, 62, 66	77921	16, 91	93394	60
60072-60100	88	60405-60429	82		18, 62	77922-77942	91	93395	14
50101 81, 8			80, 81	69092-69093		77950	73	93398	14, 15
	86, 88	60432	80	69095	17, 63	78011	67	93399	12, 14
60102	88	60433-60434	80, 81	69101	18, 62	78012	28, 67	93401	12, 1-
60103	86, 88		80	69103-69106		78020-78032	67	93505-93507	
60106-60120	88		81	69107	64, 66	78041-78044	28	93508	14, 10
60121		60451		69110	64	78052	66	93513	
60122-60130	88	60452	80	69214	41	78055	68	93531	12, 14, 10
60122-00130 60131-60132	87	60453-60459	81	69215		78056-78057			
		60460-60470	82		65	78059-78060	56, 68 68	93541-93591	
30135 30136 60130	35			69217-69218				93633-93661	
60136-60139			80	69220-69222		78061	56, 68	93825-93840	
60140-60141		60475-60476	82	69228	64		68	93842-93843	<i>.</i>
60142	86, 88	60477-60479	80	69239	65	78066	56, 68	93844	32
60143-60144	88	60493-60499	82	69250-69265		78070-78075	66	93846	16, 32
60146	87, 88	60590-60592	90	69336-69338		78076-78091	68	93847	16
60147-60149	88	60593-60596	89	69341-69343		78094	92	93848	32
60152-60155	87	60609-60638	85	69347	75	78095-78096	68	93850-93886	
60160	86, 88		87	69354-69361		78097-78107	92	95002-95343	
60161	83, 86	60650-60652	84	69371-69373		78112	28	95431-95432	
60163-60164	86	60661-60666	90	69375	71		29	95449-95538	
60165-60166	86-88	60667	35, 90	69379	75	80200-80240	15	95560	5
60172	87, 88	60668	90	69383-69386	71	81636-86836	30	95700	7
60173	87	60669-60864	89	69387	71, 75	93011-93012	14	95730-95738	5
60174	87, 88	60990-60992	84	69388	71	93031	12, 14	95760-95765	6,7
60178	35	61150-61173	92	69522-69532	67	93034-93047 1	2, 14, 15		
60179	88	67001-67003	39, 60	69555-69559	73	93050	12, 14		
60190-60195	87	67012 39, 4	0, 60, 61	69560-69564	73, 91	93058	18		
60210	80	67013-67014	39, 60	69565-69567	91	93091-93096	15		

# MANUFACTURERS REPRESENTATIVES USA

## **Kivlan Group**

100 Sterling Parkway, Ste. 111 Mechanicsburg, PA 17050 Phone: 717-249-6019 Fax: 717-960-1528 E-mail: info@kivlangroup.com www.kivlangroup.com

# Monti and Associates, Inc.

P.O. Box 866 Arlington Heights, IL 60006 Phone: 847-956-8200 Fax: 847-956-8237 E-mail: ma-line@ma-line.com www.ma-line.com

# M. Brady and Associates

15259 S.E. 82nd Drive, Ste. 201 Clackamas, OR 97015 Phone: 503-656-4560 Fax: 503-656-4570 E-mail: sarah@mbrady.com www.mbrady.com

# **Morley Associates Inc**

146 Cedar Street Branford, CT 06405 Phone: 203-488-8944 Fax: 203-488-9790 E-mail: info@morleyassociates.com www.morleyassociates.com

# **Contact the Factory**

# E.V. Dunbar Company

125 Townpark Drive, Ste. 150 Kennesaw, GA 30144 Phone: 770-218-1750 Fax: 770-218-1756 E-mail: info@evdunbarco.com www.evdunbarco.com

# The Pollex Group

PO box 66 Little Elm, TX 75068 Phone: 877-314-2938 Fax: 800-231-4617 E-mail: info@thepollexgroup.com www.thepollexgroup.com

# DENCO Manufacturer's Representatives

1015 W. Foothill Blvd. Azusa, CA 91702 Phone: 626-815-9444 Fax: 626-815-9894 E-mail: dave@dencorep.net www.dencorep.net

# Danko Sales Company, LLC

625 W. Deer Valley Rd. #103-421 Phoenix, AZ 85027 Phone: 602-298-9360 Fax: 602-298-9365 E-mail: john@dankomsc.com www.dankomsc.com

# **CANADA**

# B.J. Williams & Associates,Inc.

745 Development Drive, Unit 3 Kingston, ON K7M 4W6 CANADA Phone: 613-389-2879 Fax: 613-389-4967 E-mail: shane@actoolsource.com www.actoolsource.com

# MEXICO, CENTRAL AND SOUTH AMERICA

# International Sales & Marketing Group, Inc.

200 S. Birch Rd., Ste. 106 Ft. Lauderdale, FL 33316 Phone: 001-954-515-9445 Fax: 001-954-788-2449 E-mail: intlsalesgroup@aol.com

# EUROPE

# **Fairfield Technologies**

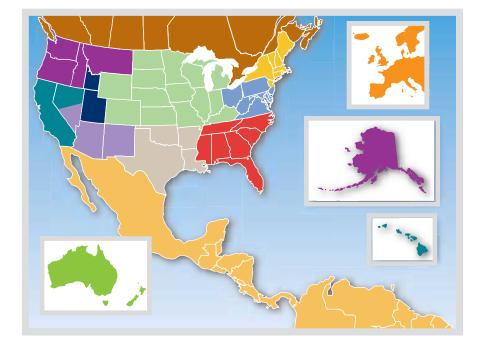
Fairfield House St. Martins Guildtown Perthshire PH2 6AE UNITED KINGDOM Phone: 00-44-(0) 1738-550-005 Fax: 00-44-(0) 1738-550-015 E-mail: info@fairfieldtechnologies.co.uk

# AUSTRALIA

# Sky Refrigeration Pty Ltd

54 Industrial Park Drive Lillydale VIC 3140 AUSTRALIA Phone: 03 97352313 E-mail: pete@skyrefrig.com CHARGING

**LEAK MONITORS** AND DETECTORS



VACUUM PUMP

**SYSTEMS** 

**CHARGING HOSES** 

HOSE ADAPTERS, VALVES AND PARTS

**VACUUM AND** 



# FOR NEARLY 70 YEARS, WE'VE MADE HVAC TOOLS WITH INTEGRITY. AND YOU CAN BET WE WILL FOR THE NEXT 70 YEARS AS WELL.





To discover more about YELLOW JACKET log on to YellowJacket.com. From training videos, to warranty information, to the latest news and events, you'll find everything you need to know about our industry leading HVAC tools.

# LEARN MORE AT VELLOUJACKET.COM EDITION 66





# **YELLOW JACKET CORPORATE OFFICE**

ADDRESS.			PHONE:	FAX.
10950 Hampshire Avenue South			800.769.8370	800.322.8684
Bloomington, MN 55438 U.S.A.			952.943.1333	952.943.1605
EDITION 66	YELLOWJACKET.COM	©20	16 Ritchie Engineering Compa	any, Inc. P/N 10003 10/16

