

P70, P72, and P170 Series

Controls for High Pressure Applications

Description

The P70, P72, and P170 controls for high pressure applications are designed primarily for high pressure cut-out control, headpressure control, and condenser fan cycling control on commercial refrigeration and air conditioning applications.

Controls are available in several pressure ranges and are compatible with most common refrigerants. They may also be used on other non-corrosive fluid applications. Ammonia compatible models are also available.

Several different electrical ratings and switch configurations are available. The P72 models provide direct control of 208-240 volt singlephase motors up to 3 horsepower, and 208-220 volt 3-phase motors up to 5 horsepower.

Features

- all-steel case and cover provides long lasting, rugged protection for internal components
- "Sight-Set" calibrated pressure adjustment displays a visible pressure scale, fully adjustable through the range without removing the cover (on NEMA 1 enclosure

- manual reset lockout option provides "tripfree" lockout that cannot be overridden or reset until pressure returns to specified
- variety of available pressure connection styles allows greater flexibility when mounting control and adapting pressure connections to field application requirements

Applications

- P70C, P70D P170C and P170D models with Single-Pole Single-Throw (SPST) Open-high switch action are the most popular models, and are typically used for high-pressure cutout. The C models are automatic reset. The D models have a manual reset lockout mechanism. Some P70C, P70D P170C and P170D models are UL Listed as refrigeration pressure limiting controls.
- P70A and P170A models are available with SPST Open-low switch action, and typically are used for condenser fan cycling control.
- P70 and P170 models with Single-Pole Double-Throw (SPDT), or 4-wire, 2-circuit switch action allow users to install alarm devices or other control circuits.



P70CA-3 High Pressure Cutout Control

P72 models have a Double-Pole Single-Throw (DPST) switch with load-carrying contacts that can provide direct control of 208-240 V single-phase motors up to 3 horsepower, and 208-220 V 3-phase motors up to 5 horsepower. Refer to DPST Electrical Ratings (P72A, B, C, and D Models) on page 3.

NEMA 1 enclosures are standard on most

Selection Chart for Standard P70, P72, and P170 Controls for High Pressure Applications (Part 1 of 2)

	Switch Action	Range psig (kPa)	Differential psi (kPa)	Pressure Connection	Max. Working Pressure
Condenser Fa	n Cycling Contro	ls (for Non-Corrosiv	e Refrigerants)		•
P70AA-118C	SPST Open-low	100 to 400	Minimum 35 (241) Maximum 200 (1379)	36 in. Capillary	475 psig
P72AA-27C	DPST Open-low	(690 to 2758)		with 1/4 in. Flare Nut	(3275 kPa)
	SPST Open-low			1/4 in. Male Flare Connector	<u>[</u>
All Range Co	ntrols (for Non-Co	rrosive Refrigerants	3)		
P70CA-2C ¹	SPST Open-high	50 to 500	Minimum 60 (414); Maximum 150 (1034)	1/4 in. Male Flare Connector	525 psig
P70CA-3C ¹		(345 to 3448)		36 in. Capillary	(3620 kPa)
P70DA-1C ¹			Manual Reset Lockout	with 1/4 in. Flare Nut	
P70KA-1C	4-wire, 2-circuit Line-M1 Close-high Line-M2 Open-high				
P72CA-2C ¹	DPST Open-high		Minimum 60 (414); Maximum 150 (1034)	1	
P72DA-1C ¹			Manual Reset Lockout		
P170CA-3C ¹	SPST Open-high		Minimum 60 (414); Maximum 150 (1034)	1/4 in. Male Flare Connector	1
P170DA-1C			Manual Reset Lockout	1	
P170KA-1C	4-wire, 2-circuit Line-M1 Close-high Line-M2 Open-high				
Models for Hi	gh Pressure Non-	Corrosive Refrigera	nts ²		
P70AA-2C	SPST Open Low	0 to 150 (0 to 1034)	Minimum 10 (69); Maximum 70 (483)	36 in. Cap. with 1/4 in. Flare Nut	325 psig (2241 kPa)
P170AA-2C				1/4 in. Male Flare Connector	
P70AA-400C		100 to 470	Minimum 35 (241); Maximum 200 (1379)	36 in. Cap. with 1/4 in. Flare Nut	690 psig (4757 kPa)
P170AA-400C		(689 to 3241)		1/4 in. Male Flare Connector	
P70CA-400C ¹	SPST Open High	200 to 610		36 in. Cap. with 1/4 in. Flare Nut	
P170CA-400C ¹		(1379 to 4206)		1/4 in. Male Flare Connector	
P70DA-400C ¹			Manual Reset Lockout	36 in. Cap. with 1/4 in. Flare Nut	
P170DA-400C ¹				1/4 in. Male Flare Connector	

The performance specifications are nominal and conform to acceptable industry standards. For applications at conditions beyond these specifications, consult the local Johnson Controls office. Johnson Controls, Inc. shall not be liable for damages resulting from misapplication or misuse of its products. © 2009 Johnson Controls, Inc. www.johnsoncontrols.com



Controls for High Pressure Applications (Continued)

Selection Chart for Standard P70, P72, and P170 Controls for High Pressure Applications (Part 2 of 2)

Code Number	Switch Action	. 5	Differential psi (kPa)	Pressure Connection	Max. Working Pressure
Ammonia Co	mpatible Models				
P70AA-119C	SPST Open Low	50 to 300 (345 to 2068)	Minimum 20 (138); Maximum 120 (827)		400 psig (2758 kPa)
P70CA-5C ¹	SPST Open-High		Minimum 60 (414); Maximum 150 (1034)		
P70DA-2C 1	- Of Open-riigh	50 to 500		1/4 in. SS Female NPT	525 psig
P70KA-7C	4-wire, 2-circuit Line-M1 Close-high Line-M2 Open-high	(345 to 3448)	Manual Reset Lockout		(3620 kPa)

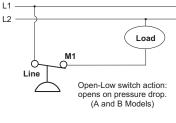
^{1.} UL Listed as refrigeration pressure limiting controls

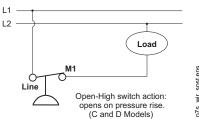
To order models not listed in the selection chart, please contact Johnson 2. Compatible with R410A refrigerant. Controls/Penn Refrigeration Application Engineering at 1-800-275-5676.

Technical Specifications

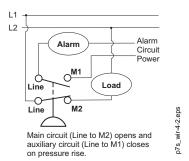
Single Pressure Controls Switch Action, Low Event, High Event, and Models

Switch and Action	Low Event	High Event	Models
Single-Pole Single-Throw (SPST) Open-low	Cut Out (Opens Line to M1)	Cut In (Closes Line to M1)	P70A, P70B, P170A
Single-Pole Single-Throw (SPST) Open-high	Cut In (Closes Line to M1)	Cut Out (Opens Line to M1)	P70C, P70D, P170C, P170D
Single-Pole Double-Throw (SPDT)	Opens 1 to 2 and closes 1 to 3	Closes 1 to 2 and Opens 1 to 3	P70E, P70F
4-wire, 2-circuits, 1 N.O., 1 N.C. Open-low	Cut Out (Opens M2 to Line and Closes M1 to Line)	Cut In (Closes M2 to Line and Opens M1 to Line)	P70G, P70H
4-wire, 2-circuits, 1 N.O., 1 N.C. Open-high	Cut In (Closes M2 to Line and Opens M1 to Line)	Cut Out (Opens M2 to Line and Closes M1 to Line)	P70J, P70K, P170K
Double-Pole Single-Throw (DPST) Open-low	Cut Out (Opens M1 to Line and M2 to Line)	Cut In (Closes M1 to Line and M2 to Line)	P72A, P72B
Double-Pole Single-Throw (DPST) Open-high	Cut In (Closes M1 to Line and M2 to Line)	Cut Out (Opens M1 to Line and M2 to Line)	P72C, P72D

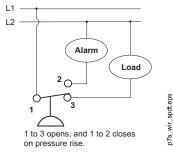




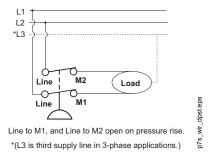
Typical Wiring for SPST (P70A, B, C, D, and P170A, C, D, Models)



Typical Wiring for 4-wire 2-circuit Switch used for a High Pressure Cutout Application with an Alarm Circuit (P70J, K, and P170K Models)



Typical Wiring for SPDT Switch (P70E, F Models)

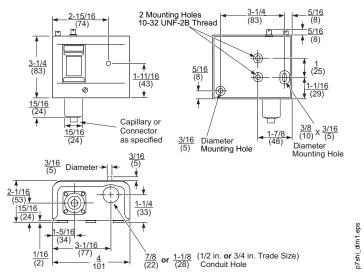


Typical Wiring for DPST Switch (P72C, and D Models)

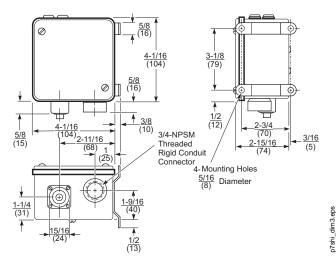


Controls for High Pressure Applications (Continued)

Technical Specifications (Continued)



Dimensions for High Pressure Controls with NEMA 1 Enclosure, in. (mm) *



Dimensions for High Pressure Controls with NEMA 3R Enclosure, in. (mm) *

* These dimensions are nominal and are subject to accepted manufacturing tolerances and application variables.

SPST Electrical Ratings

(P70A, B, C, and D, and P170A, C, and D Models)

, , , , , , , , , ,	Single-Phase Ratings					
				Hermetic Compressor		
	120 VAC	208 VAC	240 VAC	208/240 VAC		
Motor Horsepower	2	3	3			
Motor Full-Load A	24	18.7	17	24		
Motor Locked-Rotor A	144	112.2	102	144		
Non-Inductive A	22	22	22			
Pilot Duty - 125 VA at 120 to 600 VAC; 57.5 VA at 120 to 300 VDC						

SPDT Electrical Ratings 1hp Switch (P70E Models)

_	Standard Single-Phase Ratings				
	120 VAC	208 VAC	240 VAC	277 VAC ¹	
Motor Full Load A	16.0	9.2	8.0	7.0	
Motor Locked Rotor A	96.0	55.2	48.0	42.0	
Non-Inductive A	16.0	9.2	8.0	-	
Pilot Duty			125 VA at 24 to 600 VAC		

^{1.} Rating for P70EC models only

SPDT Electrical Ratings1/4 hp Switch (P70F Models)

	Standard Single-Phase Ratings				
	120 VAC	208 VAC	240 VAC		
Motor Full Load A	6.0	3.3	3.0		
Motor Locked Rotor A	36.0	19.8	18.0		
Non-Inductive A	6.0	6.0	6.0		
Pilot Duty	125 VA at 24 to 240 VAC				

4-wire, 2-circuit Electrical Ratings (P70G, H, J, and K, and P170K Models)

	Standard Single-Phase Ratings								
					Line- (Auxi	-M1 iliary Contacts)			
	120 VAC		240 VAC	277 VAC	120 VAC	208 VAC	240 VAC	277 VAC	
Motor Full Load A	16.0	9.2	8.0		6.0	3.3	3.0		
Motor Locked Rotor A	96.0	55.2	48.0		36.0	19.8	18.0		
Non-Inductive A	16.0	9.2	8.0	7.2	6.0	6.0	6.0	6.0	
Pilot Duty for both sets of contacts	125 VA at 24 to 600 VAC; 57.5 VA at 120 to 300 VD) VDC				

DPST Electrical Ratings (P72A, B, C, and D Models)

DPST Electrical Ratings (P7ZA, B, C, and D Models)									
	Standard Rati	ngs	Hermetic Compr	Hermetic Compressor Ratings					
	120 VAC, 1Ø	208 VAC, 1Ø	240 VAC, 1Ø	208 VAC, 3Ø	220 VAC, 3Ø	208 VAC, 1Ø	240 VAC, 1Ø		
Motor Horsepower	2	3	3	5	5				
Motor Full-Load A	24	18.7	17	15.9	15	24	24		
Motor Locked-Rotor A	144	112.2	102	95.4	90	144	144		
AC Non-Inductive A	24	24	24	24	24				
DC Non-Inductive A	3	0.5	0.5	0.5	0.5				
Pilot Duty	125 VA at 120 to	125 VA at 120 to 600 VAC; 57.5 VA at 120 to 300 VDC							