B240 Technical Data Sheet

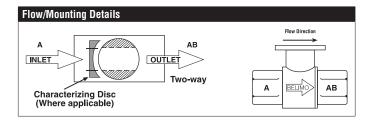
Stainless Steel Ball and Stem







Technical Data			
Fluid	chilled, hot water, up to 60% glycol		
Flow characteristic	equal percentage		
Controllable flow range	75°		
Valve Size [mm]	1.5" [40]		
Pipe connection	NPT female ends		
Housing	Nickel-plated brass body		
Ball	stainless steel		
Stem	stainless steel		
Stem seal	EPDM (lubricated)		
Seat	PTFE		
0-ring	EPDM (lubricated)		
Characterised disc	No Disc (full flow)		
Body Pressure Rating	400 psi		
Close-off pressure ∆ps	200 psi		
Cv	37		
Weight	1.98 lb [0.90 kg]		
Fluid Temp Range (water)	0250°F [-18120°C]		
Leakage rate	0% for A – AB		
Maintenance	maintenance-free		

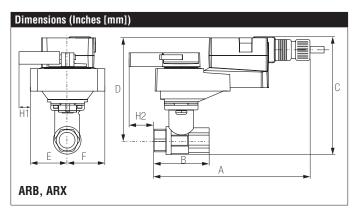


Application

This valve is typically used in air handling units on heating or cooling coils, and fan coil unit heating or cooling coils. Some other common applications include Unit Ventilators, VAV box re-heat coils and bypass loops. This valve is suitable for use in a hydronic system with variable flow.

Suitable Actuators

	Non-Spring	Spring	
B240	ARB(X), NRQB(X)	AFRB(X)	



А	В	С	D	E	F	H1	H2
11.0"	3.9"	6.4"	5.3"	1.7"	[44]	1.2"	0.6" [15]
[280]	[100]	[163]	[134]			[30]	

Safety Notes

WARNING: For Belimo products sold in California: these products do or may contain chemicals which are known to the State of California to cause cancer and or birth defects or other reproductive harms. For more information see www.p65warnings.ca.gov.



Stainless Steel Ball and Stem



[280]

[280]

[100]

[100]

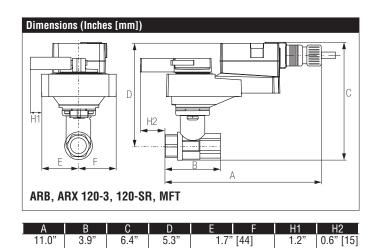
[163]

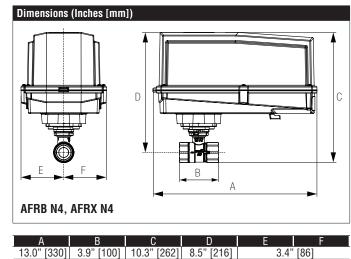
[134]

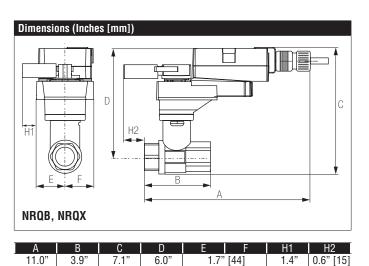
[30]

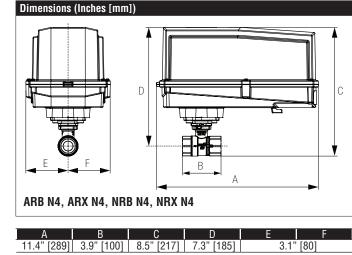
[34]

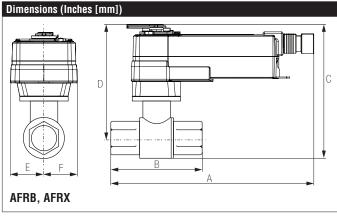
2.0" [51]











[152]

[181]

10.8" [275] | 3.9" [100] | 9.0" [229] | 7.8" [198] |

ARB24-SR Technical Data Sheet

Modulating, Non-Spring Return, 24 V, for DC 2...10 V or 4...20 mA











Technical Data				
Power Supply	24 VAC, ±20%, 50/60 Hz, 24 VDC, ±10%			
Power consumption in operation	2.5 W			
Power consumption in rest	0.4 W			
position				
Transformer sizing	5 VA (class 2 power source)			
Electrical Connection	18 GA plenum cable, 3 ft [1 m], with 1/2" conduit connector			
Overload Protection	electronic thoughout 090° rotation			
Operating Range	DC 210 V, 420 mA w/ ZG-R01 (500 Ω, 1/4 W resistor)			
Input Impedance	100 k Ω for DC 210 V (0.1 mA), 500 Ω for 420 mA			
Position Feedback	DC 210 V			
Angle of rotation	90°			
Direction of rotation motor	reversible with built-in switch			
Position indication	Mechanically, pluggable			
Manual override	external push button			
Running Time (Motor)	90 s			
Ambient humidity	max. 95% r.H., non-condensing			
Ambient temperature	-22122°F [-3050°C]			
Storage temperature	-40176°F [-4080°C]			
Degree of Protection	IP54, NEMA 2			
Agency Listing	cULus acc. to UL60730-1A/-2-14, CAN/CSA E60730-1:02, CE acc. to 2004/108/EC			
Noise level, motor	45 dB(A)			
Maintenance	maintenance-free			
Quality Standard	ISO 9001			
Weight	2.2 lb [1.0 kg]			

†Rated Impulse Voltage 800 V, Type action 1, Control Pollution Degree 3.

Safety Notes

WARNING: For Belimo products sold in California: these products do or may contain chemicals which are known to the State of California to cause cancer and or birth defects or other reproductive harms. For more information see www.p65warnings.ca.gov.



ARB24-SR Technical Data Sheet

Modulating, Non-Spring Return, 24 V, for DC 2...10 V or 4...20 mA

Wiring Diagrams



X INSTALLATION NOTES



Provide overload protection and disconnect as required.



Actuators may be connected in parallel. Power consumption and input impedance must be observed.



Only connect common to negative (-) leg of control circuits.



A 500 Ω resistor (ZG-R01) converts the 4 to 20 mA control signal to 2 to 10 VDC.



Actuators with plenum cable do not have numbers; use color codes instead. Meets cULus requirements without the need of an electrical ground



connection.

WARNING! LIVE ELECTRICAL COMPONENTS!

During installation, testing, servicing and troubleshooting of this product, it may be necessary to work with live electrical components. Have a qualified licensed electrician or other individual who has been properly trained in handling live electrical components perform these tasks. Failure to follow all electrical safety precautions when exposed to live electrical components could result in death or serious injury.

