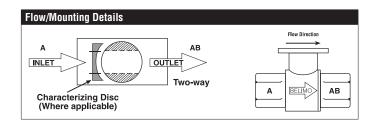
B215 Technical Data Sheet Stainless Steel Ball and Stem







Technical Data	
Fluid	chilled, hot water, up to 60% glycol
Flow characteristic	equal percentage
Controllable flow range	75°
Valve Size [mm]	0.5" [15]
Pipe connection	NPT female ends
Housing	Nickel-plated brass body
Ball	stainless steel
Stem	stainless steel
Stem seal	EPDM (lubricated)
Seat	PTFE
O-ring	EPDM (lubricated)
Characterized disc	TEFZEL®
Body Pressure Rating	600 psi
Close-off pressure Δps	200 psi
Cv	10
Weight	0.66 lb [0.30 kg]
Fluid Temp Range (water)	0250°F [-18120°C]
Leakage rate	0% for A – AB
Servicing	maintenance-free

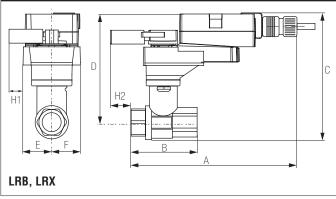


Application

This valve is typically used in air handling units on heating or cooling coils, and fan coil unit heating or cooling coils. Some other common applications include Unit Ventilators, VAV box re-heat coils and bypass loops. This valve is suitable for use in a hydronic system with variable flow.

Suitable Actuators						
	Non-Spring	Spring				
B215	TR, LRB(X), NR	TFRB(X), LF				





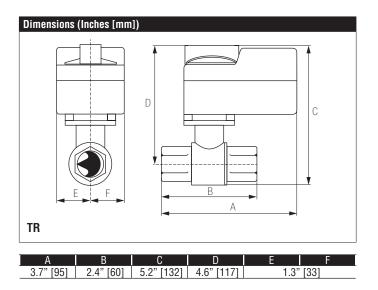
	А	В	С	D	E	F	H1	H2
	9.4"	2.4"	5.6"	5.0"	1.3"	[33]	1.2"	1.1" [28]
_	[239]	[60]	[141]	[127]			[30]	

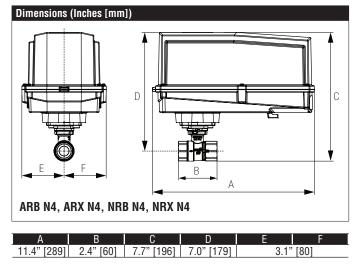
Safety Notes

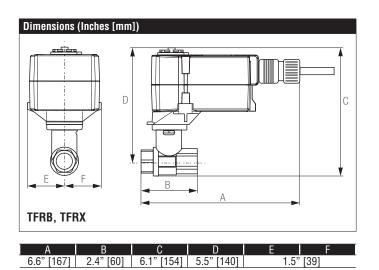
WARNING: This product can expose you to lead which is known to the State of California to cause cancer and reproductive harm. For more information go to www.p65warnings.ca.gov

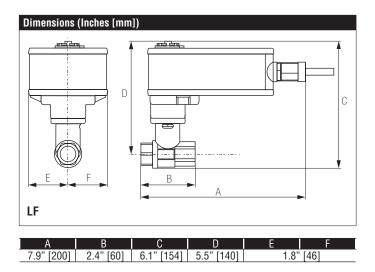


B215 Technical Data Sheet Stainless Steel Ball and Stem















Technical Data					
Power Supply	100240 VAC, ±20%, 50/60 Hz				
Power consumption in operation	2 W				
Power consumption in rest	0.5 W				
position					
Transformer sizing	4 VA (class 2 power source)				
Electrical Connection	18 GA appliance cable, 3 ft [1 m], with 1/2"				
	conduit connector				
Overload Protection	electronic throughout 095° rotation				
Input Impedance	600 Ω				
Angle of rotation	90°				
Direction of rotation motor	reversible with built-in switch				
Position indication	Mechanically, pluggable				
Manual override	external push button				
Running Time (Motor)	90 s				
Ambient humidity	max. 95% r.H., non-condensing				
Ambient temperature	-22122°F [-3050°C]				
Storage temperature	-40176°F [-4080°C]				
Degree of Protection	IP54, NEMA 2, UL Enclosure Type 2				
Agency Listing	cULus acc. to UL60730-1A/-2-14, CAN/CSA				
	E60730-1:02, CE acc. to 2004/108/EC and				
	2006/95/EC				
Noise level, motor	35 dB(A)				
Servicing	maintenance-free				
Quality Standard	ISO 9001				
Weight	1.1 lb [0.50 kg]				

Safety Notes

WARNING: This product can expose you to lead which is known to the State of California to cause cancer and reproductive harm. For more information go to www.p65warnings.ca.gov

†Rated Impulse Voltage 4kV, Type of action 1, Control Pollution Degree 3.



LRB120-3 Technical Data Sheet

On/Off, Floating Point, Non-Spring Return, AC 100...240 V

Wiring Diagrams

介

🔀 INSTALLATION NOTES

A Actuators with appliance cables are numbered.

Provide overload protection and disconnect as required.

Actuators may be connected in parallel. Power consumption and input impedance must be observed.

Meets cULus requirements without the need of an electrical ground connection.

WARNING! LIVE ELECTRICAL COMPONENTS!

During installation, testing, servicing and troubleshooting of this product, it may be necessary to work with live electrical components. Have a qualified licensed electrician or other individual who has been properly trained in handling live electrical components perform these tasks. Failure to follow all electrical safety precautions when exposed to live electrical components could result in death or serious injury.

