

SUBMITTAL AUUA4TLAV1



Compact Cassette (4000 BTU) Indoor Unit For Heat-recovery/Heat-pump Airstage VRF System

Job Name	
Location	
Engineer	
Submitted To	
Submitted By	
Reference	

Date
Approval
Construction
Unit No
Drawing No

FEATURES

- · Compatible with 2-wire remotes only
- Quiet 3 speed fan
- Built-in high-lift drain pump
- Built-in IR Receiver
- · Compatible with 2-wire remotes only
- Grille includes built-in modulating louvers
- · Grille must be ordered separately (UTG-CCGVG)
- · Auxiliary heat operation capability
- 10 year Extended Warranty on parts and compressor. See Warranty Statement.





CAPACITY	
Capacity - Cooling - Btu/h [kW]	4,000 [1.2]
Capacity - Heating - Btu/h [kW]	4.400 [1.3]

PIPING ACCESSORIESUTP-AX090ASeparation Tube - 2-Pipe - 90 MBH or LessUTP-AX180ASeparation Tube - 2-Pipe - 91 to 180 MBHUTP-AX567ASeparation Tube - 2-Pipe - 180 MBH or More

CONTROLLER	
UTY-RNRUZ2	Individual Touch Panel Controller (Wired Remote)
UTY-RSRY	Simple Remote (WITH Master Control) 2-Wire
UTY-RHRY	Simple Remote (WITHOUT Master Control) 2-Wire

UTY-DCGY Central Remote Controller (100 units)
UTY-DTGYZ1 Touch Panel Controller with Internet (400 units)

ACCESSORIES	
#N/A	#N/A
UTR-YDZB	Air Outlet Shutter Plate for Compact Cassette
UTZ-KXGC	Insulation Kit for High Humidity for Compact Cassette
UTY-XSZX	Remote Sensor for ducted units

WEIGHT AND DIMENSIONS	
Enclosure - Net Weight - lbs [kg]	32 [14.5]
Enclosure - Gross Weight - Ibs [kg]	40 [18]
Dimensions - Net (H x W x D) - in [mm]	9-5/8 × 22-7/16 × 22-7/16
	[245 × 570 × 570]
Dimensions - Gross (H x W x D) - in [mm]	10-7/16 × 28-3/4 × 24-5/8
	[265 × 730 × 625]
Grille Weight Net - lbs [kg]	6 [2.6]
Grille Weight Gross - lbs [kg]	10 [4.5]
Grille Dimensions Net (H x W x D) - in [mm]	1-15/16 × 24 7/16 × 24 7/16
	$[50 \times 620 \times 620]$
Grille Dimensions Gross (H x W x D) - in [mm]	5 × 30 × 30
	[127 × 762 × 762]

ELECTRICAL	
Power Source	208 / 230V, 1-Phase, 60Hz
Available Voltage Range - VAC	187 to 253
Input Power - W	23
Full Load Amps - FLA - A	0.23
Max Circuit Breaker - A	15
Minimum Circuit Ampacity - MCA - A	0.29

FAN	
Fan Type	Turbo
Airflow Rate - High - CFM [m³/h]	312 (530)
Airflow Rate - Medium - CFM [m³/h]	265 (450)
Airflow Rate - Low - CFM [m³/h]	206 (350)

AITHOW Rate - LOW - CFM [III-7h]	206 (350)
SOUND PRESSURE	

Sound Pressure Level - dB(A)	25/30/34

LonWorks (Fujitsu Pink Cable. See AE Bulletin 009)

PIPING	
Connection Pipe Diameter - Liquid (Flare) - in [mm]	ø 1/4 [6.35]
Connection Pipe Diameter - Gas (Flare) - in [mm]	ø 1/2 [12.70]

Connection Pipe Diameter - Liquid (Flare) - in [mm]	ø 1/4 [6.35]
Connection Pipe Diameter - Gas (Flare) - in [mm]	ø 1/2 [12.70]
Connection Pipe Diameter - Drain (ID; OD) - in [mm]	ø 3/4 [19]
Drain-Pump	Built-in
Drain-Pump Lift - in [mm]	27 9/16 [700]

E.T.L.	3170288

TEMPERATURE RANGES	
Operating Temp. Cooling (DB) - °F [°C]	64 to 88 [18 to 31]

Operating Temp. Heating (DB) - °F [°C]

Communication Cable

Note: Specifications are based on the following conditions: Cooling: Indoor temperature of 80°F (26.7°C) DB/67°F (19.4°C) WB, and outdoor temperature of 95°F (35°C) DB/75°F (23.9°C) WB. Heating: Indoor temperature of 70°F (21.1°C) DB/60°F (15.6°C) WB, and outdoor temperature of 47°F (8.3°C) DB/43°F (6.1°C) WB. Pipe length: 25ft. (7.5m), Height difference: 0ft. (0m) (Outdoor unit – indoor unit).



Fujitsu General America, Inc. 353 Route 46 West Fairfield, NJ 07004 Toll Free: (888) 888-3424 Fax: (973) 836-0453 www.airstagevrf.com

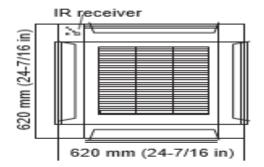
50 to 88 [10 to 31]



Compact Cassette (4000 BTU) Indoor Unit For Heat-recovery/Heat-pump Airstage VRF System

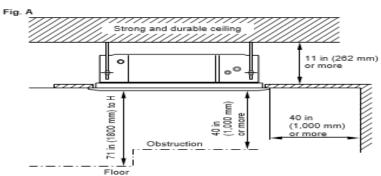
DIMENSIONS Unit: In. (mm)

Grid type



UTG-UF*E-W (IR receiver attached)

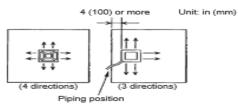
UTG-CCGVG (IR receiver attached)



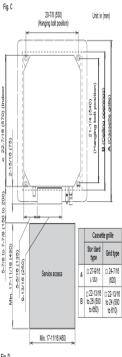
H: Maximum height from floor to ceiling


The discharge direction can be selected as shown below.

Fig. B



- Select the most appropriate airflow direction from 3 or 4 directions according to the shape of the room and the installation position.
- When changing the number of outlets, we recommend using the optional AIR OUTLET SHUTTER PLATE KIT to close the outlet.
- * For the specific closing pattern, please refer to the attached AIR OUTLET SHUT-TER PLATE KIT'S MANUAL. (Do so before installing the cassette grille as it will be installed on the body.)





Fujitsu General America, Inc. 353 Route 46 West Fairfield, NJ 07004 Toll Free: (888) 888-3424 Fax: (973) 836-0453

www.airstagevrf.com