



Job Name:	Date:
Location:	

R32

Indoor Unit: ASLH09KNAS

Outdoor Unit: AOLH09KNAS1





FEATURES

INDOOR UNIT:

- 115V System for applications with limited electrical service
- Compact wall-mounted indoor unit providing superior comfort and a premium aesthetic
- Indoor unit with ProCore[™] (High Corrosion Resistant Copper) coils for long-lasting protection against corrosion
- Whisper-quiet operation with sound levels as low as 20dB
- Multiple fan speed options; Auto, High, Med, Low, and Quiet.
- Special Operation modes available:
 - Economy Mode
 - Energy Saving Mode
 - Powerful Mode
 - Minimum Heat Mode (accessible via WLAN only)
 - Auto-restart function
 - Auto Changeover
- Enhanced controls platform for seamless, intuitive operation:
 - Wireless remote controller included with the indoor unit
 - Wi-Fi connectivity with Airstage Mobile App monitoring and control via compatible USB WLAN adapter
 - Extended connectivity with support for third-party interface options

OUTDOOR UNIT:

- Low GWP R-32 systems for reduced environmental impact
- INVERTER-driven compressor delivering high efficiency and comfort.
- Compact outdoor unit with extended line set lengths up to 66ft (20m)



7 Year Compressor, 5 Year Parts out-of-the-box Warrantv.



10 Year Compressor, 10 Year Parts Warranty when registered within 60 days of installation in a residence.



12 Year Compressor, 12 Year Parts Warranty when registered within 60 days of installation in a residence and installed by a Fujitsu Elite contractor.







Due to continuous product improvements, specifications are subject to change without notice. Please log in to the Fujitsu Portal for the most up-to-date documentation https://connect.fujitsugeneral.com Version: 20250106A





SPECIFICATIONS:

Indoor Unit						ASLH09KNAS
Outdoor Unit						AOLH09KNAS1
System Name						09KNAS1
		AHRI Number				215422283
SEER2					Btu/hW	17
EER2		Cooling		kW/kW	3.09	
				D4 /I=1A/	10.55	
HSPF2					Btu/hW	9
COR		Heating		kW/kW	3.56	
COP2		_		Btu/hW	12.16	
Outdoor Operation Range		Cooling		25 (26)	50 to 126 (10 to 52)	
			Heating		°F (°C)	5 to 75 (-15 to 24)
		_		Rated		9000
			Cooling	Min.—Max.		3,100—10,500
				Rated		9000
			47°FDB (Outdoor temp.)	Min.—Max.		3,100—12,400
Indoor Capacity				Rated	Btu/h	5200
		Heating	17°FDB (Outdoor temp.)*1	Max.		8550
				Rated		
			5°FDB (Outdoor temp.)*2	Max.		6800
			Liquid	ividX.		Ø1/4 (Ø6.35)
	Size		Gas		in (mm)	Ø 1/4 (Ø6.35) Ø3/8 (Ø9.52)
			Method			
0.116		D				FLARE
Outdoor Connection pipe			rge length			49 (15)
			length		ft (m)	10 (3)
			. length			66 (20)
		Max. heig	ht difference			49 (15)
Indoor Dimensions (H ×	W × D)		Net		in (mm)	9-13/16 × 30-5/16 × 8-9/16 (250 × 770 × 218)
mader Dimensions (17 ×	VV ^ D)		Gross		()	10-13/16 × 33-1/16 × 12-3/16 (274 × 840 × 310)
Indoor Weight		Net		lla (kg)	15 (7.0)	
mador weight		Gross			lb (kg)	20 (9.0)
Outdoor Dimensions (H	, W > D)		Net		in (mm)	21-5/16 × 26-1/8 × 11-7/16 (541 × 663 × 290)
Outdoor Dimensions (H	× w × D)		Gross			23-11/16 × 31-5/8 × 14-3/4 (602 × 804 × 375)
0.11			Net			51 (23)
Outdoor Weight			Gross		lb (kg)	57 (26)
				High		365 (620)
			6 11	Med		288 (490)
	Airflow rate	Cooling		Low		212 (360)
				Quiet	2	141 (240)
			High	CFM (m ³ /h)	365 (620)	
Indoor Fan				Med		300 (510)
			Heating	Low		241 (410)
				Quiet		153 (260)
		Type × Qty				CROSSFLOW FAN × 1
					W	CROSSFLOW FAIN × 1
		Motor output			vv	
	Airflow rate		Cooling		CFM (m ³ /h)	971 (1,650)
Outdoor Fan		Heating				853 (1,450)
		Type × Qty Motor output		10/	PROPELLER FAN × 1	
		Moto	routput		W	23
		Cooling		High		41
			Med		35	
		Cooling			Low	27
Indoor Sound Pressure	Level*4				Quiet	20
Indoor Sound Pressure Level ^{'4}		Heating Med Low		High	dB (A)	41
				Med		35
				Low		30
				Quiet		22
Outdoor Sound Pressure Level ⁻⁴		Cooling			45	
					, <u> </u>	46

Version: 20250106A -2 of 6





SPECIFICATIONS:

Outdoor Refrigerant		Туре			R32
		Charge		lb oz	1 lb 3 oz
				g	530
Additional Charge Calculation				oz/ft	0.22
				g/m	20
Outdoor Refrigerant Oil		Туре			RB74AF
		Amount		in³ (cm³)	14.6 (240)
	Indoor Mois	sture removal		pints/h (L/h)	1.9 (0.88)
		Material	Material		POLYPROPYLENE + HIGH-DENSITY POLYETHYLENE
Indoor Drain ho	ose	Tip Diameter		in (mm)	I.D.: Ø17/32 (Ø13.8)O.D.: Ø19/32 to 21/32 (Ø15 to 16.8
				°F (°C)	64 to 90 (18 to 32)
Indoor Operation range		Cooling		%RH	80 or less
		Heating		°F (°C)	60 to 86 (16 to 30)
	'	Power Supply			115 V∼ 60 Hz
Available Voltage Range					103.5—126.5
		Voltage		V	115
System power su	pply	Frequency		Hz	60
, , , , , , ,		Available voltage range		V	103.5—126.5
Indoor Current		Cooling	Butter	-	8.2
Indoor Current		Heating	Rated		7.5
			Cooling		
	Maximum Operating	Current	Heating	Α	14.7
Outdoor Starting Current				i –	8.2
MCA*5					18.3
Wiring spec.*6		MAX. CKT. BKR*7			20
	<u>'</u>	C. II.			0.85
		Cooling	Min.—Max.	kW	0.24—1.44
		470FDD (Q l	Rated		0.74
Lada a La La Barra		47°FDB (Outdoor temp.)	Min.—Max.		0.20—1.38
Indoor Input Power	Heating	17°FDB (Outdoor temp.)*1	Rated		0.58
			Max.		1.08
		5°FDB (Outdoor temp.)*2	Rated		0.04
			Max.		0.94
		Cooling	'	%	90
Indoor Power Factor		Heating			86

NOTES

- -Cooling: Indoor temperature of 80°F (26.67°CDB)/67°FWB (19.44°CWB), and outdoor temperature of 95°FDB (35°CDB)/75°FWB (23.9°CWB).
- 17°FDB (Outdoor temperature of 70°FDB (21.11°CDB)/60°FWB (15.56°CMB), and outdoor temperature of 47°FDB (8.33°CDB)/43°FWB (6.11°CMB).

 Heating: Indoor temperature of 70°FDB (21.11°CDB)/60°FWB (15.56°CMB), and outdoor temperature of 17°FDB (-8.33°CDB)/15°FWB (-9.44°CMB).
- 5°FDB (Outdoor temp.) -1. Installing (11" F). Indoor temperature of 70°FDB (21.11°CDB)/60°FWB (15.56°CMB), and outdoor temperature of 5°FDB (-15.0°CDB)/4°FWB (-15.56°CMB).
- $-\mbox{Test}$ conditions are based on AHR 210/240 2023.
- Indoor Sound Pressure Level, $_$ -Measured values in manufacturer's anechoic chamber.
- Outdoor Sound Pressure Level Because of the surrounding sound environment, the sound levels measured in actual installation conditions might be higher than the specified values here.
- ${\it Maximum Operating Our rent-Maximum current is maximum value when operated within the operation range.}$
 - -The total current of indoor unit and outdoor unit.
 - MCA -*5: Minimum Circuit Ampacity (Calculation based on UL60335-2-40)
 - -*6: Selected sample based on Japan Electrotechnical Standards and Codes Committee E0005.

 As the regulations of wire size and circuit breaker differ in each country or region, select appropriate devices complied to the regional standard.

MAX. CKT. BKR -*7: Maximum Circuit Breaker

System continues to operate below rated outdoor operation temperature range, subject to varying conditions. System has no low temperature cut out. Capacity is not tested outside of the rated temperature range.

Version: 20250106A -3 of 6-





ACCESSORIES:

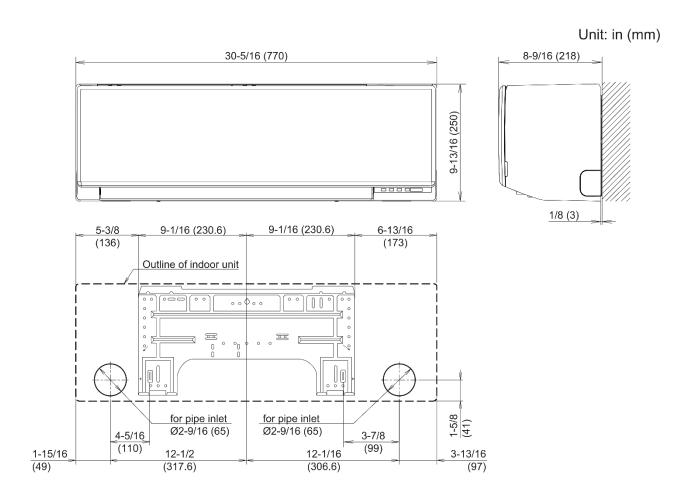
Model Number	Description
UTY-TFSXH4	Wi-Fi Adapter (WiFi Interface Module USB Type)
FJ-IR-WIFI-1NA	Intesis IR Wireless AC Cloud Control Interface (Intesis Home app)
BM101WA	Cielo - Breez Max IR Controller w/ WiFi (Black)
BM102WA	Cielo - Breez Max IR Controller w/ WiFi (White)

Version: 20250106A -4 of 6





INDOOR UNIT DIMENSIONS:



Version: 20250106A -5 of 6-

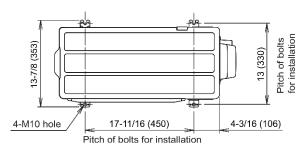




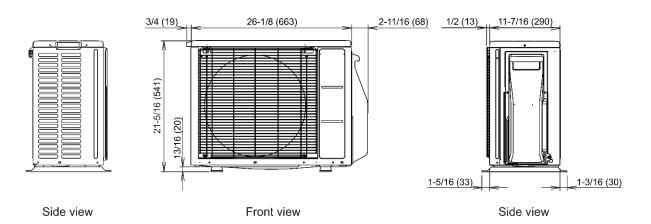
OUTDOOR UNIT DIMENSIONS:

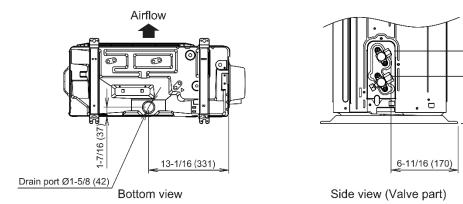
Unit: in (mm)

4-1/4 (184)



Top view





The Fujitsu logo is a worldwide trademark of Fujitsu General Limited. The Airstage logo and name is a worldwide trademark of Fujitsu General Limited and is a registered trademark in Japan, the USA and other countries or areas. Copyright 2024 Fujitsu General America, Inc. Fujitsu's products are subject to continuous improvements. Fujitsu reserves the right to modify product design, specifications and information in this brochure without notice and without incurring any obligations.

Version: 20250106A -6 of 6-